

# AMANDA MOURA PINHEIRO

# **DAYLIGHT REQUIREMENTS:**

an international overview and assessment of the feasibility of global harmonization

Brasília – DF – Brasil October/2024

# UNIVERSITY OF BRASILIA – UnB POSTGRADUATE PROGRAM OF THE FACULTY OF ARCHITECTURE AND URBANISM – PPG FAU UnB

# AMANDA MOURA PINHEIRO

# **DAYLIGHT REQUIREMENTS:**

# an international overview and assessment of the feasibility of global harmonization

Work presented to the University of Brasília (UnB) Examining Board as a requirement to obtain the title of Master in Architecture and Urbanism.

Advisor: **Prof. Dra. Cláudia Naves David Amorim** 

Approved: Brasília/DF/Brasil, 21/10/2024.

**Examining Board:** 

**Prof. Dra. Cláudia Naves David Amorim** Board President | University of Brasília – UnB

**Prof. PhD. Natalia Sokół** External Board Member | Gdansk University of Technology

**Prof. Dra. Juliana Andrade Borges de Sousa** Internal Board Member | University of Brasília – UnB

# Acknowledgements

Firstly, I thank God, Lord Jesus, Saint Mary of Nazareth and all the Good Spirits, for they have always guided and protected me along my way.

I also thank my parents, Elisa and Nilo, for being home wherever we are together, and even when we are apart. Thank you for all your unconditional love and support, for the celebrations at every new achievement, for encouraging me to always go further and for tugging me with wings that become stronger each and every day. Also, to my grandma Ivone and my grandpa Cornelio, for their love and dedication to me all my life.

To my little sister Marcela that, besides always being by my side, also gifted me with the privilege of being godmother to our beautiful Anna Laura. You also push me further to want even more.

To my advisor Cláudia, who guided me with excellence along the course and opened doors that even in my biggest dreams I couldn't imagine would be opened so soon. Thank you for holding me up when I almost gave up on this dream. Cláudia, you may have no idea, but that was enormous to me. Thank you!

To the Polish team: Natalia, Justyna, Saira, it was a gift to get to know you and to count on your valuable contributions to my professional and personal journey. Thank you for making sure that I felt so welcome in Gdansk.

To my friends from Belém: César, Francisco, André, Gabriela, Marco Antônio, Suzane, Gisele, Caroline, Flora, Marcela, William, Thamyres, Yasmin, Jade, Rafaela, Jéssica, Amanda, Ludmila, Vanessa, Kelly, that kept cheering for me from a distance with all your love... you are the best-chosen family I could ever have.

To my friends from work: José Akel, Jaqueline, Leo, Tatiana, Terena, Ana Cristina, Marilena, Simon, Alessandro, Carolina, thank you for making a place where I feel welcome and happy to be part of. Thank you for all the support along the way.

To my friends from Brasília: Luisa, Adriana, Júlia, Túlio, Joaquin, without you, this experience would not have had such sweet and fun moments. Thank you for your friendship and for opening your houses for a northern woman away from home.

# Agradecimentos

Agradeço, primeiramente, a Deus, ao Mestre Jesus, a Nossa Senhora de Nazaré e aos bons espíritos, por terem me guiado e protegido meu caminho desde sempre.

Agradeço também aos meus pais, Elisa e Nilo, por serem casa e colo onde quer que estejamos juntos, e mesmo quando não estamos. Obrigada por todo amor e apoio incondicionais, pelas comemorações em cada conquista, pelos incentivos a sempre almejar ir mais longe e por colocarem em mim asas que se fortalecem a cada dia. Agradeço também à minha avó Ivone e ao meu avô Cornélio, por tanto amor e dedicação a mim a vida inteira.

À minha irmãzinha Marcela que, além de estar sempre ao meu lado, ainda me deu o presente de ser madrinha da nossa linda Anna Laura. Vocês, meus amores, também são combustível para que eu almeje muito mais.

À minha orientadora Cláudia, que me guiou com excelência durante todo o curso e abriu portas que nem eu, que sonho grande, sonhei que seriam abertas tão cedo. Obrigada por ter me acolhido em um momento difícil no qual eu quase desisti desse sonho. Cláudia, você talvez não tenha ideia, mas isso foi gigantesco para mim. Obrigada!

À equipe da Polônia: Natalia, Justyna, Saira, é um presente ter conhecido vocês e poder contar com suas contribuições valiosas na minha jornada profissional e pessoal. Obrigada por garantirem que eu me sentisse bem-vinda em Gdansk.

Aos meus amigos de Belém: André, Gabriela, Marco Antônio, Suzane, César, Francisco, Jade, Gisele, Caroline, Flora, Marcela, Thamyres, Yasmin, Rafaela, Jéssica, Amanda, Ludmila, Vanessa, Kelly, que seguiram torcendo por mim à distância com todo amor... vocês são a melhor família escolhida que eu poderia ter.

Aos amigos do trabalho: José Akel, Jaqueline, Leo, Tatiana, Terena, Ana Cristina, Marilena, Simon, Alessandro, Carolina, obrigada por fazerem a CODEM ser um lugar onde me sinto bem-vinda e feliz de fazer parte. Obrigada por todo o apoio ao longo desse percurso.

Aos amigos-família de Brasília: Luisa, Adriana, Júlia, Túlio, Joaquin, sem vocês essa experiência com certeza não teria tido momentos tão doces e divertidos. Obrigada por sua amizade e por terem aberto suas casas para uma paraense fora de casa.

#### Dedication

I dedicate this Dissertation to my parents Elisa and Nilo, who always supported me with love and affection, believed in my potential and encouraged me to seek knowledge, to run after my dreams and to dream more and more.

To my dearest grandpa Cornelio, my cousin Igor and aunt Eliana. You are missed.

#### Dedicatória

Dedico esta Dissertação aos meus pais Elisa e Nilo, que sempre me apoiaram com amor e carinho, acreditaram no meu potencial, me incentivaram a buscar conhecimento, a correr atrás dos meus sonhos e a sonhar cada vez mais.

Aos meus queridos avô Cornélio, meu primo Igor e minha tia Eliana. Vocês fazem falta.

"In a dark place we find ourselves, and a little more knowledge lights our way."

"Em um lugar escuro estamos nós, e um pouco mais de conhecimento ilumina nosso caminho."

(Yoda, Star Wars)

#### Abstract

Daylight has always been part of the architectural practice, seen nowadays as key strategy for sustainability, energy efficiency and resilience in buildings. In this context, it is vital to verify how daylight is approached in reference documents — that base and guide practice, as Standards, Rating Systems, Building and Urban Codes, Regulations and Guidelines. Recommendations are made by daylight requirements, which are composed by metrics — a way to evaluate something through a combination of representative conditions — and parameters — a limit or numerical value. This research aims to investigate daylight requirements and their application in reference documents, to assess the feasibility of the requirements' harmonization at a global scale. For that, the steps fulfilled are: a systematic literature review; a collection of primary reference documents; a survey application to daylight specialists from different countries; analysis of primary documents; a categorization of the requirements and metrics found; and an analysis of the data with a climatic focus. Results show that mandatory documents are, in most of the countries, Building and Urban Codes and Regulations and in some cases also Standards. Non-geometric metrics are common within Standards and Rating Systems, while Building and Urban Codes and Regulations use more often the geometric/design metrics. In Guidelines, both types can be used, depending on the focus of the document. A categorization scheme was created for requirements and metrics, according to the subject: on one side, non-visual effects; on the other, visual effects were divided into daylight provision, sunlight access, glare control and assessment of views out. As for metrics, they are divided into non-geometric, with static and dynamic metrics; and geometric, with metrics related to building and urban forms. Among non-visual effects, metrics are divided into melanopic effects and melatonin suppression. Some of the most used metrics are Daylight Factor (DF), Window-to-Floor Ratio (WFR), Window sizes, Daylight Glare Probability (DGP). Non-visual metrics are not yet embodied in reference documents. Besides, further investigation is necessary to deepen the harmonization process and to connect better non-geometric and geometric metrics.

**Keywords:** Daylight requirements; Standards; Rating Systems; Building and urban codes; Regulations; Guidelines.

# Requerimentos de iluminação natural: panorama internacional e avaliação da viabilidade de harmonização global

#### Resumo

A luz natural é parte da prática arquitetônica, vista atualmente como estratégia-chave para sustentabilidade, eficiência energética e resiliência em edificações. Nesse contexto, é essencial verificar como a luz natural é abordada em documentos de referência - que baseiam e guiam a prática, como Normas, Certificações, Códigos de Obras, Regulamentos e Manuais de Projeto. As recomendações são feitas pelos requerimentos de luz natural, compostos por métricas — que são uma forma de avaliação com base em condições representativas — e por parâmetros — limites ou valores numéricos. A pesquisa busca investigar os requerimentos de luz natural, de maneira a avaliar a viabilidade de harmonização a nível global. Para tal, as etapas realizadas foram: revisão sistemática de literatura; coleta de documentos de referência primários; aplicação de questionário com especialistas em luz natural de diferentes países; análise dos documentos primários; categorização dos requerimentos e métricas coletados; e análise dos dados segundo o contexto climático. Os resultados demonstram que, na maioria dos países, os documentos obrigatórios são os Códigos de Obras e os Regulamentos. As métricas não geométricas são comuns em Normas e Certificações, enquanto os Códigos de Obras e Regulamentos usam as métricas geométricas. Nos Manuais de Projeto podem aparecer ambos, a depender do foco do documento. Foi feita a categorização de requerimentos e métricas, dividida em: efeitos não visuais; e efeitos visuais, divididos entre provisão de luz natural, exposição à luz do sol, controle de ofuscamento e acesso a vistas externas. Já as métricas foram divididas entre não geométricas estáticas e dinâmicas; e geométricas, que se referem às formas urbanas e edilícias. Nos efeitos não visuais, as métricas se dividem entre sensibilidade melanópica e supressão de melatonina. Algumas das métricas mais usadas são Fator de Luz Diurna (DF), Percentual de abertura em relação ao piso (WFR), Dimensões de janelas, Probabilidade de Ofuscamento por Luz Natural (DGP). Métricas de efeitos não visuais ainda não foram incorporadas nos documentos, e é necessária maior investigação para aprofundar a harmonização, bem como para conectar métricas não geométricas às geométricas.

**Palavras-chave:** Requerimentos de luz natural; Normas; Certificações; Códigos de Edificações e Obras; Regulamentações; Manuais de projeto.

# Figures

Figure 1 Timeline of daylight requirements and metrics
Figure 2 Geographical distribution of the found articles during the systematic literature review
Figure 3 Geographical distribution of the 137 primary documents collected, per type of documents
Figure 4 Distribution of found documents regarding visual and non-visual effects of daylight
<b>Figure 5</b> Koppen climate classification, showing "predominantly warm" climates — tropical and dry, which are the ones within and close to the Tropics
<b>Figure 6</b> Sunbelt regions, defining the areas of the globe with higher levels of solar irradiation, mainly within tropical and dry climates
Figure 7 Koppen climate classification and Sunbelt Regions reunited, in a simplified scheme
Figure 8 Classification of Daylight Requirements found in documents analyzed
Figure 9 Classification of daylight metrics found in this research
Figure 10 Non-geometric metrics regarding the Daylight Provision requirement
Figure 11 Sunlight availability non-geometric metrics
Figure 12 Occurrence of non-geometric metrics concerning glare control
Figure 13 Assessment of views out metrics found in documents
Figure 14 Building level geometric/design metrics, regarding sizes/proportions openings, commonly found in documents

Figure 15 Geometric/design metrics about setbacks, distances, heights and ratios in building
and urban levels
Figure 16 Building and urban metrics regarding shadowing and obstruction angles 110
Figure 17 Glazing physical properties metrics found in documents
Figure 18 Non-visual effects metrics occurrence in documents
Figure 19 Other metrics found in documents analysed
Figure 20 Metrics used in all documents, distributed within Koppen climates and Sunbelt regions
Figure 21 Metrics used in mandatory documents, overlapped with Koppen climates and Sunbelt regions
Figure 22 Metrics in Building and Urban Codes, Regulations and Standards, within Koppen climates and Sunbelt regions
Figure 23 Climatic distribution of metrics found, according to Koppen classification 120

# Tables

Table 1 Definitions of main static and dynamic metrics found in the Systematic Literature
Review
<b>Table 2</b> Definitions and application of reference documents for architectural practice 37
<b>Table 3</b> Summary of search strings and databases
<b>Table 4</b> Adhesion of selected papers to the defined theme
<b>Table 5</b> Primary documents collected from Dec/2022 to Jul/2024
<b>Table 6</b> Primary documents collected, distributed by country/continent of origin
<b>Table 7</b> Standards received and analysed in this research.    55
<b>Table 8</b> Daylight requirements present in the standards received.    61
<b>Table 9</b> Rating Systems received and analysed in this research
<b>Table 10</b> Daylight requirements present in the rating systems researched
<b>Table 11</b> Building and Urban Codes and Regulations received and analysed in this research.
Table 12 Daylight requirements found in regulations, and building and urban codes 83
<b>Table 13</b> Guidelines received and analysed in this research
Table 14 Daylight requirements found in guidelines
<b>Table 15</b> Occurrence of daylight metrics in documents found in this research
Table 16 Occurrence of metrics in different climates

# Acronyms

#### ABNT

Associação Brasileira de Normas Técnicas (Brazilian Association for Technical Standards)

#### AQUA

Alta Qualidade Ambiental (High Environmental Quality)

#### ASHRAE

American Society of Heating, Refrigerating and Air-Conditioning Engineers

#### BCA

**Building Construction Authority** 

#### BRE

Building Research Establishment

#### BREEAM

Building Research Establishment Environmental Assessment Method

#### CASBEE

Comprehensive Assessment System for Built Environment Efficiency

#### CEN

Comité Européen de Normalisation

#### CES

Certificación de Edificio Sustentable (Certification for Sustainable Buildings)

#### CIBSE

Chartered Institution of Building Services Engineers

#### CIE

Commission Internationale de l'Eclairage

#### CVS

Certificación de Vivienda Sustentable (Certification for Sustainable Housing)

# CBDM

Climate-based Daylight Modelling

#### EN

European Norm

# HQE

Haute Qualité Environnementale (High Environmental Quality)

# IESNA

Illuminating Engineering Society of North America

## IWBI

International WELL Building Institute

## **JSBC**

Japan Sustainable Building Consortium

#### LEED

Leadership in Energy and Environmental Design

# LM

Lighting Measurements

#### SLL

Society of Light and Lighting

#### ТС

**Technical Committee** 

# USGBC

United States Green Building Council

# Glossary

# GHG

Greenhouse Gases

# HVAC

Heating, ventilating and air conditioning

# ipRGCs

Intrinsically photosensitive retinal ganglion cells

# NIF

Non-image forming effects of light

# Contents

Acl	knowledgeme	nts
Ag	radecimentos	
Ab	stract	
Res	sumo	
Fig	ures	
Tal	oles	
Acı	ronyms	
Glo	ossary	
1.	Introduction	n 17
	1.1.	Aim of the Study
	1.2.	Specific aims
2.	Daylight ree	quirements: definitions and history
	2.1.	A panorama of static and dynamic daylight metrics
	2.2.	Context of International and National authorities
	2.3.	Architectural reference documents
	2.4.	Harmonization of requirements and metrics
3.	Method	
	3.1.	Methodological path
	3.2.	Systematic Literature Review
	3.3.	Collection of primary documents
	3.4.	Survey with CIE specialists
	3.5.	Analysis of primary documents
	3.6.	Harmonization strategies

4.	Documents collected: analysis and discussion53
	4.1. Use and evolution of daylight requirements in primary documents 55
	4.1.1. Standards
	4.1.2. Rating systems
	4.1.3. Regulations, Building and urban codes
	4.1.4. Guidelines
	4.2. Classification of requirements and metrics
	4.2.1. Visual effects: non-geometric metrics
	4.2.2. Visual effects: geometric/design metrics
	4.2.3. Non-visual effects
	4.3. Climate-based analysis
	4.4. Discussion of results
5.	Conclusions
	5.1. Main findings and conclusions126
	5.2. Research limitations
	5.3. Suggestions for future research
6.	Scientific production and contribution134
Ref	ferences
AN	INEX I: SURVEY
AN	INEX II: FULL TABLE FROM DOCUMENTS COLLECTION
AN	INEX III: ARTICLE PUBLISHED IN CIE 30 <sup>TH</sup> SESSION
	INEX IV: ARTICLE PUBLISHED IN 37 <sup>TH</sup> PLEA CONFERENCE

## 1. Introduction

Daylight is essential in human life in many aspects (FATHY et al., 2020; TREGENZA; WILSON, 2011). As it has always been present during mankind development, exposure to daylight shaped human cycles along days, years and centuries (HRAŠKA; ČURPEK, 2024; KNOOP et al., 2020; TREGENZA; MARDALJEVIC, 2018; TREGENZA; WILSON, 2011). Daylight is the combination of direct sunlight with the diffuse radiation provided by skylight. Highly dynamic along days, different weather conditions, seasons and years, regular exposure to daylight provides humans visual and non-visual effects (KNOOP et al., 2020) that shape people's routines, reality comprehension and ways of life.

The visual effects of daylight refer to visibility itself: the human eye is stimulated by the spectrum of daylight, providing the perception of colour, textures, contrast, perspective, etc. Consequently, daylight is one of the main ways to perceive spaces, objects and reality itself (BELLIA; FRAGLIASSO, 2017; FATHY et al., 2020; KNOOP et al., 2020; LI et al., 2017). Insufficient daylight also has consequences: during children's and teenagers' growth, low exposure to daylight may cause myopia and other visual issues, while a richer exposure can reduce visual impairments (KNOOP et al., 2020; MARDALJEVIC, 2021).

Since the 2000s, when a third photoreceptor responsible for non-image forming (NIF) effects of light have been discovered in human eye — the intrinsically photosensitive retinal ganglion cells (ipRGCs) — research about non-visual effects of daylight has increased. The ipRGCs are capable of "converting" light stimuli into neural and chemical reactions important to human metabolism, with influence over production of hormones, improvement of physical and mental health, well-being maintenance, regulation of sleep routine, alertness, productivity, etc (FIGUEIRO; GONZALES; PEDLER, 2016; HOUSER et al., 2021; TREGENZA; WILSON, 2011). Today, there are plenty of evidence within scientific research in medical, biological and architectural areas of the benefits of daylight for health, psychological and physiological wellbeing (HRAŠKA; ČURPEK, 2024; SEPÚLVEDA et al., 2020).

Daylight and daylighting are different. Daylight is the phenomenon of sun rays providing visibility through reflection in surfaces to human eyes (TREGENZA; WILSON, 2011), while daylighting is the act to design spaces considering the behaviour of daylight through openings, glazed or not, that allow daylight indoors. Daylighting was always part of

architecture, as it allows architects to define spaces with different sensorial experiences, interesting angles, highlight different objects and details (HRAŠKA; ČURPEK, 2024; TREGENZA; WILSON, 2011).

After almost two centuries where electric light was developed really quickly, the consequences of low exposure due to unavailability of daylight in buildings became evident (MARDALJEVIC; CHRISTOFFERSEN, 2017). Moreover, despite the ease of access to electric light, evidence shows that daylight has a better quality and spectrum; the same visual task can be developed with much less daylight, when compared to electric light; the occupants prefer daylight in indoor spaces; and that the use of the newest technologies, alone, is not enough to guarantee good visual quality, well-being of occupants and energy efficiency (BOUBEKRI, 2008; GENTILE et al., 2022; KNOOP et al., 2020; TURAN et al., 2020). Thus, with the increasing attention over sustainability and energy efficiency in buildings, daylight presence has been more and more considered a key strategy to reduce greenhouse gases (GHG) emissions and promote healthier spaces (KRUISSELBRINK; DANGOL; ROSEMANN, 2018; LO VERSO et al., 2021a; MARDALJEVIC; CHRISTOFFERSEN, 2017; TURAN et al., 2020).

However, design considering daylight is a complex activity. In order to capture daylight indoors, there has to be available natural light, which depends on how much the climate, the site and the surroundings allow access to sky dome and penetration of sunlight rays (BOUBEKRI, 2008; MARDALJEVIC; CHRISTOFFERSEN, 2017). Beyond that, designing with daylight requires a wide comprehension of how daylight strategies affect occupants, which is not always clear, neither during professional education in architecture courses, nor in practical experience (KRUISSELBRINK; DANGOL; ROSEMANN, 2018; LO VERSO et al., 2021a, 2021b; SOKÓŁ, 2019). Also, few building construction legislations have mandatory daylight demands (BOUBEKRI, 2008).

In architectural activities, there is a series of documents that guide practitioners. Generally, these documents contain goals and objectives to be complied in buildings and urban spaces, according to the local culture, climate, social reality, economic feasibility, as well as occupants' and spaces' demands (BOUBEKRI, 2008). There is an enormous quantity of possible reference documents for practitioners in each region, country, district, or city.

As it is really hard to embrace absolutely all existing documents that may concern daylight in built environment, in this research, were chosen as focus the standards, the rating systems, the building and urban codes, the regulations, and the guidelines (CIE; TC 3-61, 2021). These reference documents are used by architects, urban planners, professional's associations, company managers, government policy makers and the building construction industry — which are some of the many actors involved in building design and construction. In that context, the requirements started to figure in reference documents as way to embrace the demands linked to daylight in the built environment.

Even though there were significant progresses and well-developed proposals about daylight requirements in reference documents, there is still a lack of consistency in recommendations and problems in comprehension of concepts (LO VERSO et al., 2021a, 2021b; TREGENZA; MARDALJEVIC, 2018). This lack of consensus evidences a theoretical flaw, defying professionals to work with many diverse criteria and hindering the embodying of daylight into projects in a consistent way (TREGENZA; MARDALJEVIC, 2018). Ultimately, this induces professionals to rely mostly on previous works experiences and on an average knowledge about simulation tools in order to design buildings with proper daylight levels, or even to assess the benefits sought (SOKÓŁ, 2019).

Hence, it is paramount to acknowledge the application of daylight requirements in reference documents, in order to verify the possibility to harmonize their use in an international level (CIE; TC 3-61, 2021). Requirements, in this context, are composed by parameters and metrics, that must be accurate enough to evaluate the behaviour of the project's features (SOKÓŁ, 2019).

A possible harmonization of daylight requirements could provide greater coordination and diffusion of design techniques and goals related to daylight in the built environment. This comprehends environmental, social and technological benefits that can answer the difficulties of both researchers and professionals about how to use daylight more efficiently through the right tools, looking for the better results according to human needs and promoting eco-friendly daylight focused solutions for buildings (CIE; TC 3-61, 2021).

The main stakeholders involved and who could benefit from the harmonization are the professionals involved in building and urban design (architects, urbanists, designers, engineers, lighting designers), the industry through the right products (glazing, façade components, shadowing devices), policy makers that elaborate reference documents for professional practice (standards, local codes, laws and regulations, rating systems and other certification schemes) as well as researchers, scientists and students, whose focus regarding daylighting could be better targeted and the daylighting education better-founded (CIE; TC 3-61, 2021).

This dissertation is part with the research developed by the *Commission Internationale de l'Eclairage* – CIE, Division 3, "Interior environment and lighting design". Specifically, this work is developed within the CIE Technical Committee 3-61 (CIE; TC 3-61, 2021), which aims to assess the feasibility of global harmonization of daylight requirements.

#### 1.1.Aim of the Study

The aim of this research is to investigate daylight requirements and their application in reference documents — standards, rating systems, regulations, building and urban codes, and guidelines — as a global overview to assess the feasibility of the requirements' harmonization.

#### 1.2. Specific aims

a. Explore the types of daylight requirements and metrics found in literature and reference documents collected from different countries worldwide;

b. Analyse the documents collected as to their type, the kind of requirements found, the metrics used and application aspects;

c. Investigate if the use of daylight requirements and metrics in documents follows any criteria related to climatic features;

d. Develop recommendations and pathways towards the harmonization of daylight requirements.

# 2. Daylight requirements: definitions and history

The major part of decisions about daylight quantity and quality, visual comfort, energy savings, outside views, heat loads, and human satisfaction are made in the beginning of the design process (SOKÓŁ, 2019). Both quantity and quality of lighting can be assessed or recommended by several indicators and, according to the goals of the design, those indicators can be independent or not (MONTEOLIVA; VILLALBA; PATTINI, 2018).

The indicators that can guide the design process are considered the requirements. "Requirement" is something demanded or obligatory, a need or necessity (DICTIONARY LLC, 2023). In this context, it is something indispensable for the building adequate performance — e.g., daylight. The "metric" is a way to measure or evaluate something, with the use of figures or statistics (DICTIONARY LLC, 2023). "Metric" also refers to a mathematical combination of quantities, dimensions, and representative conditions in a scale. The best metrics are the ones with an intuitive meaning to designers (MARDALJEVIC; HESCHONG; LEE, 2009; TREGENZA; WILSON, 2011). A "parameter" is a limit, or a boundary, that acts as guideline for an activity or a policy; therefore, it is a factor that enables judgement or evaluation of something (DICTIONARY LLC, 2023) — e.g., a numerical value.

Regarding building performance, the definitions of requirements, metrics and parameters are similar, since they allow to evaluate buildings, define performance levels, and serve as a foundation for decision-making (BIAN; MA, 2017; MARDALJEVIC; HESCHONG; LEE, 2009). Requirements influence directly on building and urban design features, strategies and decisions, since those are important references for practitioners and should always be part of the building design practice and educational curricula (SOKÓŁ, 2019). Nevertheless, for their use to be effective in architectural practice, requirements have to be objective, simple, testable, consistent and replicable, able to give robust and reliable results (TREGENZA; WILSON, 2011). Also, requirements must be present in reference documents and legislations, in order to avoid poor design decisions and to demand good performance of architecture features.

Even considering the discussions, it is not clear how these requirements could lead to adjustments in design practice, or if daylight metrics incorporation in standards, rating systems, building and urban codes, regulations and guidelines would really have the sought result — i.e., the criteria compliance in projects focused on daylight quality indoors, and not only to achieve points in certification (TREGENZA; MARDALJEVIC, 2018).

As a consequence of the lack of harmonization of daylight requirements, there are a lot of systems, indicators and rankings proposed. Each one has its own organization, using metrics and parameters in different ways (MONTEOLIVA; VILLALBA; PATTINI, 2018; SOKÓŁ, 2019). According to some authors, overviews about daylight legislations show that there are several possible requirements. According to literature analysis, the following requirements are the most frequently found (BOUBEKRI, 2008; CZACHURA et al., 2022; SOKÓŁ, 2019; TREGENZA; WILSON, 2011):

- provision and distribution of daylight;
- availability of sunlight indoors;
- quality of views out;
- prevention of glare; and
- non-visual effects.

Metrics basically combine a series of features: a presentation (with a visual or numerical representation), a function (comparative, conforming or quantifying) and characterization (through values, time constraints or normalisation) (CZACHURA et al., 2022). However, this classification can vary according to different authors, so, it is not yet fully consolidated.

In literature, daylight metrics are the main focus of recent studies, with the aim to inform, integrate and evaluate daylighting in the built environment, through calculations, simulations and measurements since the earlier design stages (DIAS et al., 2018; KRUISSELBRINK; DANGOL; ROSEMANN, 2018; MARDALJEVIC; HESCHONG; LEE, 2009; SOKÓŁ, 2019; WEI et al., 2020). Over the years, there has been a clear and important evolution of metrics, their concepts, calculations and measurement techniques. In that time, new metrics have been created, with increasing complexity, especially with the multiple possibilities of computer-based calculations.

#### 2.1.A panorama of static and dynamic daylight metrics

Tregenza and Mardaljevic (2018) describe the way daylighting was perceived historically. According to the authors, one of the first recommendations concerning daylight occurred in Ancient Greece, with Socrates. Four centuries later, Vitruvius recommends proper daylight in built spaces, according to the visible sky portion through façade openings.

Further on, in Justinian Era (about 529-565 A.D.), discussions emerged about daylight rights: The Justinian Code had recommendations about sunlight potential, skylight provision and, for the first time, there was a distinction between illumination and external views — where the view out could be achieved from a low opening, while daylight needed openings that could capture some portion of sky dome (HRAŠKA; ČURPEK, 2024; TREGENZA; MARDALJEVIC, 2018). That was only the beginning of daylight requirements. Later, daylight became more and more a vital part of the design practice, turning into a tradition and intrinsic knowledge within each region, its' climate, and its' traditional architecture (TREGENZA; MARDALJEVIC, 2018).

Later on, the 1832 Prescription Act in the UK settled the notions of *Right to Light* (TREGENZA; MARDALJEVIC, 2018). A Right to Light was established to an owner of a building when one or more windows have enjoyed provision of daylighting for 20 years or more, without interruptions (MARDALJEVIC, 2021). That means that any form of "threat" to those daylighting conditions could result on an injunction to eventually prevent a new construction or other modifications that could reduce the daylight provision to that building and its' owner (MARDALJEVIC, 2021). This rule remains on application in the UK, given the existence of Right to Light recommendations until nowadays (GREAT BRITAIN LAW COMMISSION, 2014).

For the Right to Light Law, the main metric remains to be the Sky Factor (SF), which is defined as the ratio of the illumination on a horizontal surface at a point in space, to the unobstructed external horizontal illumination, usually expressed as a percentage, and it was the main basis to "Right to Light" regulations in the UK, which aimed to guarantee daylighting indoors and prevent excessively dull spaces by controlling the interactions between buildings and their surroundings (MARDALJEVIC, 2021; TREGENZA; MARDALJEVIC, 2018).

In the 20<sup>th</sup> century, more daylight metrics were created, after many scientific studies (AYOUB, 2019; BELLIA; FRAGLIASSO; STEFANIZZI, 2017). Daylight Factor (DF) was the main metric, defined as the ratio of the internal horizontal illuminance to the unobstructed external horizontal illuminance (AYOUB, 2019; MARDALJEVIC, 2021; TREGENZA; MARDALJEVIC, 2018). In literature, there are some inconsistencies about which one was the first static daylight metric: Daylight Factor (DF) or Sky Factor (SF) (AYOUB, 2019; MARDALJEVIC, 2021). Regardless of the chronological imprecisions, SF and DF have similarities and differences that commonly lead to the conclusion that DF is an evolution of SF (MARDALJEVIC, 2021).

DF and SF are considered the first *static metrics*<sup>1</sup>. Static metrics take into account point-in-time illuminances under a single sky condition, despise seasonal, geographical and building geometry constraints and were traditionally calculated by tables and two-dimensional drawings (AYOUB, 2019; MARDALJEVIC, 2021; REINHART; MARDALJEVIC; ROGERS, 2006; SOKÓŁ, 2019).

Both SF and DF consider only diffuse daylight, without influence of the geographical orientation of openings, and of regional and climatic differences (MARDALJEVIC, 2021). The two metrics have also their differences: opposite to SF, DF admits as components the external and internal luminance values (i.e., the light reflections of external and internal surfaces) and possible reductions in external illuminance caused by surfaces and shading (MARDALJEVIC, 2021; REINHART; MARDALJEVIC; ROGERS, 2006; TREGENZA; MARDALJEVIC, 2018). As other example of static metric, there is Skyview Factor (SVF), used in assessments of urban canyons or as a component of DF (AYOUB, 2019; MARDALJEVIC, 2021; SHAFAVI; TAHSILDOOST; ZOMORODIAN, 2020).

<sup>&</sup>lt;sup>1</sup> Static metrics capture only instantaneous illumination scenarios, with fixed and particular sky conditions (MARDALJEVIC, 2006; REINHART; MARDALJEVIC; ROGERS, 2006).

The major limitations involved in calculations of DF and other static metrics are the too general recommendations — which do not embody façade orientations, location, time of day and year, and weather variance. Also, static metrics do not evaluate variables associated with sunlight and, consequently, with glare<sup>2</sup> and how to avoid it (MARDALJEVIC; HESCHONG; LEE, 2009; REINHART; MARDALJEVIC; ROGERS, 2006). However, there are also static metrics regarding glare: CIE Glare Index (CGI), Daylight Glare Index (DGI), and Visual Comfort Probability (VCP) (MAHIĆ et al., 2017; TZEMPELIKOS; CHAN, 2016), which are identified with the same limitations of DF (AYOUB, 2019).

In 1983, Daylight Coefficient (DC) was developed and expressed the ratio between the external luminance of a sky patch and the internal illuminance, under diverse sky conditions (AYOUB, 2019). Nonetheless, calculations were still based on point-in-time measurements (MARDALJEVIC, 2021; MIRI; ASHTARI, 2019).

The late 1990s and early 2000s gave way to a significant development of modelling and simulation softwares, that were increasingly embodied in architectural and engineering practice, leading to Climate Based Daylight Modelling (CBDM). CBDM, by its turn, gave origin to *dynamic metrics*<sup>3</sup>, based on detailed weather files with about 8,760h/year of local climate information (MARDALJEVIC, 2021; MIRI; ASHTARI, 2019). Those weather files are, until today, developed for a continuously increasing number of cities. The diffusion of CBDM led to a great development of dynamic daylight metrics, since they accelerated the calculation process and provided more realistic and accurate results. As technology is always evolving, simulation tools are continuously upgraded in applicability and precision until this day (MARDALJEVIC, 2021; MARDALJEVIC; ANDERSEN, 2012; REINHART; MARDALJEVIC; ROGERS, 2006; SOKÓŁ, 2019).

<sup>&</sup>lt;sup>2</sup> Glare is the discomfort provoked by daylight that can — or not — impair visibility (PIERSON et al., 2022).

<sup>&</sup>lt;sup>3</sup> Dynamic metrics capture the site-specific features, based on realistic sun and sky conditions of that climate on an annual basis (MARDALJEVIC, 2021; REINHART; MARDALJEVIC; ROGERS, 2006).

As examples of dynamic metrics, there are Daylight Autonomy (DA) (REINHART; MARDALJEVIC; ROGERS, 2006), Useful Daylight Illuminance (UDI) (NABIL; MARDALJEVIC, 2005), as well as Annual Sunlight Exposure (ASE) (MARDALJEVIC; ANDERSEN, 2012; NABIL; MARDALJEVIC, 2005; REINHART; MARDALJEVIC; ROGERS, 2006). Some dynamic metrics regarding glare are Sunlight Duration (SD) and Daylight Glare Probability (DGP) (AYOUB, 2019; KRUISSELBRINK; DANGOL; ROSEMANN, 2018; PIERSON et al., 2022; SHAFAVI; TAHSILDOOST; ZOMORODIAN, 2020).

Daylight Autonomy (DA) expresses the ratio of occupied hours, throughout the year, in which a minimum illuminance range is attended on the work plane only with daylight. With the aim of incorporating the different ways daylight behaves in space, authors later subdivided DA (BELLIA; FRAGLIASSO, 2018; GONZÁLEZ; FIORITO, 2015; REINHART; MARDALJEVIC; ROGERS, 2006), as follows:

- Continuous Daylight Autonomy (DA<sub>con</sub>): illuminance values slightly below ideal are considered, which means there are benefits coming from daylight even if the illuminance is below 500 lux;
- Maximum Daylight Autonomy (DA<sub>max</sub>): regards the excessive incidence of sunlight, with the possibility of glare occurrence, since it is calculated as ten times the ideal illuminance (5000 lux); and
- Spatial Daylight Autonomy (sDA<sub>lx/h%</sub>): ratio of the total area that meets an ideal quantity of illuminance in the work plane along the year, meaning that activities can be performed only with daylight. Usually, sDA is fixed in 300 lux for 50% of occupied hours in a given percentual area (sDA<sub>300/50%</sub>).

Some authors consider subcategories of sDA: Preferred Daylight Sufficiency, in which daylight must reach sDA<sub>300/50%</sub> at a minimum of 75% of the space's area, and Nominally Accepted Daylight Sufficiency, where at least 55% of the space's area need to meet sDA<sub>300/50%</sub>. In the most recent version of LM 83, released in 2023, a new parameter for sDA is now allowed: sDA<sub>150/50%</sub>, where 150 lux per 50% of occupied hours are admitted in spaces with less critical visual tasks (IESNA, 2012, 2023; MARCONDES CAVALERI et al., 2018).

Useful Daylight Illuminance (UDI) corresponds to the percentual of hours, per year, where useful illuminances occur in a space, that is, neither too dark (< 100 lux) nor too bright

(> 2000 lux) (NABIL; MARDALJEVIC, 2005, 2006). The UDI ranges are considered useful to perform various visual tasks and were obtained from field studies, based on occupants' behaviour and preferences in buildings entirely daylit (MARCONDES CAVALERI et al., 2018). Values above the maximum threshold, even though eventually bring beneficial non-visual effects, denote the possible occurrence of visual or thermal discomfort (DIAS et al., 2018). Nabil and Mardaljevic (2005) proposed three ranges:

- UDI fell-short: illuminance below 100 lux, considered insufficient;
- UDI: illuminance from 100 to 2000 lux, considered enough to perform different kinds of tasks, according to task requirements;
- UDI exceeded: illuminance above the threshold of 2000 lux, which may cause visual/thermal discomfort.

Later, it was suggested to split UDI into two more categories, to comprehend the eventual necessity of complementary artificial light and express total autonomy. Respectively, the new categories were called UDI supplementary (UDI-s, from 100-200 lux) and UDI autonomous (UDI-a, from 200-2000 lux) (REINHART; MARDALJEVIC; ROGERS, 2006). In the 2010s, UDI ranges were modified (MARCONDES CAVALERI; CUNHA; GONÇALVES, 2018; SOKÓŁ, 2019):

- UDI fell-short (UDI-f): insufficient illuminance, below 100 lux;
- UDI supplementary (UDI-s): illuminance between 100-300 lux, which requires artificial light complementation;
- UDI autonomous (UDI-a): illuminance from 300-3000 lux, level considered capable of fulfil daylight in spaces without electric light; and
- UDI exceeded (UDI-e): illuminance above 3000 lux, the maximum threshold that indicates visual and/or thermal discomfort.

Those changes in UDI were due to the great availability of daylight in some locations, associated with the preference of occupants for greater illuminance levels, as well as the health benefits connected to larger levels of natural illuminance (MARCONDES CAVALERI; CUNHA; GONÇALVES, 2018; SOKÓŁ, 2019). Similarly to UDI, Reinhart and Wienold (2011) proposed Daylight Availability (DAv) to represent spaces supplied by daylight, also with ranges — divided into complete, partial, excessive, or unlit.

There are also metrics regarding access to sunlight indoors and outdoors. ASE is a relative value that determines the possible occurrence of visual discomfort by sunlight (IES, 2012, 2023a; REINHART; MARDALJEVIC; ROGERS, 2006), frequently used to assess spaces sensible to sunlight, whether it is pleasant — in hospitals or educational facilities — or unwanted — as in art museums (LO VERSO et al., 2021a). Its parameter value is commonly adopted as the percentage of the area of a space that exceeds 1000 lux in more than 250 occupied hours in a year (ASE<sub>1000/250h</sub>) (IESNA, 2012, 2023; MARCONDES CAVALERI et al., 2018). Among the dynamic metrics, only ASE doesn't have threshold values, since it expresses an annual cumulative amount of sunlight in a space (REINHART; WIENOLD, 2011).

Ayoub (2019) found also dynamic metrics related to solar access: Annual Light Exposure (ALE) is the cumulative amount of visible light in a space over a year, as a proxy mainly for places with light-sensitive art pieces. ASE can also be used as a method to comprehend the possibilities of excessive heat and glare indoors. By its turn, the Sunlight Beam Index (SBI) measures the cross-sectional area of sunlight that passes through a glazing surface, considering all sun path during a whole year (AYOUB, 2019; DERVISHAJ; GUDMUNDSSON, 2024). "Exposure to Sunlight" is a metric used to guarantee a quantity of sunlight indoors to provide healthier spaces in schools, hospitals, nurseries, and at least one permanently occupied room in residences; to reduce heating energy consumption during cold seasons and overall energy used to lighting (DERVISHAJ; GUDMUNDSSON, 2024).

As dynamic metrics provide more realistic results, their evaluation of glare occurrence is often considered more reliable. The dynamic metrics specific to the assessment of glare are Sunlight Duration (SD) and Daylight Glare Probability (DGP) (AYOUB, 2019). SD was elaborated to measure the entrance of sunlight whether it is direct or relative, in hours, from sunrise to sunset. DGP, on the other hand, assesses the probability of discomfort by glare, based on the vertical luminance of surfaces and illuminance of the source (AYOUB, 2019). One of the variances of DGP is Enhanced Simplified Daylight Glare Probability (eDGPs), a metric that simplifies and accelerates the calculations when there are strong contrasts components that cannot be removed, due to the presence of intense sunlight in a dark space (AYOUB, 2019). DGP does not indicate the spatial or temporal distribution of sunlight, which means it is strongly related to the occupant's perception (AYOUB, 2019). Ayoub (2019) also points out that the lack of a more precise evaluation of glare hinders architects and designers to integrate effective solutions to avoid it. Hence, considering also the study conducted by Pierson et al. (2022), not all variables can be measured by DGP alone, as it's not very clear if and how much cultural and socioenvironmental factors influence occupants' perceptions.

Nevertheless, authors claim that glare metrics are important to measure the possibility of discomfort by glare, always according to occupants' perception (PIERSON et al., 2022). However, when calculations are made with standard climate data, which is the case of static metrics, there is a considerable risk of inaccurate results (TZEMPELIKOS; CHAN, 2016). Despite that, simplified analyses are relevant due to the rapidness to obtain results based on simple illuminance data.

Even though some studies claim there were no differences in perception of visual comfort *versus* glare in building occupants of different cultural backgrounds (PIERSON et al., 2022), authors clarify that some issues in the research may have influenced results, such as: translation mistakes, issues during interviews and short breaks for a minimum visual adaptation. That said, the differences between cultural, geographical, physiological, and environmental contexts may still shape the tolerance of occupants regarding the variance of daylight and glare perception (PIERSON et al., 2022; SHAFAVI et al., 2020).

Nowadays, there are numerous softwares that allow designers to assess daylight's contribution, energy efficiency, compliance with requirements, and daylighting design in general. Nevertheless, the diffusion of dynamic metrics is still below its potential in architectural practice, possibly due to difficulties in the comprehension of concepts during the lighting education and in further professional activities, as authors found in recent research (LO VERSO et al., 2021a, 2021b; SOKÓŁ, 2019). Other author identified as possible reasons the various metrics that convey the same information in different ways, the lack of mandatory requirements in reference documents and the few or non-existent overlays between documents (BOUBEKRI, 2008; CZACHURA et al., 2022).

As for the non-visual effects of daylight, it is now known their essential role in human health, by regulating the circadian system (LO VERSO et al., 2021b). The most used metrics

nowadays are Equivalent Melanopic Lux (EML), Melanopic Equivalent Daylight Illuminance (mEDI or M-EDI) and Circadian Stimulus (CS). All of those metrics relate daylight and electric light to the human metabolism, measuring the impact those can have of health. In the case of electric light, EML and mEDI use calculators to set parameters to reach the benefits of daylight with various sources of electric light, for example (KOLBERG et al., 2022; SIMS, 2022; YUN; JEONG; CHOI, 2021). CS also has an online calculator and expresses more specifically the impact of daylight on the suppression of melatonin on human organism, which is a way to comprehend the health state of a person, considering hormones, sleep routine, etc (LIGHTING RESEARCH CENTER, 2023a, 2023b; REA et al., 2012).

From EN 17037:2018+A1, Target Illuminance ( $E_T$ ) and Minimum Target Illuminance ( $E_{Tmin}$ ) relate temporal and spatial distribution of light (CEN, 2018), representing similar concepts with Spatial Daylight Autonomy (sDA). Exposure to Sunlight, in EN 17037, looks similar to LM's ASE in a first look; however, Exposure to Sunlight evaluates the sunlight access in cold weather, while ASE is focused on the possible visual discomfort caused by excessive sunlight indoors (CEN, 2018; IES, 2012, 2023a; MARDALJEVIC, 2021; PAULE; FLOURENTZOU, 2019; SOLVANG et al., 2020). Considering the literature findings, there is a clear evolution in the complexity of metrics, from static to dynamic, especially after CBDM. Table 1 summarizes the definitions of static and dynamic metrics approached in this section. Right after, Figure 1 displays a synthetic timeline of the main daylight metrics found.

ТҮРЕ	METRICS	DEFINITION
	Sky Factor (SF)	ratio of the illuminance on a horizontal surface, to the unobstructed overcast sky (AYOUB, 2019; TREGENZA; MARDALJEVIC, 2018)
ПС	Daylight Factor (DF)	ratio of the illuminance on a horizontal surface to the unobstructed overcast sky, considering internal and external reflections (BELLIA et al., 2017; TREGENZA; MARDALJEVIC, 2018; AYOUB, 2019)
STATIC	Average Daylight Factor (ADF/DF <sub>avg</sub> )	ratio of the illuminance on a horizontal surface to the unobstructed overcast sky, considering reflections, across a grid of points (AYOUB, 2019; TREGENZA; MARDALJEVIC, 2018)
	Daylight Glare Index (DGI)	subjective rating based on the summation of several glare sources (AYOUB, 2019)
DYNAMIC	Daylight Autonomy (DA)	ratio of occupied hours in a year in which a minimum illuminance range is attended only by daylight (NABIL; MARDALJEVIC, 2006; REINHART et al., 2006; DIAS et al., 2018)
IAI	Continuous DA	DA with daylight illuminance values below ideal (500 lux) (BELLIA et
×.	(DA <sub>con</sub> )	al., 2017; DIAS et al., 2018; AYOUB, 2019)
D	Maximum DA	DA with illuminance 10 times above the ideal value (5,000 lux), with
	(DA <sub>max</sub> )	possible glare (BELLIA et al., 2017, DIAS et al., 2018)

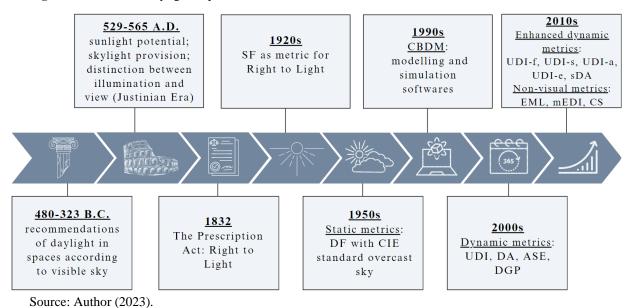
Table 1 Definitions of main static and dynamic metrics found in the Systematic Literature Review.

ГҮРЕ	METRICS	DEFINITION
	Spatial DA (sDA)	area of work plane that meets an ideal value of illuminance, usually 300 lux for 50% of occupied hours (sDA <sub>300/50%</sub> ) (AYOUB, 2019 MONTEOLIVA et al., 2020)
	Target Illuminance (E <sub>T</sub> )	illuminance level achieved across a fraction of the reference plane within a space for at least half of the daylight hours (CEN, 2018 MARDALJEVIC; CHRISTOFFERSEN, 2017)
	Minimum Target Illuminance (E <sub>Tmin</sub> )	minimum illuminance level achieved across a fraction of the reference plane within a space for at least half of the daylight hours (CEN, 2018 MARDALJEVIC; CHRISTOFFERSEN, 2017)
	Useful Daylight Illuminance (UDI)	range of illuminances across the work plane that fall between minimum and maximum values along the year (NABIL; MARDALJEVIC, 2005 2006)
	UDI fell-short (UDI-f)	insufficient daylight, with levels below 100 lux (GONZÁLEZ; FIORITO 2015; NABIL; MARDALJEVIC, 2005, 2006)
	UDI supplementary (UDI-s)	illuminances between 100-300 lux, requiring electric light complemen (GONZÁLEZ; FIORITO, 2015; MARDALJEVIC; ANDERSEN, 2012 NABIL; MARDALJEVIC, 2006)
DYNAMIC	UDI autonomous (UDI-a)	illuminance levels from 300-3,000 lux, considered sufficient for differen visual tasks (GONZÁLEZ; FIORITO, 2015; MARDALJEVIC ANDERSEN, 2012; NABIL; MARDALJEVIC, 2006)
DYNA	UDI exceeded (UDI-e)	levels above 3,000 lux, with possible visual/thermal discomfor (MARDALJEVIC; ANDERSEN, 2012, GONZÁLEZ; FIORITO, 2015 BELLIA et al., 2017)
	Exposure to Sunlight/ Sunlight Exposure	achieved through the expression of the minimum number of hours during which this space receives direct sunlight, for a clear cloudless reference day in the year (CEN, 2018)
	Sunlight Duration (SD)	duration of sunlight penetration, expressed in hours or simple dimensionless units (AYOUB, 2019)
	Annual Sunlight Exposure (ASE)	annual cumulative amount of sunlight; area that meets 1,000 lx in 250 occupied hours (ASE 1000/250h) (BELLIA et al., 2017, MARCONDES CAVALERI et al., 2018, MONTEOLIVA et al., 2020)
	Annual Light Exposure (ALE)	cumulative amount of visible light in a space over a year (AYOUB, 2019 DERVISHAJ; GUDMUNDSSON, 2024)
	Sunlight Beam Index (SBI)	cross-sectional area of sunlight that passes through a glazing surface considering all sun path during a whole year (AYOUB, 2019 DERVISHAJ; GUDMUNDSSON, 2024)
	Daylight Glare Probability (DGP)	probability of discomfort by glare, based on vertical luminance of surface and illuminance of source (KRUISSELBRINK et al., 2018; AYOUB 2019; PIERSON et al., 2022)
	Annual Probable Sunlight Hours (APSH)	a percentage of the unobstructed annual total number of hours in the yea that the sun is expected to shine (LITTLEFAIR et al., 2022)
T	Melanopic Equivalent Daylight Illuminance (mEDI or M-EDI)	equivalent illuminance for the melanopic photoreceptor in the human eye (CIE, 2018; IWBI, 2023)
NON-VISUAL	Circadian Stimulus (CS)	characterizes a light stimulus as it affects human melatonin suppression and the human circadian system (FIGUEIRO; GONZALES; PEDLER 2016; LIGHTING RESEARCH CENTER, 2023a, 2023b)
JON	Equivalent Melanopic Lux (EML)	measures the biological stimulation of the photoreceptors involved in the non-visual effects of light (ipRGCs) compared to the traditional vision ones (cones) (IWBI, 2023; SIMS, 2022; YUN; JEONG; CHOI, 2021)
	Photopic Illuminance	irradiance measured according to perceived brightness for an observe (KOLBERG et al., 2022; REA et al., 2012)

(Cont. Table 1) Definitions of main static and dynamic metrics found in the Systematic Literature Review.

Source: Author (2024).

Figure 1 Timeline of daylight requirements and metrics.



2.2.Context of International and National authorities

The elaboration of reference documents is commonly a responsibility of several types of organizations and institutions, with different action levels inside countries, with great impact on the built environment (IMRIE; STREET, 2009). These organizations and institutions can be autonomous or part of Governmental structures, and create documents based on the demands of the society — whether for environmental responsibility, socio-political and spatial issues, cultural aspects, among others. The articulations among the various actors and institutions involved in urban and building construction compose the Governance of cities and countries (CABE, 2011; IMRIE; STREET, 2009).

The focus of documents varies on different aspects of professional practice: some of them guide regulations on urban space and interactions between urban fabric and construction of buildings, while others focus on the elaboration of documents to guide building design specifically, regarding many types of requirements (IMRIE; STREET, 2009). All types of reference documents in architecture and urbanism, then, can work as mechanisms and instruments of governance that can answer, absorb or perpetuate sociopolitical, spatial, environmental problems found in cities, since those are not only a technical package, but also a way to represent interests from different stakeholders and part of a wide panorama that influences architecture and professionals (CABE, 2011; IMRIE; STREET, 2009).

Some of the main autonomous organizations that elaborate Standards researched in this work are American Society of Heating, Refrigerating and Air-Conditioning Engineers (ASHRAE), *Comité Européen de Normalisation* (CEN), Chartered Institution of Building Services Engineers (CIBSE), *Commission Internationale de l'Eclairage* (CIE), Illuminating Engineering Society of North America (IESNA), Society of Light and Lighting (SLL), among others. These institutions gather specialists in themes engaged in architectural practice and can be equally or even more influential than their government counterparts (IMRIE; STREET, 2009), such as lighting and daylighting; heating, ventilating and air conditioning (HVAC); building construction engineering services; architecture and engineering education; the pursue of excellence in professional practice; and the promotion of research topics linked to construction activities. The majority of mentioned organizations are originally each from a country, instead of being supranational. However, some have an international influence, since Standards sometimes are applied by practitioners in more countries other than the original ones.

The organizations that create Rating Systems are more internationalized than professional organizations: United States Green Building Council (USGBC), Building Research Establishment (BRE), Japan Sustainable Building Consortium (JSBC), Building Construction Authority (BCA), International WELL Building Institute (IWBI), *Haute Qualité Environnementale* (HQE). However, some of those organizations have national headquarters in countries where the Rating System is applied — as is Green Building Council Brazil (GBC Brasil) and *Alta Qualidade Ambiental-Haute Qualité Environnementale* (AQUA-HQE, Brazil).

On the other hand, institutions that elaborate Building and Urban Codes and Regulations are directly linked to the Government, like City Halls, Secretariats, Commissions, Ministries, Federal Agencies — and those Codes have been used at least since the Renaissance Era, or even earlier (CABE, 2011). These documents are usually the ones mandatory to follow, since they are legally binding and an important aspect of cities' administration. Guidelines, by their turn, as forms of supplementary guidance, are adopted by local authorities in order to have further considerations about a specific theme, even though a Code could normally go further (CABE, 2011). More details of the application of the reference documents are explained in section 2.3.

#### **2.3.** Architectural reference documents

This section discusses the reference documents chosen for analysis in this work, their definitions, applications and coverage within architecture research and practice.

a. **Standards**: official publication with technical specifications, requirements and recommendations about quality, safety, design, construction methods, performance, operation, maintenance, symbols or other characteristics of a product — in architecture, buildings and urban constructions are the products. Standards can be developed by international and national organizations, professional and industry organizations, and others institutions (GRIFFITH UNIVERSITY LIBRARY GUIDES, 2023). In the case of buildings, standards provide guidance about the conditions regarding light, acoustic, thermal comfort, performance of materials, etc., to which buildings must comply, in order to be safe and comfortable to occupants (TREGENZA; MARDALJEVIC, 2018).

Tregenza and Mardaljevic (2018) defend also that in order to be effective and to guarantee good results, the conditions or levels defined by standards must be "few, obviously related to the purpose, testable within a realistic time and at a reasonable cost, capable of giving consistent results when repeated or reproduced by different assessors and capable of being used by all relevant parties" (TREGENZA; MARDALJEVIC, 2018, p. 64–65).

The application of standards usually varies according to the legislations of the country, i.e., a standard becomes mandatory when a law or decree refers to that standard or a specific law defines it as mandatory (BATTAGIN, 2014; BELLIA et al., 2017). Whether compliance is mandatory or not, it is always necessary to verify if the standards tend to distort the design process towards specific solutions that may not be suitable for all places, or even to observe which interests there are behind those standards. That is, unless the standard is very carefully written and applied, the results could be completely different from the originally intentions — e.g., instead of providing comfort and good lighting, provoking excessive heat loads, glare or other problems (TREGENZA; MARDALJEVIC, 2018).

According to literature, some of the most influential standards are "LM 83" and "EN 17037", due to the influence those standards have over documents from another countries (AGHEMO et al., 2016; SEPÚLVEDA et al., 2020).

b. **Rating systems**: also called certifications, rating systems measure levels of performance, with specific aims and various types and levels of requirements. Commonly, architectural rating systems were created and evolved focusing on the creation of projects environmentally responsible and on the sustainable use of natural resources throughout the project lifecycle (DESIGNING BUILDINGS, 2022). Even though, more recently, rating systems have been accounting the importance of daylight indoors as a way to improve productivity and mental health of building occupants, as well as its great contribution to the circadian rhythm, the approach of most systems refer mostly to the energy savings aspect, rather than the other dimensions that daylight reaches — including wellbeing, mental health, visual accuracy and awareness of the surroundings (MCARTHUR; POWELL, 2020).

Rating systems are, nowadays, seen as key drivers of well-being and sustainability, strong evaluation methods along time (BELLIA et al., 2017). After decades and numerous buildings certificated, the criteria used on these systems became targets to design teams — as a starting point, if they don't intend to apply for any rating system, or as main objective, if they intend to (KEELER; BURKE, 2010; MCARTHUR; POWELL, 2020; TREGENZA; MARDALJEVIC, 2018). As for daylighting, it has become a key aspect in those systems (AYOUB, 2019; MARDALJEVIC; HESCHONG; LEE, 2009; REINHART; MARDALJEVIC; ROGERS, 2006).

Rating Systems are not mandatory, but instead, they have a significant commercial appeal — i.e., the buildings best classified have greater commercial value for stakeholders, while projects that reach lower-level classification in these schemes can be enhanced, in order to reach a higher level. Nevertheless, it is necessary to question whether what is considered "good daylighting" in these systems is properly effective for visual quality and not only for energy savings (REINHART; MARDALJEVIC; ROGERS, 2006).

In literature, the most known rating systems are common research objects. BREEAM is the first rating system created, in the 1990s, in Great Britain. Beyond the original version, many countries made their own versions of BREEAM (BELLIA et al., 2017). LEED, originally inspired on BREEAM, is nowadays the most diffused rating system worldwide (BELLIA et al., 2017; KIM; HAN, 2022; OBRECHT et al., 2017), available in many countries other than USA — Italy, Brazil, Japan, Germany, etc, which also adapted LEED to each local reality. "WELL" is the only rating system, so far, that approaches non-visual

effects of daylight, approaching three metrics: Equivalent Melanopic Lux (EML), Circadian Stimulus (CS) and Melanopic Equivalent Daylight Illuminance (mEDI or M-EDI) (IWBI, 2023).

c. **Building and urban codes:** official documents, elaborated by local governments and authorities, focused on guidance of design, regulation and construction in cities, defining rules about the relations between buildings and the urban fabric, with the aim to achieve higher quality spaces according to technical, economic and social principles. The existing urban fabric can and should also be enhanced by the rules defined in codes, as they are expected to assure sustainability, social and ecofriendly development, nature-based solutions, etc (CABE, 2011; NIST, 2022).

As building and urban codes are primarily concerned with the actions of private and public actors in the enterprise of cities and buildings, they usually do not address daylight metrics, but are focused on parameters that, indirectly or directly, influence over the capture of daylight in interior spaces. In some contexts, instead of being legally binding, codes are seen as "models" for legal jurisdictions to develop statutes and regulations (CHOY, 2023; NIST, 2022). In this analysis, building and urban codes are defined as the mandatory documents to which practitioners' resort during the elaboration of projects.

d. **Building regulations:** documents that apply to all buildings, to guarantee they are secure for people in or around them. Usually, Regulations are elaborated by the state or local government, containing a series of approved requirements, rules of conduct in the urban and building environments, and goals, covering the technical aspects of construction, as well as shaping design and development in cities. Their application is usually mandatory to building construction activities and to compose the governance of a city (IMRIE; STREET, 2009; URBANIST ARCHITECTURE, 2021).

Historically, regulations are legally binding and state-controlled, which made them highly influential to architectural practice and, at the same time, influenced by the evolution of architecture and cities over time (IMRIE; STREET, 2009). Nevertheless, some practitioners commonly claim that regulations can constraint architectural practice, due to the presence of the "prescription" style of recommendations (IMRIE; STREET, 2009; URBANIST ARCHITECTURE, 2021).

e. **Guidelines:** in architecture, refer to the set of policies, rules and procedures promulgated and/or amended by the developer or the local architectural control authority, which shall act as a guide for architectural activities, as well as control and review processes (LAW INSIDER, 2023). Guidelines can also help to preserve the long-term vision and property value of a community, by outlining requirements regarding styles and exterior features, as well as provide a set of good design practices (LAW INSIDER, 2023).

In the international context, guidelines and manuals are common within architecture and engineering organizations in many countries. Often, they also clarify the rules and recommendations given by other reference documents. Hence, guidelines are not mandatory, but instead, can be a reference for practitioners. Table 2 below summarizes reference documents, each definition and application in architectural practice.

DOCUMENT	DEFINITION	APPLICATION
Standards	Publications with technical specifications, requirements and recommendations, developed by international/national organizations, professional and industry associations (DESIGNING BUILDINGS, 2022)	Depends on the country
Rating systems	Systems that measure levels of performance, in order to create ecofriendly projects (GRIFFITH UNIVERSITY LIBRARY GUIDES, 2023)	Non-mandatory
Building and urban codes	Requirements for how architecture and urban planning should be designed and constructed, under the view of state and local governments, coordinating the actions of private and public stakeholders (CHOY, 2023; NIST, 2022)	Mandatory
Building regulations	Guarantee buildings' safety for people in or around them, covering technical aspects of construction (URBANIST ARCHITECTURE, 2021)	Mandatory
Guidelines	Guidelines Set of policies, rules and procedures amended by the local architectural control authority, acting as a guidance for architectural activity and use of building and urban codes and regulations (LAW INSIDER, 2023)	

Table 2 Definitions and application of reference documents for architectural practice.

Source: Author (2023).

#### 2.4. Harmonization of requirements and metrics

Information is harmonized in many fields of science, from data analysis to satellite images and biological data. In this context, to harmonize is to coordinate types, levels and sources of information in compatible and comparable categories, in order to allow better comprehension of the gathered data, as well as better analysis and decision-making (CHENG et al., 2024).

As in other fields of study, in daylighting, the lack of consensus and harmonization makes it difficult to communicate and compare the parameters and goals of daylighting projects. Even if the aim is not to prescribe exactly the best parameter values internationally — since the climatic differences make impossible to have a single recommendation — harmonized requirements and metrics could optimize the use of those criteria in a global scale, reducing the number of different criteria used and the uncertainties of which requirements and metrics to use during architectural practice (SIMAIKA et al., 2024). In the same way, with daylight requirements, the harmonization could then lead to a greater diffusion of requirements, favouring favour its coherent and cohesive incorporation into reference documents, as well as provide better guidance to the elaboration of design strategies — bringing benefits for designers, policymakers, and managers in the built space and design practice.

There are various ways to harmonize data. Harmonization can be done after the information is collected — called retrospective, ex-post or output harmonization — or previously to the data collection — prospective, ex-ante or input harmonization (CHENG et al., 2024). Harmonization procedures can be applied not only to group similar terminologies and concepts with the same results or meanings, but also to show that different methods can provide measures, ranges and parameters regarding the same variables, for example (BAKX et al., 2019; CHENG et al., 2024). Still according to Cheng et al. (2024), at least three dimensions can be involved in harmonizing information:

• Syntax: where the information to be harmonized come in very diverse technical formats, as .csv, HTML and others. This type requires more processing before the harmonization action itself;

- Structure: where the variables can relate with each other among a certain amount of information collected, whether this information is organized (through tables, data sheets, boards) or not (analysis of primary documents, images);
- Semantics: where it is necessary a closer evaluation of the meanings of words, in order to group different names and terms that express the same concepts even though those concepts may suffer variation in parameter values, for example.

Among the main gains involved in the harmonization process are the robustness of the combined data available for further analysis, the wider application of certain information or results, the possible increase the reliability in the use of methods and metrics grouped by similarity, the improvement in information quality, as well as allow access to general information that would not be available otherwise (CHENG et al., 2024).

As possible losses, sometimes the harmonization may make researchers lose sight of what it is indeed being evaluated, cause the loss of conceptual diversity, less comparability inside the grouping, low visibility of social contexts and cultural backgrounds (CHENG et al., 2024). Thus, harmonization systems and classifications can be more strict — where only identical concepts or words are grouped — or more flexible — when some variation is allowed (CHENG et al., 2024). This, essentially, depends on the variables under evaluation and on the goals of the research.

Due to their specificity, the act to harmonize information regarding a single subject is relatively easier, since this process includes using terms most widely known or that describe more accurately the topics, concerning the mathematical or methodological approach (BAKX et al., 2019; CHENG et al., 2024), as well as architectural or urban meaning, for example. This is the particular case of this work, that approaches the feasibility and possibilities of harmonization of daylight requirements. The goal is to find a way to group and classify requirements and metrics based on the similarity of their application and meanings, which makes it a harmonization based on *semantics*, with a retrospective process, as proposed by Cheng et al. (2024).

Considering the positive and negative points, on the contrary to what it may seem initially, harmonization processes do not mean that groups, classification or datasets are complete or totally homogenic. The harmonized data has its flaws and limits, and needs constant evaluation and reviewing. That is, as a product of a wider set of information, harmonized data are a simplified version of those originally collected. This demands, from further researchers or professionals that intend to work with the harmonized data a careful analysis, in order not to have superficial or inaccurate results (CHENG et al., 2024).

It is not the goal of this research to fully exhaust the theme of harmonization of daylight requirements and metrics, since there are many possible points of view and categories that could be explored. Nevertheless, it will be a significant contribution in order to organize a collection of the available information about daylight requirements and metrics in a global scale, as well as provide recommendations and pathways to harmonization strategies.

# 3. Method

# **3.1.Methodological path**

In order to comply with the aims of this research, the following steps will be fulfilled in this work.

a. **Systematic literature review**: analysis of scientific about daylight requirements, to deepen the comprehension of their evolution and use;

b. Collection of primary documents: collection of Standards, Rating Systems, Regulations, Building and Urban Codes, Guidelines from various countries, to verify how and which daylight requirements are used, their commonalities, overlaps, and gaps;
c. Survey application: survey sent to practitioners and specialists to collect information about most used daylight metrics, requirements and reference documents;

d. **Analysis and discussion of results**: cross analysis of the literature findings and the collected documents, through a climatic point of view;

e. **Identification of possible strategies for harmonization**: identification of opportunities and recommendations to support future harmonization of daylight requirements in different types of reference documents.

## **3.2.Systematic Literature Review**

The first step to support the theoretical framework for this research was a Systematic Literature Review (SLR). SLRs are commonly "used to map, find, critically evaluate, consolidate and assemble the results of relevant primary studies (...), as well as identify gaps to be filled, leading to a coherent report or a summary" (DRESCH; LACERDA; ANTUNES JR, 2015, p. 141–142). The method follows a strict replicable structure, in search of information free of biases (DRESCH; LACERDA; ANTUNES JR, 2015). Hence, searches were carried out through databases to find relevant papers to the scope of this research. Furthermore, authors advise that is also effective to a systematic review to search the bibliography of the found papers (KUGLEY et al., 2017). Thus, this step was also done in this research. In the following items, search steps and selection of results are detailed.

The search was conducted through three main databases: Scopus, Web of Science and Google Scholar, choosing mainly articles published in scientific journals from 2015 to 2022. Search strategies were defined according to guidelines from Kugley et al. (2015). The first

criterion to select papers was free access, whether it was open or the institutional access. Only in Google Scholar, keywords were translated to Brazilian Portuguese, in order to find related articles in this language.

Beyond the 41 papers found in the search databases, 16 articles were added to this SLR: 6 were recommended as references by CIE TC 3-61 members, and the remaining 10 were found through a search in found articles' references. Several of the 16 new papers were published before the estimated time frame, nevertheless, there were included due to their great relevance to the theme. Therefore, 57 papers were selected (Table 3).

STRINGS	DATABASES/KEYWORDS	RESULTS	SELECTEI
1st	Scopus/Web of Science (TITLE-ABS-KEY)	21	14
Ist	"daylight metrics" AND "standards"	21	
<b>3</b> J	Scopus/Web of Science (TITLE-ABS-KEY)	0	0
2nd	"daylight metrics" AND "rating systems"	0	
21	Scopus/Web of Science (TITLE-ABS-KEY)	1	1
3rd	"daylight metrics" AND "certification systems"	1	1
441.	Scopus/Web of Science (TITLE-ABS-KEY)	11	0
4th	"daylight" AND "building certifications"	11	8
541.	Scopus/Web of Science (TITLE-ABS-KEY)	2	1
5th	"daylight" AND "building guidelines"	2	1
(4)	Scopus/Web of Science (TITLE-ABS-KEY)	6	6
6th	"daylight criteria"	6	6
<b>2</b> 41	Scopus/Web of Science (TITLE-ABS-KEY)	0	0
7th	"daylight metrics" AND "urban codes"	0	
0/1	Google Scholar	1.1	2
8th	"métricas de iluminação natural"	11	
041	Scopus/Web of Science (TITLE-ABS-KEY)	2	1
9th	"daylight requirements" AND "urban codes"	2	
1041	Scopus/Web of Science (TITLE-ABS-KEY)	10	5
10th	"daylight requirements" AND "standards"	10	
1141	Scopus/Web of Science (TITLE-ABS-KEY)	0	0
11th	"daylight requirements" AND "building certifications"	0	
10/1	Scopus/Web of Science (TITLE-ABS-KEY)	0	0
12th	"daylight requirements" AND "rating systems"	0	
1241	Scopus/Web of Science (TITLE-ABS-KEY)	0	0
13th	"daylight requirements" AND "building guidelines"	0	
1.441	Scopus/Web of Science (TITLE-ABS-KEY)	2	2
14th	"daylight requirements" AND "building regulations"	3	
1	Scopus/Web of Science (TITLE-ABS-KEY)	2	1
15th	"daylight metrics" AND "building regulations"	2	
	PAPERS FOUND IN DATABASES	69	41
	<b>REFERENCES/RECOMMENDED BY TC 3-61</b>	16	16
	TOTAL		57

Table 3 Summary of search strings and databases.

Source: Author (2023).

Then, the 57 articles' abstracts and keywords were read for a second filtering. Based on that, articles were classified according to their adhesion to the theme: low adhesion were those focused on case studies, that barely touch the main theme; medium adhesion were the articles that address the theoretical basis of daylight metrics, although they do not focus on them in the main analysis; at last, the high adhesion articles were those discussing metrics in theoretical basis as well as in method, discussion, and results. After the second filtering, 36 articles with medium and high adhesion were selected for full reading (Table 4).

QUANTITY	
23	
13	
21	
57	
36	
	<b>23</b> <b>13</b> 21 57

Source: Author (2023).

After the SRL, more articles were gradually added to the consulted literature. The articles were found through further references, recommendations of specialists and non-systematized searches. That way, 36 other articles were added, reaching the total of 72 articles consulted in this research.

## 3.3. Collection of primary documents

The first primary documents collection was made through CIE TC 3-61 collaboration platform, in CIE's website, sent by TC 3-61 members from December/2022 to April/2023. The documents received (full or summaries) approach daylight requirements mostly known and used, but also requirements related with lighting in general, energy efficiency, architecture, urbanism, that in some way mention or have any requirement for daylight and daylighting. Also, were collected some reference documents approaching the non-visual effects of daylight — even though it is a very new research field, it is important to register and follow up the evolution of non-visual effects metrics and parameters in reference documents. The First Results Report was produced in May 2023.

The second collection campaign started in May/2023 and went until July/2024, through a survey sent to specialists in daylight. The survey, properly described on a following topic, aided to widen the representation of different climates and countries.

In both campaigns, 137 documents were found and received from 36 countries: from Europe (22 countries, 73 documents), North America (2 countries, 17 documents), South America (4 countries, 28 documents), Asia (4 countries, 9 documents), Oceania (2 countries, 5 documents), Africa (2 countries, 4 documents) and 1 International Rating System. Regarding non-visual effects, were found 3 Standards (1 European, 1 Brazilian and 1 American), 2 Rating Systems (1 from USA and 1 from Singapore) and 1 Guideline (USA). Table 5 summarizes the documents received from December 2022 to June 2024.

VISUAL EFFECT	TS
TYPE OF DOCUMENT	QUANTITY
Standards	39
Guidelines	12
Rating systems	24
Building and Urban Codes/Regulations	62
TOTAL	137
NON-VISUAL EFFE	CTS
TYPE OF DOCUMENT	QUANTITY
Standards	3
Guidelines	1
Rating systems	2
Building and Urban Codes/Regulations	0
TOTAL	6

Table 5 Primary documents collected from Dec/2022 to Jul/2024.

Source: Author (2023).

The following figures display the geographical distribution of the found articles (Figure 2) and primary documents found (Figure 3). In the SLR, noticeably, there is a concentration in Europe (24), Asia (12) and North America (7). Only 12 papers were found in Latin America (4), Africa (4) and Oceania (2). Researchers from different countries developed articles about daylight requirements together in some cases; hence, numbers overlap. The European great representativity remains, while Nort and South America, Asia and Oceania have also documents found. Africa keeps under represented, as there were only two documents received from a single African country. From Figures 2 and 3, it is possible to infer that the results of the SLR and the primary documents from the first collection campaign mostly overlap, even though the articles have more representativity than the primary documents. The second collection, though, provided better representativity from other continents: after that, all continents are represented by at least two countries.

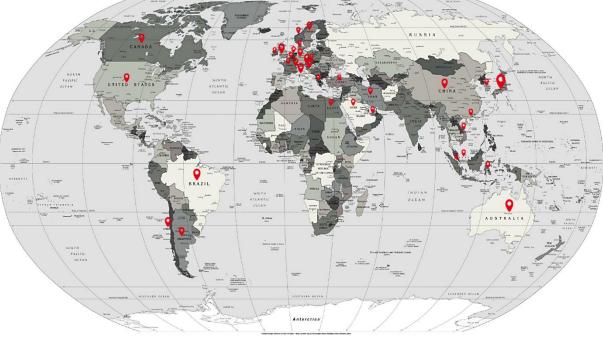
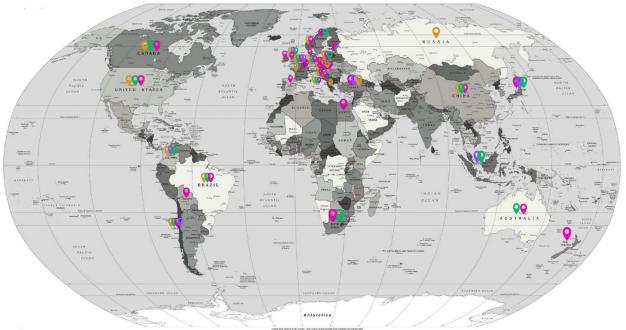


Figure 2 Geographical distribution of the found articles during the systematic literature review.

Source: Author (2022).

Figure 3 Geographical distribution of the 137 primary documents collected, per type of documents.



STANDARDS (39) RATING SYSTEMS (24) BUILDING CODES / REGULATIONS (62) GUIDELINES (12) Source: Author (2024).

Figure 4 displays the distribution of documents according to visual and non-visual effects. The documents that have recommendations about non-visual effects are non-mandatory and come from North American (USA/Canada), South American (Brazil), European and Asian (Singapore).

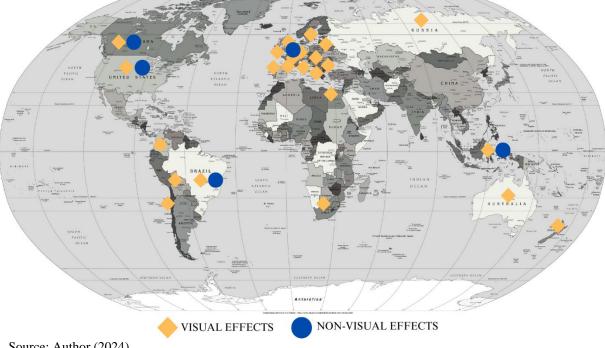


Figure 4 Distribution of found documents regarding visual and non-visual effects of daylight.

Source: Author (2024).

## **3.4.**Survey with CIE specialists

The survey was elaborated with the aim to gather information about reference documents to comprehend which are the ones mostly used by practitioners in their countries, how many and which of those are mandatory, and how they concern daylight directly or indirectly, as well as other architectural parameters, in order to find possible pathways to the harmonization of requirements in a worldwide scale. The questions had as basis the first collection of documents made on the context of TC 3-61 (CIE; TC 3-61, 2021), whose analysis left gaps about the reference documents, specially concerning their obligatoriness and representation from more countries outside Europe.

Additionally, the survey allowed responders to send the documents they understand being essential during architectural practice — as a brief summary or the entire document. The possibility to send documents provides more representativity — since there was a significant gap during systematic literature review and the first document collection campaign. In both cases, European documents were the most well represented, with some representation from Asia, Americas, and Oceania. Africa was under represented in both situations, with only a few articles and documents found from African countries.

Before the questions of the survey, the basic definitions of each document considered in this research were presented, in order to clarify the questions and to make understandable which reference documents should be considered by the respondents. The definitions were given such as in Table 2. The questions were structured as follows (CIE; TC 3-61, 2023) and the complete survey can be seen in Annex I.

1. Are there Daylighting Standards in your country? What are the daylight requirements in it/them? Could you share some of these documents? If not, please describe briefly.

2. What is/are the most used Rating System(s) in your country? What are the daylight requirements in it/them? Could you share some of these documents? If not, please describe briefly.

3. What are daylight requirements in Building and urban Codes and Regulations in your country? (examples are window wall ratio WWR, window floor ratio WFR, sky view factor, height to width/aspect ratio, street width or average building height). Could you share some of these documents? If not, please describe briefly.

4. Are there Guidelines for daylight in your country? What are the requirements in it/them?

5. Which of these documents are mandatory for architectural and urbanism practice in your country?

- () Standards
- () Building and urban Codes/Regulations
- () Rating Systems
- () Guidelines
- () Others. Please specify.

The survey was sent to CIE Division 3 members through the official Commission Platform and answers were sent by respondents by e-mail. Also, in order to reach more representation from different countries, the survey was also sent to PLEA (Passive and Low Energy Architecture) specialists and fellow researchers within partner Universities. Even though there are 35 Division 3 National Representatives of CIE, from various countries, the survey has received 15 answers, including those from specialists outside of TC 3-61. This evidences a participation rate of about 42% on the survey.

# **3.5.** Analysis of primary documents

The primary documents collected for this research will be analysed according to several criteria:

- type of documents and their obligatoriness: mandatory, non-mandatory, partially mandatory (when for some situations or specific typologies the document is mandatory);
- the kind of requirement each document presents: daylight provision, views, glare, sunlight, non-visual effects;
- the occurrence (number) of metrics in each document: for each document, each metric was counted once, in order to register the occurrence not the repetition. This was necessary because some of the metrics are repeated many times in the same document, for different building typologies, for example;
- types of metrics: as in static, dynamic, geometric, etc;

Firstly, in chapter 4, the total amount of documents found are summarized and quantified. Then, in section 4.1, there is an overview of the documents found, their application in the countries of origin, followed by comments on the requirements found in each type of document. Each section has a table summarizing all requirements found, with metrics and parameters, also quantifying the occurrence — i.e., the main metrics found — according to the aims and the types of documents. In section 4.2, there is a crossover of results, which combines the overview provided by the literature review, with the information found in reference documents.

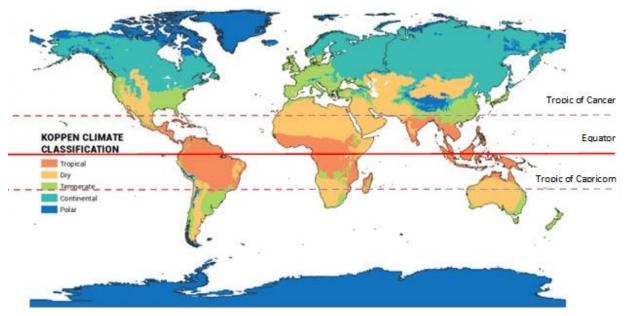
In topic 4.3, daylight requirements are assessed from the climatic point of view, in an attempt to identify which ones are most suitable for different climates and why, possibly along with the parameters (AMORIM; PINHEIRO, 2024). The analyses complement each other in the comprehension of the various "layers" involved in daylighting, how the climate

differences, as well as the obligatoriness and forms of application of reference documents in the daily activities, influence requirements.

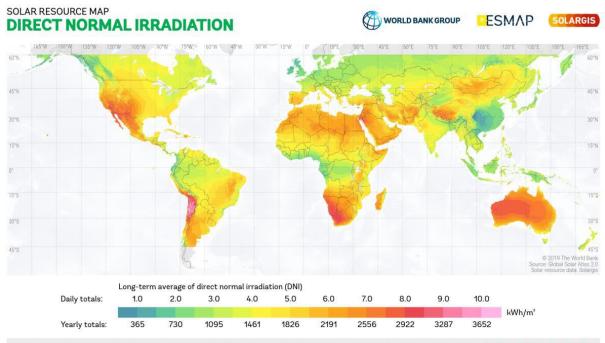
The climatic focus considers the occurrence of metrics based on Koppen climate classification and geographical location — according to the Tropics of Cancer and Capricorn. For this division, the five categories of Koppen are considered: Temperate, Continental and Polar were grouped in the "predominantly cold climates", while Tropical and Dry were grouped as "predominantly warm climates" (EARTHHOW, 2023).

Also, the classification of Sunbelt Regions is considered, defined as the countries within the latitudes 40°N and 40°S, which have the highest levels of solar radiation per year on the planet. In these regions, the climates are hot-humid and hot-arid. So, in this approach, all regions between the Tropic lines are considered "predominantly warm" (DEVINENI et al., 2015; EARTHHOW, 2023; GURTNER et al., 2023a; JAKOB, 2020). The Koppen climate classification used in this research is illustrated by Figure 5, while Figure 6 shows the Sunbelt regions, with the direct normal sunlight irradiation.

Figure 5 Koppen climate classification, showing "predominantly warm" climates — tropical and dry, which are the ones within and close to the Tropics.



Source: EARTHHOW, 2023.



**Figure 6** Sunbelt regions, defining the areas of the globe with higher levels of solar irradiation, mainly within tropical and dry climates.

Based on Figures 5 and 6, it is possible to comprehend that both Koppen and Sunbelt Regions classifications demonstrate basically the same regions as hot-humid and hot-arid with the higher solar incidence, on global scale. Thus, a combination of these two classifications is used in this research (Figure 7), to allow a further understanding of how daylight requirements and metrics are used, according to climates and the solar incidence, in different places and find occasional patterns that match those climatic specificities. The climate distribution and the sunbelt regions are rather simplified, since those divisions are rather irregular in literature.

The darker red hatch on the map of Figure 7 highlights the higher solar incidence in tropical climates near the Equator Line, where warmer climates on the globe are found. The clearer red hatches contiguous to the darker one highlight the dry and temperate climates, also with a high solar incidence — even though less than the central region of the globe. The green areas on the map are the Temperate climates, with an intermediate solar radiation amount; the blue hatches express the Continental climate and the grey areas are the Polar climates, both receiving the less amount of solar incidence on the planet.

This map is published by the World Bank Group, funded by ESMAP, and prepared by Solargis. For more information and terms of use, please visit http://globalsolaratlas.info. Source: (GURTNER et al., 2023b).

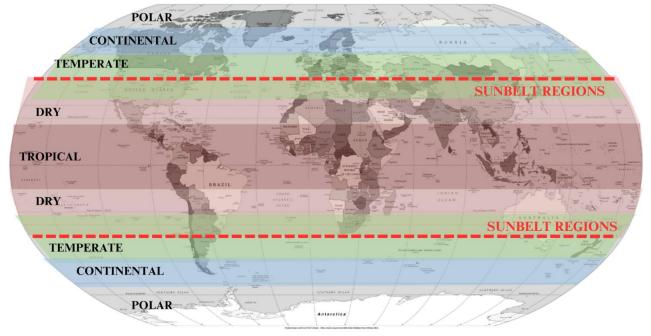


Figure 7 Koppen climate classification and Sunbelt Regions reunited, in a simplified scheme.

Source: Author, adapted from EarthHow (2020) and Gurtner et al. (2023b).

Further on, topic 4.4 has the analysis combining the results of the SLR, documents collection and survey. The aim is to verify which requirements and metrics appear in literature, which are most frequent in documents and if these groups present similar or different tendencies. These tendencies will be important to verify possible pathways to harmonization. The crossed analysis takes into account a wide worksheet with all documents collected, specifying the occurrence of metrics, as well as the representation of documents by countries and continents.

## **3.6.** Harmonization strategies

In order to verify the feasibility of harmonization of requirements and metrics, all the criteria found in documents will be listed, accounted according to occurrence in documents and grouped following the main aspect of the requirement. Requirements will be explored in each document, including concepts, metrics and their parameter values. That way, the intention is to elaborate a scheme to subsidize harmonization based on semantics, which guarantees a rather flexible classification, since it allows some variations in concepts or methods, but with the same core meaning to requirements and metrics (BAKX et al., 2019; CHENG et al., 2024).

The goal is to facilitate a conceptual and technical interpretation of daylight requirements and metrics, with a categorization scheme based on which aspects of daylight performance are measured or to which architectural/urban element they are related to — i.e., building or urban aspects, design, performance, etc (AMORIM; PINHEIRO, 2024). As the demand for harmonization is taken in this research as a premise to help professionals to design using daylight, all methodological steps are focused on a classification that gives some contouring to a harmonized system. Also, a careful classification process is necessary for better comprehension of daylight aspects by professionals, government institutions and stakeholders of building construction (BAKX et al., 2019; CHENG et al., 2024).

That way, daylight requirements and metrics will be categorized in groups that combine their semantics (CHENG et al., 2024), which facilitates the understanding of daylighting aspects involved, while demonstrates directions to make daylight concepts closer to daily architectural practice (AMORIM; PINHEIRO, 2024).

# 4. Documents collected: analysis and discussion

The collected documents — standards, rating systems, guidelines, regulations, building and urban codes — are analysed in this section, approaching their contents regarding daylight and application in each country. Document received were from 22 countries in Europe, 2 in North America, 4 in South America, 4 in Asia, 2 from Oceania and 2 from Africa, with a total of 137 documents, as summarized in Table 6.

DOCUMENT	COUNTRY	QUANTITY
	Europe	11
	Italy	3
	UK	2
	Germany	1
	Netherlands	1
	Slovenia	1
	Czech Republic	2
	Austria	1
STANDARDS	France	1
SIANDAKDS	Slovakia	1
	Estonia	1
	Brazil	3
	Chile	1
	Colombia	2
	USA	4
	China	1
	Russia	2
	South Africa	1
	UK	3
	Netherlands	1
	Estonia	1
	Turkey	1
GUIDELINES	Singapore	1
	Japan	1
	USA	1
	Chile	2
	Colombia	1
	International	1
	UK	2
<b>RATING SYSTEMS</b>	Italy	1
	Sweden	1
	Germany	1

 Table 6 Primary documents collected, distributed by country/continent of origin.

DOCUMENT (cont.)	COUNTRY (cont.)	QUANTITY (cont.)
	France	3
	Spain	1
	USA	3
	Canada	1
	Australia	1
RATING SYSTEMS	Colombia	1
	Brazil	3
	Chile	2
	Japan	1
	China	1
	South Africa	1
	Italy	9
	UK	2
	Netherlands	1
	Norway	1
	Poland	1
	Austria	1
	Belgium	1
	Croatia	1
	Hungary	1
	Denmark	1
	France	4
	Germany	1
	Slovenia	1
	Sweden	1
<b>BUILDING AND</b>	Czech Republic	1
URBAN CODES/	Estonia	1
REGULATIONS	Slovakia	2
	Spain	1
	Ireland	1
	Turkey	1
	USA	5
	Canada	3
	Brazil	10
	Chile	1
	Bolivia	2
	Australia	1
	New Zealand	3
	China	1
	Japan	1
	Egypt	2
ТОТ		137

(Cont. Table 6) Primary documents collected, distributed by country/continent of origin.

Source: AMORIM; PINHEIRO (2024).

The highest quantity of documents is on the category of Building and Urban Codes/Regulations. Some countries, as Italy and Brazil, have a large representation with numerous documents, portraying different regional situations. France and USA also have documents from different regions and with recommendations to various building typologies. Standards is the second larger category, followed by Rating Systems and lastly, Guidelines.

## 4.1.Use and evolution of daylight requirements in primary documents

The primary documents analysed were received in their original versions or in summaries, and are divided as the beforementioned standards, guidelines, rating systems, regulations, and building and urban codes. Then, each document was analysed approaching the daylight requirements.

## 4.1.1. Standards

Standards analysed came from Europe (19), with representativity from Asia (3), North America (5) and South America (6) and Africa (1). The standards analysed were the ones listed in Table 7, and a description of each one follows.

**Table 7** Standards received and analysed in this research.

TITLE / COUNTRY	REFERENCE
UNI 10840:2007 – Light and lighting – Educational buildings (Italy)	(UNI, 2007)
UNI/PdR 13.1:2019 Environmental sustainability of construction works (Italy)	(UNI, 2019)
UNI/PdR 77:2020 – Guidelines for computerized calculation for the determination of LENI (Italy)	(UNI, 2020)
BS 8206-2/2008: Code of practice for daylighting (UK)	(BSI, 2008)
TSG-1-004:2010 – Efficient use of energy (Slovenia)	(REPUBLIKE SLOVENIJE, 2022)
CIE S 026/E:2018: system for Metrology of Optical Radiation for ipRGC-Influenced Responses to Light (Europe)	(CIE, 2018)
ISO/CIE DIS 8995-1:2023 – Light and Lighting – Lighting for Workplaces. Part 1: Indoors	(ISO; CIE, 2023)
LM 83-2012: Approved Method - IES Spatial Daylight Autonomy (sDA) and Annual Sunlight Exposure (ASE) (USA, Canada)	(IES, 2012)
LM 83-2023: Approved Method - IES Spatial Daylight Autonomy (sDA) and Annual Sunlight Exposure (ASE) (USA, Canada)	(IES, 2023a)
IES RP-46-2023: Supporting the Physiological and Behavioral Effects of Lighting in Interior Daytime Environments (USA)	(IES, 2023b)
ANSI/IES LP-3-20/2020: Lighting Practice – Designing and Specifying Daylighting for Buildings (USA)	(IES, 2020)

(Cont. Table 7) Standards received and analysed in this research.

TITLE / COUNTRY (cont.)	<b>REFERENCE</b> (cont).
ANSI/ASHRAE/IES Standard 90.1-2022: Energy Standard for Sites and Buildings Except Low-Rise Residential Buildings (USA)	(ANSI; ASHRAE; IES, 2022)
EN 15193-1/2017: Energy Performance of Buildings – Energy Requirements for Lighting (Europe)	(CEN, 2017)
EN 17037/2018: Daylight of Buildings (Europe)	(CEN, 2018)
BS ISO 19454:2019 – Building Environment Design – Indoor Environment – Daylight opening design for sustainability principles in visual environment (Europe)	(BSI; ISO, 2019)
The Hague sunlight norm (The Netherlands)	(THE NETHERLANDS, [s.d.])
EN 12464-1: Light and Lighting - Lighting of Indoor Work Places (Europe)	(CEN, 2011a)
EN 410 – Glass in buildings – Determination of luminous and solar characteristics of glazing (Europe)	(CEN, 2011b)
EN 14500 and EN 14501 – Blinds and shutters – Thermal and visual comfort – Performance characteristics and classification (Europe)	(CEN, 2021a)
EN 16798-1 & CEN 16798-2 – Energy performance of buildings – Ventilation for buildings (Europe)	(CEN, 2019)
NF X35-103 – Ergonomics – Ergonomic Principles for Workplace Lighting (France)	(CEN, 2013)
ČSN 73 4301:2004 – Residential buildings (Residential Buildings) (Czech Republic)	(DARULA; CHRISTOFFERSEN; MALIKOVA, 2015)
EVS 894:2008+A1:2010 – Lighting for residential and office premises (Estonia)	(DARULA; CHRISTOFFERSEN; MALIKOVA, 2015)
STN 73 4301:2005 Dwellings buildings (Slovakia)	(DARULA; CHRISTOFFERSEN; MALIKOVA, 2015)
Technical Regulation of Lighting and Public Lighting (RETILAP) (Colombia)	(REPUBLICA DE COLOMBIA, 2010
Colombian Technical Standard (NTC) 4595 - Planning and design of school facilities and environments (Colombia)	(REPUBLICA DE COLOMBIA, 2020
ABNT NBR 15.215:2023 – Daylighting (Brazil)	(ABNT, 2024)
ABNT NBR 15.575:2013 – Building Performance Standard (under revision) (Brazil)	(ABNT, 2013a)
NBR ISO CIE 8995:2013 – Lighting in office spaces" (Brazil)	(ABNT, 2013b)
Standardized terms of reference with energy efficiency parameters and environmental comfort () – TDRe (Chile)	(GOBIERNO DE CHILE, 2016)
Standard for daylighting design of buildings GB 50033 (China)	(MOHURD, 2013)
SP 23.102.2003 – Natural Lighting of Residential and Public Buildings (Russia)	(NIISF RAASN; FSUE CNS, 2003)
SP 52.13330.2016 – Daylighting and Artificial Lighting (Russia)	(NIISF RAASN; LLC CERES- EXPERT, 2016)
South African National Standard - The application of the National Building Regulations Part O: Lighting and ventilation (SANS10400-O) (South Africa)	(SOUTH AFRICAN BUREAU OF STANDARDS, 2011a)

Source: AMORIM; PINHEIRO (2024).

"UNI 10840:2007 – Light and lighting – Educational buildings" (**Italy**) approaches specifically educational facilities, proposing the use of Daylight Factor (DF) as metric, similar to the "Circolare Ministeriale Lavori pubblici n. 3151, May 22 1967", an Italian law (UNI, 2007). "UNI/PdR 13.1:2019 – Environmental sustainability of construction works", also **Italian**, specifies criteria for the assessment of the environmental sustainability of nonresidential buildings and their external relevant areas, with a view to their classification through the award of a performance score. The document calculates the performance score of non-residential buildings, newly built or undergoing major renovations, involving not the individual unit, but the entire building (UNI, 2019).

"BS 8206-2/2008: Code of practice for daylighting" (United Kingdom) uses Average Daylight Factor (DF<sub>avg</sub>) as main daylight requirement. In some domestic interiors, DF<sub>avg</sub> values vary (BSI, 2008). Also current in UK and all Europe, "ISO 19454:2019 – Building Environment Design – Indoor Environment – Daylight opening design for sustainability principles in visual environment" does not display requirements as usually found in this research. Instead, it sets a range of design criteria that favours daylighting in built environment, with no metrics or value parameters recommended. In this case, the requirements are "Extent of Sunlight", "View to exterior", "Daylight Opening to the Wall/Floor Area", "Appropriate level of indoor daylight" and "Daylight control systems". Depending on the building type, the criteria of each requirement vary (BSI; ISO, 2019).

"TSG-1-004:2010 – Efficient use of energy" (**Slovenia**), which states that the "collecting area' (the roof and the facade) of a building is exposed to sun's rays 1m above the ground should provide a quantity of hours of exposure of at least 2h on December 21st; at least 4h on the equinoxes; and at least 6h on June 21st — similar to a common requirement called Exposure to Sunlight (REPUBLIKE SLOVENIJE, 2022).

"LM 83" in a standard from the **United States of America** (USA) that originally developed back in 2012 the method to calculate and assess spaces through Spatial Daylight Autonomy (sDA) and Annual Sunlight Exposure (ASE) (IES, 2012). LM 83 has been revised, and the new version was recently published by the Illumination Engineering Society of North America (IESNA). Comparing both versions, LM 83:2023 included a new parameter: in spaces where are performed less critical visual tasks, sDA can reach lower a lower value. ASE, in LM 83:2023 version, is reported through gross ASE, that considers all image-preserving glazing; and net ASE, which considers only the image-preserving glazing areas that do not apply an automated daylight management. The threshold value of ASE, though, is still the same as in the 2012 version (IES, 2023a). In **Canada**, LM 83 in adopted, just as in the United States.

Also from the USA, "ANSI/IES LP-3-20/2020: Lighting Practice – Designing and Specifying Daylighting for Buildings" has as requirements several static and dynamic metrics, as well as geometry-based metrics: DF, DA, sDA, UDI, DGP, DGI, ASE, WWR, WFR, shadowing angles, VLT. The recommendations aim to guide professionals through the project phases (IES, 2020). "ANSI/ASHRAE/IES Standard 90.1-2022: Energy Standard for Sites and Buildings Except Low-Rise Residential Buildings" focus on metrics regarding fenestration in buildings, such as WWR, skylight fenestration areas and VLT of glazing (ANSI; ASHRAE; IES, 2022).

"EN 15193-1/2017" is also a standard adopted by **European** countries in general. LENI takes into account the daylight contribution through DF, Daylight Supply Factor ( $F_{D,S}$ ) and Daylight Dependency Factor ( $F_D$ ).  $F_{D,S}$  and  $F_D$  depend on location, latitude, sky conditions, building geometry and façade/openings orientation (UNI, 2017). Hence, as both are also linked to DF, do not have a single recommended value, but instead EN 15193-1/2017 displays a series of values in tables to enable LENI calculations.

Also adopted by mostly of **European** countries, "ISO/CIE DIS 8995-1:2023 Light and Lighting – Lighting for Workplaces. Part 1: Indoors" (ISO; CIE, 2023)specifies lighting requirements for humans in indoor work places, focusing on visual comfort, performance and safety on work spaces. As metrics, ISO/CIE 8995-1:2023 establishes surface reflectances, maintained illuminances, DGP and colour rendering (Ra).

"EN 17037:2018" is a standard that applies to all **European** countries (CEN, 2018). Daylight Provision, Assessment of views out, Exposure to Sunlight and Glare are the requirements on EN 17037. As metrics, Target Illuminance ( $E_T$ ) regards the illuminance level achieved across a fraction of the reference plane within a space for at least half of the daylit hours, from a vertical or an inclined opening. Minimum Target Illuminance ( $E_{Tmin}$ ) refers to minimum visibility and uniformity of daylight in spaces. Regarding Assessment of Views Out, the metrics — Horizontal Sight Angle, Layers, Distance — have the aim to evaluate the permanent interactions between occupants and external environment. Exposure to Sunlight is important in winter seasons of cold climates, while Glare Control assesses, through DGP, the occurrence and tolerance of possible glare within occupants of a room.

"EN 12464-1: Light and Lighting – Lighting of Indoor Work Places" is also a **European** Standard, that has DF as the only requirement regarding daylight, defining as parameter at least 1% (CEN, 2011a). Other several standards valid for **Europe** were received, such as: "EN 410 – Glass in building – Determination of luminous and solar characteristics of glazing" (CEN, 2011b); "EN 14500 and EN 14501 – Blinds and shutters – Thermal and visual comfort – Performance characteristics and classification" (CEN, 2021a); "EN 16798-1 & CEN 16798-2 – Energy performance of buildings – Ventilation for buildings" (CEN, 2019). Most of these standards require daylight indoors, but do not set minimum or maximum values to comply. "EN 16798-1 & CEN 16798-2" uses DF values, calculated according to geometric and glazing properties of the openings.

**European** "ISO 19454:2019 – Building Environment Design – Indoor Environment – Daylight Opening Design" (BSI; ISO, 2019) is focused on openings, defining a series of requirements to guide design, such as: Daylight opening ratio to the wall area of a habitable room; Levels of indoor daylight based on human visual needs and the extent of sunlight; Control of glare caused by daylight, etc. However, the standard does not use any particular metric, which makes the requirements too vague.

Another document from **The Netherlands** is "Haagse bezonningsnorm" (The Hague sunlight norm), which describes Target DF, that predicts a parameter of daylight distribution by time and space; other requirement is the sunlight exposure, defining the minimum sunlight hours a facade must be able to receive in a given period of the year, recommending a quantity of hours per day (THE NETHERLANDS, [s.d.]).

From **France**, "NF X35-103 – Ergonomics – Ergonomic Principles for Workplace Lighting" (CEN, 2013). As some of the European standards, NF X35-103 demands for daylight indoors, without making specific exigences on how to achieve it.

From **Czech Republic**, "ČSN 73 4301:2004 – Obytné budovy (Residential Buildings)" establishes Sunlight Duration as metric to measure the exposure to sunlight in spaces, as well as **Estonian** "EVS 894:2008+A1:2010 – Lighting for residential and office premises" and "STN 73 4301:2005 – Dwellings buildings", from **Slovakia** (DARULA; CHRISTOFFERSEN; MALIKOVA, 2015).

RETILAP (2010), from **Colombia**, contains as requirements several DF values, which vary according to the type of room/building. "NTC 4595" (2020), also from **Colombia**, is a standard focused of educational facilities and has as requirements: DF, referring to values of RETILAP; WFR, according to local climates; and minimum setbacks between openings and plot's boundaries, in order to guarantee access to daylight by not obstructing openings from the outside (REPUBLICA DE COLOMBIA, 2010, 2020).

The new version of "ABNT NBR 15.215:2023 – Daylighting" (**Brazil**) (ABNT, 2024), has similar requirements to EN 17037:2018 – Daylight Provision, Assessment of views out, Exposure to Sunlight and Glare. The parameter values change, though, given the great differences between European and Brazilian climates. "ABNT NBR 15.575:2024 – Building Performance" (**Brazil**) (ABNT, 2013a), also under revision, recommends as requirements the Daylight Target Illuminance — as a metric of daylight provision — and Minimum Illuminance — to provide daylight uniformity to rooms. Both target illuminance and minimum illuminance should be achieved for at least 50% of daylit hours, considering 10 h/day of daylight. These levels have a similar logic to ABNT NBR 15.215:2024 on purpose, due to the intention to harmonize both standards in the best way possible. "NBR ISO CIE 8995:2013 – Lighting in office spaces" (**Brazil**) (ABNT, 2013b), uses DF as metric for daylight in offices.

From **Chile**, "Términos de Referencia Estandarizados con Parámetros de Eficiencia Energética y Confort Ambiental (...) – TDRe" uses both static and dynamic metrics as daylight requirements: there are parameters for DF, DA, sDA, UDI, DGP and luminance levels for different tasks, considering minimum and acceptable levels, as well as energy savings due to the use of daylight indoors (GOBIERNO DE CHILE, 2016).

The **Chinese** "Standard for daylighting design of buildings GB 50033 (2013)" uses as requirements DF, WFR, and Daylight Glare Index (DGI). As for DF, there are several values, corresponding to the various building typologies, from offices to residential, industry, hotels, healthcare, etc. WFR connects the openings' areas to the depth that lighting reaches inside the rooms, by side and roof windows. DGI is a metric related to glare, not common in documents. Similarly to DGP, DGI classifies glare perception from imperceptible to intolerable (MOHURD, 2013).

From **Russia**, "SP 23.102.2003 – Natural Lighting of Residential and Public Buildings" and "SP 52.13330.2016 – Daylighting and Artificial Lighting" use as requirements target DF and WFR, which are interdependent, since WFR values depend directly on the parameters of DF and the illuminance target level (NGUYEN; KORKINA, 2021; NIISF RAASN; FSUE CNS, 2003; NIISF RAASN; LLC CERES-EXPERT, 2016).

The **South African** National Regulations (SANS10400-O) (2011/2012) uses as requirements the minimum light transmittance of glazed areas, even though there are no parameters defined, but instead it recommends that "glazing material or sealant that permits light to pass through but with a degree of obscuration and diffusion". Also, SANS10400-O states WFR parameters, as well as "zones of space" — which are different values of linear distances to allow and estimate the influence of vertical obstructions over windows (SOUTH AFRICAN BUREAU OF STANDARDS, 2011b, 2011a, 2012).

Regarding non-visual effects, the **European** "CIE S 026/E:2018: system for Metrology of Optical Radiation for ipRGC-Influenced Responses to Light" recommends Melanopic Equivalent Daylight Illuminance (mEDI or M-EDI) as main metric, but as it is (CIE, 2018). The **Brazilian** "NBR 15.215-3: Daylighting" defines parameters for three metrics of non-visual effects: Circadian Stimulus (CS), Equivalent Melanopic Lux (EML) and Melanopic Equivalent Daylight Illuminance (mEDI or M-EDI) (ABNT, 2024). The last Standard with recommendations about non-visual effects is the **American** "IES RP-46:2023 – Supporting the physiological and behavioral effects of lighting in interior daytime environments", which uses Melanopic Equivalent Daylight Illuminance (mEDI or M-EDI) as metric (IES, 2023b). The following Table 8 summarizes findings about daylight requirements in the standards received.

CONTINENT	COUNTRY	REQUIREMENTS	METRICS	DOCUMENT
Europe		Daylight Provision	E <sub>T</sub> E <sub>Tmin</sub>	
	_	Assessment of views out	Horizontal Sight Angle Layers Outside distance view	EN 17037: 2018
	Europe	Exposure to Sunlight	Exposure to Sunlight	
		Glare	DGP	
			DF	EN 15193:
		Energy for illumination	F_D,S	2017
			F <sub>D</sub>	,

Table 8 Daylight requirement	present in the standards received.
------------------------------	------------------------------------

CONTINENT (cont.)	COUNTRY (cont.)	REQUIREMENTS (cont.)	METRICS (cont.)	DOCUMENT (cont.)
	· · ·	Non-visual effects	mEDI	CIE S 026/E:201
			VLT	EN 410:2011
		Glazing properties		EN 14500 / 1450
		Access to daylight	DF	(cont.)         CIE S 026/E:2013         EN 410:2011         EN 14500 / 1450         EN 16798-1         CEN 16798-2:201         EN 12464-1:201         ISO/CIE DIS 8999         1:2023         UNI 10840:2007         UNI/PdR 77:2020         NEN-EN         17037:2022         The Hague sunligh         norm         BS 8206-2: 2008         BS ISO         19454:2019         NF X35-103:2013
		Outside views		-
			DF	(cont.)           CIE S 026/E:2013           EN 410:2011           EN 14500 / 1450           EN 16798-1           CEN 16798-2:201           EN 12464-1:201           EN 12464-1:201           ISO/CIE DIS 8992           1:2023           UNI 10840:2007           UNI/PdR 77:2022           The Hague sunliginorm           BS 8206-2: 2008           BS 1SO           19454:2019           SSN 73           4301:2004           EVS 894:2008+           A1:2010
	Europe	Luminance distribution	Wall, floor and ceiling reflectance and mantained illuminance	
		Illuminance	Ēm	
		Glare	DGP	
		Colour rendering	Ra	-
		Daylight	Ка	<ul> <li>CEN 16798-2:201 EN 12464-1:2011</li> <li>ISO/CIE DIS 8999 1:2023</li> <li>UNI 10840:2007</li> <li>UNI/PdR 77:2020</li> <li>NEN-EN 17037:2022</li> <li>The Hague sunligh norm</li> <li>BS 8206-2: 2008</li> <li>BS ISO 19454:2019</li> <li>NF X35-103:2013</li> <li>TSG-1-004: 2010</li> <li>ČSN 73</li> </ul>
		General criteria for		
	Italy	electric lighting and daylighting	DF	UNI 10840:200
		Energy for illumination	F <sub>D,S</sub> F <sub>D</sub>	- UNI/PdR 77:202
	The	Daylight Provision	Target DF Target DF	17037:2022
	Netherlands	Sunlight exposure	Target daily sunlight hours on a façade	The Hague sunlig
Furono		Daylight Provision	$\mathrm{DF}_{\mathrm{avg}}$	BS 8206-2: 200
Europe		Daylight opening ratio to wall area		EN 14500 / 14501 EN 16798-1 CEN 16798-2:201 EN 12464-1:2011 ISO/CIE DIS 8995 1:2023 UNI 10840:2007 UNI/PdR 77:2020 NEN-EN 17037:2022 The Hague sunligh norm BS 8206-2: 2008 BS 8206-2: 2008 BS 8206-2: 2008 NF X35-103:2013 NF X35-103:2013 TSG-1-004: 2010 ČSN 73 4301:2004 EVS 894:2008+
		Daylight opening ratio to floor area		
	UK	Levels of indoor daylight		
		Quality of views to exterior		
		Control of glare caused by daylight		_
		Daylight control systems		
	France	Access to daylight Outside views		NF X35-103:2013
	Slovenia	Energy efficiency of buildings	FDS <sub>T</sub> (DFavg)	TSG-1-004: 2010
		Exposure to sunlight	Exposure to sunlight	
	Czech Republic	Sunlight Duration	SD	
	Estonia	Sunlight Duration	SD	A1:2010
	Slovakia	Sunlight Duration	SD	4301:2005
		Exploitation of daylight	CLD / DF	RETILAP (2010)
South	Colombia	Visual Comfort	CLD / DF WFR	NTC 4595 (2020)
America	Brazil	Daylight Provision	Minimum setback E <sub>T</sub>	
		,	$E_{Tmin}$	15.215:2023

(Cont. Table 8) Daylight requirements present in the standards received.

CONTINENT (cont.)	COUNTRY (cont.)	REQUIREMENTS (cont.)	METRICS (cont.)	DOCUMENT (cont.)
		Assessment of views out	Horizontal Sight Angle Layers Outside distance of the view	
		Exposure to Sunlight	Exposure to Sunlight	
		Glare	DGP	-
			CS	-
		Daylight as a non- visual stimulus	EML	-
			mEDI	-
		Daylight Provision	Target Illuminance Minimum Illuminance	ABNT NBR 15.575:2013
		Daylight Provision	DF	NBR ISO CIE 8995:2013
			DF	_
			DA	_
	Chile	Visual Comfort:	sDA	TDRe
	Cinic	Daylight	UDI	v2016
			DGP	-
			Luminance	
		Sufficiency of Daylight Illuminance	sDA 300/50%	-
	USA, Canada	Potential Risk of Excessive Sunlight Penetration	sDA 150/50% ASE 1000/250h	LM 83:2012/ 2023
		Windows and Skylight Details	VLT	-
			DF	_
			DA	
			DA <sub>con</sub> / cDA	-
			DA <sub>max</sub> / mDA	-
			sDA	-
North			UDI	- 15.575:2013 NBR ISO CIE 8995:2013 - TDRe v2016 - LM 83:2012/
America		Daylighting Design	UDI-e	
			ASH	
	USA		ADE	
	OBIT		ASE 1000/250h	-
			DGI DGP	-
			ap	-
			WWR	-
		Design Parameters	VLT	-
			WFR	-
			mEDI	IES RP-46:202
		Standard Value for Daylight	DF	
	China		DGI	GB 50033 (2013
Asia		_	WFR	_
			DFT	GD 00 100 000
	Russia		WFR	- SP 23.102.200
				SP 52.13330.20

CONTINENT (cont.)	COUNTRY (cont.)	REQUIREMENTS (cont.)	METRICS (cont.)	DOCUMENT (cont.)
Africa	,,	Natural Lighting: general	minimum light transmittance	
	-	Opening's area	WFR	
	-		WFR of combined	
	South			areas
	Africa	Zone of space	Minimum setbacks from outside obstacles	(2011/12)
		Length of zone	Length of zone	
		Coverings over openings		

(Cont. Table 8) Daylight requirements present in the standards received.

Source: AMORIM; PINHEIRO (2024).

The primary documents' analysis shows that the influence of LM 83 is regional: USA and Canada use frequently LM in their calculations and the standard also influenced rating systems like LEED, WELL, and Living Building Challenge. In Europe, the EN standards are adopted by most of the countries. The beforementioned worldwide influence of these standards stands, actually, in the documents that are used outside their original regions. Some examples are the Brazilian versions of LEED and ABNT NBR 15.215, and Chilean TDRe.

In Standards, as it is possible to understand from Table 8, some requirements are very well defined, since some of them appear in various documents: "daylight provision", "exposure to sunlight", "sunlight duration", "glare assessment", "assessment for views out". The other requirements can have similar names to those, like "sufficiency of daylight", "daylight", "access to daylight", "visual comfort", "outside views". The metrics are frequently the same, also: Daylight Factor (DF), Target Illuminance (E<sub>T</sub>), Minimum Target Illuminance (E<sub>Tmin</sub>), Spatial Daylight Autonomy (sDA), Daylight Glare Probability (DGP), Window-to-Floor Ratio (WFR), Window-to-Wall Ratio (WWR). This indicates some groups that can be combined towards a harmonization considering the daylight aspect and the metrics used, regardless of the countries and climates — since this harmonization process does not consider the parameter values.

#### 4.1.2. Rating systems

Rating Systems schemes collected during the research were from Europe (6), Asia (2), Oceania (1), North America (6) and South America (8). Specifically, the Rating Systems analysed during the collection campaigns are listed in Table 9 and described further on.

Table 9 Rating Systems	received and	l analysed ir	this research.
------------------------	--------------	---------------	----------------

TITLE / COUNTRY	REFERENCE
WELL v 2.1 (USA)	(IWBI, 2023)
LEED v 4.1 (USA)	(USGBC, 2022)
Living Building Challenge (LBC) (USA, Canada)	(LIVING FUTURE ORG., 2019)
Protocollo ITACA (Italy)	(ITACA, 2022)
BREEAM (UK)	(BRE, 2022)
German Society for Sustainable Building (DGNB) (Germany)	(DGNB SYSTEM, 2023)
Svanen scheme 089 (Sweden)	(NORDIC COUNCIL OF MINISTERS, 2016)
HQE B v1.0 and BD v4.0 (France)	(CERTIVEA, 2024a)
NF Habitat HQE certification – House & Collective Residential buildings; Construction & Renovation (France)	(CERTIVEA, 2024b)
OsmoZ certification (France)	(CERTIVEA, 2024c)
Certificación VERDE (Spain)	(HRASKA, 2011)
LEED GBC CASA v 2 (Brazil)	(GBC BRASIL, 2017)
LEED v 4 (2014) (Brazil)	(GBC BRASIL, 2014)
Inmetro Normative Instruction for the Energy Efficiency Classification of Commercial, Services and Public Buildings (INI-C) (Brazil)	(INMETRO, 2022)
Selo Azul Caixa (Brazil)	(CAIXA, 2010)
AQUA-HQE (Brazil)	(FUNDAÇÃO VANZOLINI; CERTIVEA, 2021)
HQE (France)	(CERTIVEA, 2024a)
NF HQE Habitat (France)	(CERTIVEA, 2024b)
CASA Colombia v3.0 (Colombia)	(CCCS, 2023)
Certificación de Edificio Sustentable (CES) (Chile)	(GOBIERNO DE CHILE, 2022)
Certificación de Vivienda Sustentable (CVS) (Chile)	(GOBIERNO DE CHILE, 2021)
Green Star (Australia)	(GREEN BUILDING COUNCIL AUSTRALIA, 2022)
Comprehensive Assessment System for Building Environmental Efficiency (CASBEE) (Japan)	(CASBEE, 2014)
BCA Green Mark (Singapore)	(BCA GREEN MARK, 2021)
Green Building Evaluation Standard GB/T 50378 (China)	(MOHURD, 2019)
Green Star Rating (South Africa)	(GREEN BUILDING COUNCIL OF SOUTH AFRICA, [s.d.])
Source: AMORIM; PINHEIRO (2024).	· <b></b> /

"LEED" is also an **American** rating system, highly diffused worldwide, that applies for many different types of buildings. The daylight requirements most commonly used in LEED v 4.1 are sDA and ASE determined by simulations, with the alternatives of illuminance calculation by simulations and by local measurements; and quality views, specifying the criteria to which views must comply (USGBC, 2022). **Canada** applies LEED v 4.1 as main rating system in the country in North America. Also, LEED is the most popular certification scheme worldwide. "WELL" is an **American** rating system mostly focused on the health aspects of buildings, in order to provide restorative spaces and suitable places for work or rest. Regarding visual effects, the requirements are sDA and Point-in-time Illuminance of ASE (IWBI, 2023). WELL is also used in **Canada** for specific evaluations regarding health in buildings. "Living Building Challenge (LBC)" is also an **American and Canadian** system, developed in partnership by both countries. LBC is focused on the relation between impact versus efforts, establishing goals that cause positive and specific impacts to the place, the community and the culture where the project is located. LBC is organized into seven performance categories that encourage self-sufficient, positive, regenerative buildings regarding light, air, food, nature and community. Daylight in LBC is evaluated through the provision of daylight and views out in indoor spaces, which must be available for 75% or 90% of permanently occupied rooms' areas, earning more points according to the level complied (LIVING FUTURE ORG., 2019).

"Protocollo ITACA" is the **Italian** rating system. Regarding daylight, ITACA uses as requirement the Mean Daylight Factor  $(DF_m)$  to evaluate daylight availability indoors (ITACA, 2022).

BREEM has an **international** version that includes as metrics  $DF_{avg}$ , Average daylight illuminance and Minimum daylight illuminance, whose values vary according to latitude and climates where the System is to be applied (BRE, 2021). The **UK** version of "BREEAM" uses mainly Average Daylight Factor (DF<sub>avg</sub>) (BRE, 2023). The BREEAM version used in **The Netherlands**, instead, uses the Target Daylight Factor, that refers to the DF achieved across a fraction of the reference plane (80%), within an occupied space, for at least half of the daylight hours, establishing target parameters for spaces according, to the function and type of building (BRE, 2022).

The "Svanen scheme 089" (**Sweden**), is a Nordic certification that requires daylight with the same metrics and parameters as those found in EN 17037 (NORDIC COUNCIL OF MINISTERS, 2016).

The "German Society for Sustainable Building (DGNB)" accounts daylight in different interior spaces through several metrics, such as DF,  $E_T$ , windows' sizes, exposure to sunlight, DGP and views out (DGNB SYSTEM, 2023).

From **Spain**, "Certificación VERDE", focused on sustainability of buildings in various aspects, uses DF as main daylight metric (HRASKA, 2011).

The **Brazilian** version of LEED also uses sDA and ASE, as well as their alternative methods of illuminance calculation through simulations or local measurements; also evaluates quality views. The parameter values and scores are basically the same in both versions (GBC BRASIL, 2014). Also **Brazilian**, "Instrução Normativa Inmetro para a Classificação de Eficiência Energética de Edificações Comerciais, de Serviços e Públicas (INI-C)" is a system that classifies buildings according mainly to energy efficiency parameters. INI-C refers to commercial and public buildings, where the ranking goes from E, for worse performance, to A, for the best performance. In this system, there is the possibility to comply the demand for integration between daylight and electric light by computer simulation using DA (INMETRO, 2022).

Selo Azul Caixa is another **Brazilian** rating system focused on providing indicators and parameters for the construction of social housing. Those indicators enable better conditions in terms of sustainability, energy efficiency and comfort to occupants. Regarding daylight, though, it only specifies the demand for natural light in common areas and in bathrooms (CAIXA, 2010).

"Alta Qualidade Ambiental (AQUA-HQE)" (2021) is the latest **Brazilian** adaptation of the **French** "Haute Qualité Environnementale (HQE)", focused on non-residential buildings. It uses basically DF as main requirement in a wide diversity of spaces. Also, AQUA-HQE considers WWR, views out and general access to daylight, with different parameters, according to tasks executed in the various types of buildings (FUNDAÇÃO VANZOLINI; CERTIVEA, 2021).

From **France**, "High Environmental Quality (HQE)" has as requirements for tertiary buildings DA, DGP, outside views according to EN 17037 (CERTIVEA, 2024a). The residential version of HQE, "NF Habitat HQE" requires access to daylight in all rooms, VLT >60%, WFR parameters for minimum and better scores, and outside views (CERTIVEA, 2024b). Also French, "OsmoZ Certification" is focused on quality of life at work environments. As for the daylight requirements, OsmoZ considers DF, DA and guarantees of access to daylight for 50% of meeting rooms and 80% of offices (CERTIVEA, 2024c).

The **Colombian** "CASA Colombia v 3.0" (2023) has requirements applicable to social and non-social housing. It requires DF values according to RETILAP standard, as well as an average value of WFR, visible light transmittance (VLT) of glazing, a minimum illuminance of 100 lux in 90% of rooms' areas — similar to Minimum Target Illuminance —, adequate daylight access, which is very similar in concept to UDI, and a requirement focused on access to views out (CCCS, 2023).

From **Chile**, "Certificación de Edificio Sustentable (CES)" evaluates office, commercial and institutional buildings, while "Certificación de Vivienda Sustentable (CVS)" assesses residential buildings. In both schemes, there are static and dynamic metrics, as well as views out as requirements. The main difference is that CES has more detailed parameters, with prerequisites and higher compliance levels for each requirement. In CES, requirements used are DF, sDA 300/50%, UDI, views out and DGP. In CVS, the requirements have simpler compliance for DF, UDI and views out (GOBIERNO DE CHILE, 2021, 2022).

"Green Star" is the Australian national certification scheme, focused on the promotion of ecofriendly buildings. As daylight requirements, it brings visual light transmittance (VLT) of glazing, views out, DF — with slightly different values of DF for floor areas and work planes' areas — and overshadowing angle to openings by surrounding buildings (GREEN BUILDING COUNCIL AUSTRALIA, 2022).

"Comprehensive Assessment System for Building Environmental Efficiency (CASBEE)" is the **Japanese** rating system. It evaluates the seismic capacity, the reliability and comfort of buildings, being recognized as an important policy throughout Japan. Since its first version, CASBEE has been continuously improved, including requirements regarding energy, embodied CO<sub>2</sub>, the use of ecofriendly materials, improvement of buildings' life cycle, among others. About daylighting, CASBEE has DF as requirement, with varying parameters for different types of buildings (CASBEE, 2014).

In **Singapore**, the Building Construction Authority (BCA) created "Green Mark" as the national rating system. "BCA Green Mark" is a green building system, focused on the particularities of the tropical climate, with the aim to encourage sustainable design solutions, energy efficiency, reducing embodied carbon, the use of smart technologies, enhance resilience to climate change and the creation of healthier environments. As daylight requirements, BCA Green Mark considers the provision of views out, daylight provision indoors through DA, as well as building morphology metrics, such as WWR, obstruction angles, average urban obstruction, etc (BCA GREEN MARK, 2021).

From **China**, the "Assessment standard for green buildings GB/T 50378" (2019) uses the same requirements for daylight as the defined in "Standard for daylighting design of buildings GB 50033:2013" (MOHURD, 2013, 2019).

The **South African** "Green Star Rating" (GBC South Africa) (n.d.) has as daylight requirements DF and Daylight Illuminance — which is a minimum illuminance that spaces must reach (GREEN BUILDING COUNCIL OF SOUTH AFRICA, [s.d.]). Table 10 below show the requirements found in Rating Systems analysed.

The Rating Systems that mention non-visual effects metrics are the **American** "WELL v 2", which defines parameters using EML, CS and mEDI (IWBI, 2023); and "BCA Green Mark" from **Singapore**, using as main metrics EML and mEDI (BCA GREEN MARK, 2021). Table 10 shows daylight requirements found in the analysis of rating systems.

CONTINENT	COUNTRY	REQUIREMENTS	METRICS	DOCUMENT
Europe	UK	Visual comfort – Daylighting	DF <sub>avg</sub> Average daylight illuminance Minimum daylight illuminance	BREEAM UK (2023)
		View Out	Distance window % of surrounding wall area	
	International	Visual comfort – Daylighting	DF <sub>avg</sub> Average daylight illuminance Minimum daylight illuminance	BREEAM International (2024)
		Daylight Availability	DF E <sub>T</sub> Translucent skylight portion of roof	
	Germany	Visual contact to the outside	Angle Layers Distance Window sizes	DGBN (2023)
		Absence of glare in daylight	DGP	
		Exposure to daylight	Exposure to sunlight	

Table 10 Daylight requirements present in the rating systems researched.

CONTINENT (cont.)	COUNTRY (cont.)	REQUIREMENTS (cont.)	METRICS (cont.)	DOCUMENT (cont.)
((0))	Italy	Daylighting	DFm	Protocollo ITACA (2022)
		Daylight provision	${ m E_T} { m E_{Tmin}}$	
	Sweden	Assessment for views out	Horizontal Sight Angle Layers Outside distance of view	Svanen scheme 089 (2016)
		Glare	DGP	-
		Exposure to Sunlight	Exposure to Sunlight	(cont.) Protocollo ITACA (2022) - Svanen scheme 089
	Spain		DF	VERDE (2011)
Europe		Access to daylight	daylight illuminance DA	-
		Outside Views	Horizontal Sight Angle Layers Outside distance of view	
	France		DGP	
		Access to daylight	VLT WFR	
		Outside views	_	
		Access to daylight	DF DA	
		Outside views	_	(2024)
		Light Exposure	sDA 300/50% E <sub>T</sub> envelope glazing area	WELL v 2.0 (2022)
		Daylight Design Strategies	VLT Vertical envelope glazing	
		Circadian Light	EML CS	
	USA/	Design	mEDI	
	Canada		sDA 300/50%	-
North America		Daylight	Point-in-time illuminances	
			Illuminances	
			ASE 1000/250h	(05000)
		Quality views	Layers and distance from windows VLT	
		<b>TT 1.1 1 . 1</b>	Access to daylight	
	USA/	Healthy interior environment	Access to daylight	Living Building
	Canada	Healthy interior	Access to daylight	Challenge (2023)
		performance	Access to views	
South America	Brazil	Minimum performance of indoor space	DF	LEED GBC CASA v 2 (2017)

(Cont. Table 10) Daylight requirements present in the rating systems researched.

CONTINENT (cont.)	COUNTRY (cont.)	REQUIREMENTS (cont.)	METRICS (cont.)	DOCUMENT (cont.)
	. /	. ,	sDA 300/50%	~ /
			Point-in-time	
			illuminances	
		Daylight	Measured	
			illuminances	
			ASE 1000/250h	LEED v 4 (2014)
			Layers	
			Distance from	
		Quality views	windows	
		Quality views	Angles	
			Distance to windows	
			VLT	
		Detential Integration	VL1	
		Potential Integration		
		of Lighting System	DA	INI-C (2022)
		with Available		
		Daylight		
		Lighting Comfort and		
		Performance		
		Relation with the		Sala Crass Ar. 1
		surroundings		Selo Casa Azul
		Natural ventilation		Caixa (2022)
		and daylighting in	WFR	
		bathrooms	() I IC	
		bathrooms	DF	
		Daylight		
		Optimization	WWR	AQUA-HQE (2021
			VLT	
		Access to views		
			CLD / DF	
			WFR	
			VLT	
	C. L	Vie 1 Confort	Minimum	CASA Colombia
	Colombia	Visual Comfort	illuminance	v3.0 (2023)
			Illuminance levels in	
			space	-
			_	
			Layers	
		Deer's V' 1	DF	
		Passive Visual	sDA 300/50%	
		Comfort: Daylight	UDI	
			DGP	Certificación CES (2022)
		Dessive Viewal	Access to views	
	C1.11	Passive Visual	Layers	
	Chile	Comfort: Visual	Distance from	
		access to exterior	windows	
			DF	
		Doulishtin -		Contification OVO
		Daylighting	UDI Light Transmittanca	Certificación CV (2021)
			Light Transmittance	
		Views Out	Layers	
Oceania			VLT	-
		Daylight	DF	
			Overshadowing angle	-
	Australia		Angles	Green Star (2015)
	Australia	-	Distance	
		Views	Distance	
		Views	External obstruction	
		Views	External obstruction Window sizes	

(Cont. Table 10) Daylight requirements present in the rating systems researched.

CONTINENT (cont.)	COUNTRY (cont.)	REQUIREMENTS (cont.)	METRICS (cont.)	DOCUMENT (cont.)
	Japan	Light and Illumination – Daylight	DF	CASBEE (2014)
		Circadian Rhythm – Views to outside	Occupied area distance to external objects WWR	
Asia	Singapore	Energy Efficiency –	DA Daylighting provision Floor to ceiling height WWR	BCA Green Mark
		Effective Daylighting	VLT AUOA UDI-e 30001x,10%	(cont.) CASBEE (2014)
		Circadian Lighting System	OOA (possible values) EML mEDI	
	China		DF DGI WFR	for green buildings
Africa	South Africa	Indoor Environmental Quality	DF Daylight Illuminance	Green Star Rating (GBC South Africa)

(Cont. Table 10) Daylight requirements present in the rating systems researched.

Source: AMORIM; PINHEIRO (2024).

Similarly to Standards, Rating Systems define well the daylight requirements. In this case, they are even more detailed, since Rating Systems clearly divide the aspects of building performance that are analysed and ranked. As some examples of requirements, there are "Visual comfort – Daylighting", "Daylight Availability", "Daylight Provision", "Daylight", "Quality Views", "Outside Views". Some of the requirements are too vague, though, without specifying known metrics to an objective evaluation — like in "Healthy interior environment", "Healthy interior performance", "Lighting Comfort and Performance". Without proper definitions of requirements and explicitly recommended metrics, it is not clear how to group these criteria, which makes the harmonization process more difficult and imprecise, even considering the semantics aspect.

The requirements that refer to non-visual effects in Rating Systems usually are named by circadian effects, like in "Circadian Light Design", "Circadian Rhythm – Views to outside" and "Circadian Lighting System".

# 4.1.3. Regulations, Building and urban codes

Building and urban Codes and Regulations received are European (32), North American (2), South American (12), Asian (2), African (1) and Oceanian (3). The documents are summarized in Table 11 described further.

TITLE / COUNTRY	REFERENCE
Circolare Ministeriale Lavori pubblici n. 3151	(MINISTERO DEI LAVORI
Cheolare Ministeriale Lavoir pubbler II. 5151	PUBBLICI, 1967)
Circolare Ministeriale n. 13011 (Italy)	(MINISTERO DEI LAVORI
· · · ·	PUBBLICI, 1974)
Decreto Ministeriale July 5th, 1975, Modificazioni alle istruzioni	(MINISTERO DELLA SANITÀ,
ministeriali (June 20 1896) (Italy)	1975)
	(MINISTERO DEL LAVORO E
Decreto Legislativo n 8 (Italy)	DELLE POLITICHE SOCIALI,
	2008)
Building regulation, D.C.R. n. 247-45856 (Turin, Italy)	(CONSIGLIO REGIONALE DEL
	PIEMONTE, 2017)
Energy Code Annex to Building Regulations (Turin, Italy)	(CITTÀ DI TORINO, 2006)
Building code of Campania (Italy)	(REGIONE DI CAMPANIA, [s.d.])
Minimum Environmental Criteria – Buildings (CAM – EDILIZIA) (Italy)	(MITE), 2022)
Building Regulations 2010 – March/2023 compilation of	(MINISTRY OF HOUSING
individual approved documents	COMMUNITIES AND LOCAL
	GOVERNMENT, 2023)
Right to Light Law (UK)	(GREAT BRITAIN LAW
Kight to Light Law (OK)	COMMISSION, 2014)
NEN 2057:2011: Building Code 2012 (The Netherlands)	(DUTCH GOVERNMENT, 2012)
Regulation of the Minister of Infrastructure on the technical	(MINISTER OF
conditions to meet by building and their location (Poland)	INFRASTRUCTURE, 2018)
Executive order on building regulations 2018 (BR18)	(MINISTRY OF TRANSPORT
(Denmark)	BUILDING AND HOUSING -
(Demmark)	DENMARK, 2018)
Construction and Housing Code (France)	(MINISTÈRES ÉCOLOGIE
•	ÉNERGIE TERRITOIRES, 2021)
Articles R4213-1 à 4 Créé par Décret n°2008244 - Labor Code -	(RÉPUBLIQUE FRANÇAISE,
Obligations of the Building Owner (France)	2008a)
Article R4223-1 à 12 Créé par Décret n°2008244- Labor Code -	(RÉPUBLIQUE FRANÇAISE,
Obligations of the Employer (France)	2008b)
Environmental regulation of new buildings re 2020 Th-BCE 2020	(RÉPUBLIQUE FRANÇAISE, 2020)
and Thbat rule (France)	
Rules on Minimum Technical Requirements for the Construction of Apartment Ruildings and Apartments (Slovania)	(REPUBLIC OF SLOVENIA, 2011)
of Apartement Buildings and Apartments (Slovenia) Swedish Building Code Boverket's building rules (BBR 29)	(SWEDISH CONSTRUCTION
(Sweden)	SERVICE, 2020)
	(MINISTERIO DE VIVIENDA Y
Código Técnico de la Edificación (CTE) (Spain)	AGENDA URBANA, 2019)
Ireland Building Regulations – Technical Guidance Document, Department of Housing, Planning and Local Government (Ireland)	(IRISH DEPARTMENT OF HOUSING, 2020)
	(DALLA 2022)
Workplace directive - ASR A3.4 Lighting (Germany)	(BAUA, 2023)

 Table 11 Building and Urban Codes and Regulations received and analysed in this research.

(Cont. Table 11) Building and Urban Codes and Regulations received and analysed in this research.

TITLE / COUNTRY (cont.)	<b>REFERENCE</b> (cont.)
OIB guideline 3: hygiene, health and environmental protection (Austria)	(BREGAR et al., 2022, 2023)
Elementary requirements in terms of safety, health and equipment of housing RRU Title II (Regulations Region of Town Planning) (Belgium)	(BREGAR et al., 2022, 2023)
Rulebook of minimal technical conditions for design and construction of apartments from the Socially Establishment Program (Croatia)	(BREGAR et al., 2022, 2023)
Government decree 253/1997. (XII. 20) on the national settlement planning and construction requirements (Hungary)	(BREGAR et al., 2022, 2023)
Building Technical Regulations (TEK17) with guidance (Norway)	(NORWEGIAN BUILDING AUTHORITY, 2017)
Regulation No. 268/2009 about technical requirements for buildings (Czech Republic)	(DARULA; CHRISTOFFERSEN; MALIKOVA, 2015)
RT I: 2002 – Building Code (Estonia)	(DARULA; CHRISTOFFERSEN MALIKOVA, 2015)
Regulation No. 259/2008 of the Ministry of Health of the Slovak Republic (Slovakia)	(DARULA; CHRISTOFFERSEN; MALIKOVA, 2015)
Regulation No. 532/2002 of the Ministry of Environment of the Slovak Republic (Slovakia)	(DARULA; CHRISTOFFERSEN MALIKOVA, 2015)
Building Standards Act (Japan)	(BUILDING CENTER OF JAPAN 2013)
Turkish National Building Regulation (Turkey)	(MOEU, 2023)
Energy Performance Regulation in Buildings (Turkey)	(TURKISH ENVIRONMENT AGENCY, 2017)
G7 Natural Light Acceptable Solution G7/AS1 (New Zealand)	(NEW ZEALAND GOVERNMEN 2021a)
G7 Natural Light Acceptable Solution G7/AS2 (New Zealand)	(NEW ZEALAND GOVERNMEN 2021b)
G7 Natural Light Verification Method G7/VM1(New Zealand)	(NEW ZEALAND GOVERNMEN 2021c)
National Construction Code (NCC) (Australia)	(AUSTRALIAN BUILDING CODES BOARD, 2022a, 2022b)
International Building Code (IBC) (USA)	(ICC, 2024)
Energy Conservation Construction Code of New York State – ECCCNYS (USA)	(NEW YORK STATE, 2020)
Arizona Manufactured Home Construction and Safety Act (USA)	(ARIZONA DEPARTMENT OF HOUSING, 2021)
California Code of Regulations – Building Energy Efficiency Standards (USA)	(ENERGY CODE ACE, 2022)
California Building Code – Title 24, vols. 1 & 2 (USA)	(INTERNATIONAL BUILDING COUNCIL; CALIFORNIA BUILDING STANDARDS COMMISSION, 2022)
British Columbia Building Code (Canada)	(BRITISH COLUMBIA MINISTR OF HOUSING, 2024)
National Energy Code of Canada for Buildings	(CANADIAN COMMISSION ON BUILDING AND FIRE CODES, 2020)
National Electric Code (Canada)	(CSA, 2021)
Belém's Law of Land Use and Control (LCCU 1999) (Brazil)	(BELÉM, 1999)
Brasília's Building Construction Code (Lei n.6138/2018) and the Annex IV of Decree n.39272/2018 (Brazil)	(BRASÍLIA, 2018, 2022)
Curitiba's Law of Land Use and Decree n. 1001 (Brazil)	(CURITIBA, 2019, 2020)
	· · · ·

TITLE / COUNTRY (cont.)	<b>REFERENCE</b> (cont.)
Maceió's Urbanism and Building Code (Brazil)	(MACEIÓ, 2006)
Recife's Law of Land Use (Brazil)	(RECIFE, 2016, 2020)
Rio de Janeiro's Building Construction Code (Lei Complementar n.198/2019) and LUOS n.57/2018 (Brazil)	(RIO DE JANEIRO, 2018, 2019)
São Paulo's Building Construction Code (COE) (Lei nº 16.642/2017; decreto nº 57.776/2017) (Brazil)	(SÃO PAULO, 2017)
Guía Boliviana de Construcción de Edificaciones (Bolivia)	(ESTADO PLURINACIONAL DE BOLIVIA, 2015)
Código de Urbanismo y Obras – Gobierno Autónomo de Santa Cruz de La Sierra – TOMO III (Bolivia)	(GOBIERNO AUTÓNOMO MUNICIPAL DE SANTA CRUZ DE LA SIERRA, 2020)
General Urban Planning and Construction Ordinance – OGUC (Chile)	(GOBIERNO DE CHILE, 2020)
Unified Building Law n.119/2008 and Ministerial Decree no.114/2009 (Egypt)	(MINISTRY OF HOUSING UTILITIES AND URBAN DEVELOPMENT, 2008, 2009)
Source: AMORIM; PINHEIRO (2024).	

Among the building and urban codes received in the 1<sup>st</sup> collection of documents, there is a series of **Italian** legislations that approach daylight. Three of them, "Circolare Ministeriale Lavori pubblici n. 3151 (Public works ministerial circular)", "Circolare Ministeriale n. 13011 (Ministerial circular n.13011)" and "Decreto Ministeriale July 5th, 1975, Modificazioni alle istruzioni ministeriali June 20 1896 (Ministerial Decree July 5th, 1975, modifications to ministerial instructions June 20 1896)" use as requirements the Average Daylight Factor (DFm) and the openable surface of windows (WFR), with different values considered adequate for different types and functions of buildings.

Also, "Decreto Ministeriale December 18, 1975. Norme tecniche aggiornate relative all'edilizia scolastica (Ministerial Decree December 18, 1975. Updated technical standards relating to school buildings)" gives Average Daylight Factor (DFm) values for several types of school rooms — the same parameters of the previous "Ministerial Decree July 5th, 1975". "Decreto Legislativo n 81 9 aprile 2008 (Legislative Decree No. 81 April 9<sup>th</sup> 2008)" states rules to have safe work spaces, with sufficient daylight combined to electric light. Were also received "Building Regulation D.C.R. n. 247-45856" and "Energy Code Annex to Building Regulations" (both from **Turin**), "Building Code of **Campania**" and "Minimum Environmental Criteria – Buildings (CAM – EDILIZIA 2022)". The documents from **Turin** and from **Campania** use DFm as main daylight requirement. The exception is CAM-EDILIZIA 2022, that has as general recommendation that the openings must be oriented from east to west, passing through south; and minimum illuminance values for different

types of spaces (new construction, urban renovations, demolitions, reconstructions; elementary and junior/high schools; and nursery schools/kindergartens), similar to de concepts of target illuminance and spatial daylight autonomy (CITTÀ DI TORINO, 2006; CONSIGLIO REGIONALE DEL PIEMONTE, 2017; MINISTERO DEI LAVORI PUBBLICI, 1967, 1974, 2008; MINISTERO DELLA SANITÀ, 1975; MINISTERO DELLA TRANSIZIONE ENERGETICA (MITE), 2022; REGIONE DI CAMPANIA, [s.d.]).

The **British** "Building Regulations 2010 – March/2023 compilation of individual approved documents" is the general document for building construction. As metrics, this Regulation brings window sizes, WFR, Minimum Light Transmittance, Daylight Dependency Factor (as component of a metric related to energy efficiency — LENI) and Overhang Obstruction Angle (MINISTRY OF HOUSING COMMUNITIES AND LOCAL GOVERNMENT, 2023). Also from **UK**, one of the most historically important documents regarding daylight is Right to Light Law, which bring Sky Factor as main metric to measure the access to daylight in buildings (GREAT BRITAIN LAW COMMISSION, 2014).

The "NEN 2057:2011: Building Code 2012" (**The Netherlands**) recommends as daylight requirements the minimum equivalent aperture surface area — describes a percentage of how much aperture surface area is required for any occupied space, with different values according to type and functions of spaces — and the minimum aperture surface area — determines the minimum area of openings per occupied space, in any type of space (except penitentiary cells) (DUTCH GOVERNMENT, 2012).

In **Poland**, the "Regulation of the Minister of Infrastructure on the technical conditions to meet by building and their location" defines as main parameters the window-to-floor ratios for permanently occupied rooms (at least 1/8) and for any other rooms (at least 1/12). Also, the code recommends at least 3h of direct sunlight in residential rooms, during equinox days between 7 a.m. and 5 p.m; and in children's facilities as nurseries, schools etc, at least 4h from 8 a.m. to 4 p.m. The Polish Regulation brings also Height to width, a requirement that relates to the urban scale, since refers to the ratio between buildings' height and street width, in order to not hinder urban access to sunlight (MINISTER OF INFRASTRUCTURE, 2018).

The "Executive order on Building Regulations 2018 (BR 18)", used in **Denmark** is similar to EN 17037:2018, since it analyses daylight sufficiency and view of the surroundings as main daylight requirements. To reach daylight sufficiency, openings areas are sized in comparison to the relevant floor area (Window-to-Floor Ratio – WFR); alternatively, projects should demonstrate that lighting intensity from daylight is 300 lux or by, for at least 50% of the relevant floor area for a minimum of 50% of the daylight hours (the same parameters found for sDA in many documents). BR 18 also defines maximum height of buildings, distances from site's boundaries, and building's ratio, which is defined as the floor area as a percentage of the site area, and it serves to ensure that the plot is developed in accordance with the use stated in the application. The general orientations approach the necessity to avoid excessive energy consumption destined to daylight, stating that daylight must be used as a main source to the extent it is possible; also, nuisance from glare and direct sunlight must be avoided, as well as excessive heat load gains (MINISTRY OF TRANSPORT BUILDING AND HOUSING - DENMARK, 2018).

The "Code de la construction et de l'habitation" (Construction and Housing Code) (2014), from **France**, determines WFR value for rooms, which must have an opening of 1/6 of floor area. Also, the Code defines Target Illuminance and Minimum Target Illuminance values, as well as the necessity of views out in at least one residential space with two layers visible: sky and horizon (MINISTÈRES ÉCOLOGIE ÉNERGIE TERRITOIRES, 2021). Also from **France**, "Articles R4213-1 à 4 Créé par Décret n°2008244 – Labor Code – Obligations of the Building Owner" and "Article R4223-1 à 12 Créé par Décret n°2008244 – Labor Code – Obligations of the Employer" (RÉPUBLIQUE FRANÇAISE, 2008a, 2008b) are regulations that have as requirement the access to daylight, which is mandatory, unless not compatible with the activities. Another regulation French regulation is "Environmental regulation of new buildings re 2020 Th-BCE 2020 and Thbat rule" (RÉPUBLIQUE FRANÇAISE, 2020), with DF, VLT and WFR as daylight requirements.

In **Austria**, the "OIB guideline 3: hygiene, health and environmental protection" (2019) defines WFR values, as well as horizontal and vertical obstruction angles, that interfere in daylighting the building analysed and the views out (BREGAR et al., 2022, 2023).

From **Belgium**, "Elementary requirements in terms of safety, health and equipment of housing RRU Title II" states WFR parameters, as well as distances from obstructions in the surroundings to guarantee pleasant views out (BREGAR et al., 2022, 2023).

The "Rulebook of minimal technical conditions for design and construction of apartments from the Socially Establishment Program", from **Croatia**, establishes WFR values for openings in residential buildings (BREGAR et al., 2022, 2023).

The **Hungarian** "Government decree 253/1997 (XII. 20.) on the national settlement planning and construction requirements" determines WFR for different types of rooms and requires exposure to sunlight in residences (BREGAR et al., 2022, 2023).

From **Slovenia**, the "Rules on Minimum Technical Requirements for the Construction of Apartement Buildings and Apartments (2011)", which defines WFR value to guarantee minimum natural lighting to be achieved through the openings of a room of 20% of floor area (REPUBLIC OF SLOVENIA, 2011).

The "**Swedish** Housing Agency's building rules – BBR 29" (2020) defines a WFR of at least 10% of floor area to reach DF of 1% and recommends, even if the opening does not comply to the WFR beforementioned, DF must still be 1% (SWEDISH CONSTRUCTION SERVICE, 2020).

From **Norway**, "Byggteknisk forskrift med veiledning (TEK17)" (Building technical regulations with guidance — TEK17) defines that rooms permanently occupied by people must have adequate access to daylight and specifies minimum height, width and sum of height and width of windows. This standard uses Average Daylight Factor (ADF) as metric for permanently occupied rooms, defining a general minimum value, which should be complied through computer simulations, according to NS-EN 12464-1:2011. Also, TEK17 states that all rooms of permanent occupancy, whether residential, work or public, must have at least 1 window with a satisfying view out for sitting and standing occupants, placed minimally 1.0m above the floor. In densely build-up areas, it is sufficient to have a view of rows of houses, streets, and backyards (NORWEGIAN BUILDING AUTHORITY, 2017).

Sunlight Duration is the metric used in "Regulation No. 268/2009 about technical requirements for buildings", from **Czech Republic**; "RT I: 2002 – Ehitusseadus (Building

Code)", from **Estonia**; as well as in "Regulation No. 259/2008 of the Ministry of Health of the Slovak Republic" and "Regulation No. 532/2002 of the Ministry of Environment of the Slovak Republic", from **Slovakia**. All those regulations present recommendations according to type of building, location, season and time of year (DARULA; CHRISTOFFERSEN; MALIKOVA, 2015).

The **Spanish** "Código Técnico de la Edificación – CTE" (Building Technical Code) is a mandatory building code for all Spain that reunites requirements and guidelines for building construction, focused on energy efficiency and environmental quality (MINISTERIO DE VIVIENDA Y AGENDA URBANA, 2019). Given its focus on energy use in Spain, CTE only demands electric lighting systems to incorporate daylight in indoor spaces, regulating the electric lighting use through dimmers or on/off drivers. CTE does not present any particular daylight criterion, parameter, requirement or metric. **Spain** does not have a unified regulation or code with daylight requirements. Instead, each region has its own recommendations of Window-to-Floor Ratio (WFR), varying from 1/8 to 1/12 (BREGAR et al., 2022, 2023).

**Ireland**'s "Building Regulations – Technical Guidance Document, Department of Housing, Planning and Local Government" define WFR values: at least 10% for vertical windows and 7% for roof windows. Also, for the space to be considered with adequate daylighting conditions, DF must be of 2% (IRISH DEPARTMENT OF HOUSING, 2020).

"Arbeitsstättenrichtlinie – ASR A3.4 Beleuchtung" (Workplace directive – ASR A3.4 Lighting) is a **German** code that indicates as requirements the visual connections to the outside — even though there are no classification criteria —, uses DF as metric for daylight provision indoors, with 2% as parameter, and recommends measures to prevent or limit glare occurrence, although it does not evaluate glare itself through any metrics (BAUA, 2023).

The **Japanese** "Building Standards Act" is mandatory; it has a section called Natural Lighting Regulation. The Act states that all habitable rooms of houses, schools, hospitals, clinics, dormitories, boarding houses, and other buildings should have openings (windows) for daylighting; also, defines as parameters to provide access to daylight in indoor spaces the openings areas related to the floor areas (window-to-floor areas), according to the type of building and task developed within the rooms: in the newest version, it should be at least 1/7

of floor area in living rooms, dormitories, bedrooms, hospitals or up to 1/10 of floor area if measures are taken to ensure the installation of lighting equipment or efficient methods to provide daylight; not less than 1/5 of floor area in classrooms of compulsory education facilities; and not less than 1/10 of floor area in classrooms of other types of schools (BUILDING CENTER OF JAPAN, 2013).

In **Turkey**, "Turkish National Building Regulation (2023)" is mandatory and defines that the openings must comply with the Energy Performance Regulation in Buildings and Turkish Standards Institution (TSE) standards. By its turn, the "Energy Performance Regulation in Buildings" define that the WWR values should vary according to HVAC systems (MOEU, 2023).

From **New Zealand**, 3 documents were analysed: "G7 Natural Light Acceptable Solution G7/AS1", "G7 Natural Light Acceptable Solution G7/AS2" and "G7 Natural Light Verification Method G7/VM1". The first two define acceptable solutions to apply in projects, in order to obtain daylight in indoor spaces. The parameters used are the level of illuminance in habitable spaces, glazing area, light transmittance of the glass, obstruction angles and awareness of the exterior, which is the provision of outside views. The last document also has illuminance of habitable spaces as parameter, defining 30 lux as minimum daylight illuminance in indoor spaces; the same parameter also uses DF as metric, presenting target DF values for some main cities of the country as reference. The other parameter of the last document is awareness of the outside, through the providence of exterior views (NEW ZEALAND GOVERNMENT, 2021a, 2021b, 2021c).

"National Construction Code, vols. 1 & 2" (AUSTRALIAN BUILDING CODES BOARD, 2022a, 2022b) are the main building codes and regulations in **Australia**. Among the instructions for building construction in the documents, the daylight metrics used are DFavg, WFR, window dimensions and setbacks.

The "International Building Code (IBC)" (2024) released by the International Construction Council, is the main Code used by **United States**. IBC works as an important model for all States to unify building construction recommendations. As requirements that influence daylight, IBC has WFR, exterior openings criteria, minimum frontage distances and area increase factors (ICC, 2024). **New York State** has its own Energy Conservation

Construction Code of New York State – ECCCNYS (2020), which brings as recommendation WWR, VLT and minimum window area (NEW YORK STATE, 2020). In **Arizona** (USA), the Arizona Manufactured Home Construction and Safety Act (2021) recommends WFR parameters for a single room or for combined rooms in order to capture daylight indoors (ARIZONA DEPARTMENT OF HOUSING, 2021). Also from the USA, "California Code of Regulations" and "California Building Code – Title 24"(ENERGY CODE ACE, 2022; INTERNATIONAL BUILDING COUNCIL; CALIFORNIA BUILDING STANDARDS COMMISSION, 2022) set the mandatory criteria for buildings in the State. The daylight metrics used are WFR, WWR, window dimensions and VLT.

From **Canada**, the "British Columbia Building Code" (2024) states minimum area for openings, a maximum height value for fire scaping and a maximum glazed area, according to setbacks between buildings or buildings and plot's boundaries (BRITISH COLUMBIA MINISTRY OF HOUSING, 2024). Also from **Canada**, "National Energy Code of Canada for Buildings" (CANADIAN COMMISSION ON BUILDING AND FIRE CODES, 2020) refer as metrics window sizes, Factor for Daylight Harvesting, Daylight Supply Factor, Installed Interior Lighting Energy (IILE), Interior Lighting Energy Allowance (ILEA) and effective luminous transmittance (similar to VLT). The last **Canadian** document was "National Electric Code", which defines window sizes that influence daylighting (CSA, 2021).

Regarding **Brazilian** codes, 6 cities were chosen, representing macro regions in Brazil — Belém (North), Recife and Maceió (Northeast), Brasília (Midwest), Rio de Janeiro (Southeast) and Curitiba (South). Codes from Belém, Curitiba, Maceió and Recife are urban laws that determine policies regarding urban systems, zoning, dwelling, land use, environment and social care, etc. Even though documents from Belém, Curitiba, Maceió and Recife have details about all these parameters, they do not approach specifically daylighting in buildings. Consequently, they only give parameters that influence daylight indirectly, such as front, floor area ratio, side and rear setbacks of buildings to sites' boundaries and in between buildings and their surroundings (BELÉM, 1999, 2008; CURITIBA, 2019, 2020; MACEIÓ, 2006; RECIFE, 2016, 2020).

Rio de Janeiro's (**Brazil**) "Building Construction Code" (Lei Complementar n.198/2019), on the other hand, has some parameters regarding openings for natural lighting and ventilation, setting minimum WFR of different percentages, according to the function

of rooms. This law also defines that all spaces of extended permanence must have openings that communicate with the exterior of the buildings through the envelope itself or through balconies. Spaces of transitory permanence, instead, can have openings for natural light and ventilation through other internal spaces. The law also determines that daylight should be captured by the entire opening area. However, to residential bathrooms or restrooms, natural light is not mandatory (RIO DE JANEIRO, 2018, 2019).

In **Bolivia**, "Guía Boliviana de Construcción de Edificaciones" (Bolivian Building Construction Guide) (2015), unify recommendations about building construction, and serve as basis for documents elaborated by each autonomous city government. It gives orientations of side setbacks between buildings, WFR values and establishes a minimum distance for proper views out. "Código de Urbanismo Y Obras – Gobierno Autónomo de Santa Cruz de La Sierra – TOMO III (2018)" (Code of Urban Planning and Works – Autonomous Government of Santa Cruz de la Sierra – Volume III) gives as main requirement WFR, with specific values for different types of rooms and occupation standards (ESTADO PLURINACIONAL DE BOLIVIA, 2015; GOBIERNO AUTÓNOMO MUNICIPAL DE SANTA CRUZ DE LA SIERRA, 2020).

Brasília's (**Brazil**) "Building Construction Code (Lei n.6138/2018)" and the "Annex IV of Decree 39272/2018 (Decreto n.39.272/2018)" defines WFR for room's openings and minimum daylighting and ventilation prisms rays<sup>4</sup> (BRASÍLIA, 2018, 2022). Still from **Brazil**, São Paulo's Building Construction Code (Código de Obras e Edificações – COE São Paulo) defines setbacks specifically focused on openings and setbacks considering the building's height. Also, there are definitions of lightwells for natural ventilation and insolation, both for buildings under 10m or higher (SÃO PAULO, 2017).

<sup>&</sup>lt;sup>4</sup> Daylighting and ventilation prism: a free space within a building, in all its' height, that guarantees daylighting and natural ventilation to rooms that communicate with it.

From **Chile**, "General Urban Planning and Construction Ordinance – OGUC (2020)" is the mandatory building code that guides architectural activities. As requirements, OGUC has essentially geometry-based metrics, such as Height of building x Distance to the offset, Grazing angle, distance from windows and WFR (GOBIERNO DE CHILE, 2020).

In **Egypt**, the "Unified Building Law n.119/2008" and "Ministerial Decree no.114/2009" (AYYAD; GABR, 2012; MINISTRY OF HOUSING UTILITIES AND URBAN DEVELOPMENT, 2008, 2009) are the Regulations that set the rules for building construction, and daylighting has WFR as criterium.

By their own nature, as defined in previous topics, regulations and building and urban codes do not contain daylight requirements related to non-visual effects, since those documents mostly relate to buildings' geometry, systems, and their interactions with the urban fabric. Table 12 summarizes daylight requirements found in the regulations and building and urban codes received.

CONTINENT (cont.)	COUNTRY (cont.)	REQUIREMENTS (cont.)	METRICS (cont.)	DOCUMENT (cont.)	
i			_	DFm	Circolare Min. Lavori pubblici n. 3151 (1967)
		—	DFm	Circolare Ministeriale n. 13011 (1974)	
		—	DFm	Building regulation, — D.C.R. 28 November 2017	
		—	WFR	n. 247-45856	
		—	DFm	Energy Code Annex to Building Regulations	
		—	DFm	Decreto Ministeriale July 5th, 1975, Modificazioni	
<b>Europe</b> Ita		—	WFR	alle istruzioni ministeriali 20 giugno 1896	
	Italy — — — —	_	DFm	Decreto Ministeriale December 18, 1975 Norme tecniche aggiornate relative all'edilizia scolastica	
			DFm	Building regulation,	
			WFR	- D.C.R. 28 November 2017 n. 247-45856	
		Daylighting	DFm	Energy Code Annex to Building Regulations (Turin, Italy) (under review)	
			DFm	– Campania (Law)	
		_	WFR	Campania (Law)	

Table 12 Daylight requirements found in regulations, and building and urban codes.

CONTINENT (cont.)	COUNTRY (cont.)	REQUIREMENTS (cont.)	METRICS (cont.)	DOCUMENT (cont.)
		i i	DFm	Minimum Environmental
	Italy	Daylighting	Illuminance in space and time	Criteria – Buildings (CAM – EDILIZIA 2022)
	The		Ae	NEN 2057:2011: Buildin
	Netherlands		A <sub>min</sub>	Code 2012
			DF	Building technical regulations (TEK17)
	Norway	Light	Minimum sizes of windows	
	11011104		Layers	
		View out	Sill height	
		Lighting and	WFR	-
		insolation	Exposure to Sunlight	The Regulation of the
	Poland		Setbacks from plot's boundaries	Minister of Infrastructure on the technical condition
			Obstruction angles	to meet by building and their location (2015)
				-
			Height to width	
		Thickness of walls in certain small buildings	Window sizes	
		New elements in	opening areas	-
		existing dwellings,		
	UK	including extensions	area of windows	
		Limiting solar gains	Minimum Light Transmittance	- The Building Regulation 2010 -
Europe			Overhang	
			obstruction angle	
		Lighting	Daylight	
			Dependency	
			Factor (F <sub>D</sub> )	
			SF	Right to Light Law (2014
			56	Right to Light Law (2014
		View of surroundings		BR18: 2018
			WFR	
			Minimum	
	Denmark	Sufficient access to	illuminance by	
	Dennark	daylight	area by time	
			Maximum heights	
			Setbacks	_
		Building Right	Building's ratio	
			WFR	
			ET	Construction and Housin
			E <sub>Tmin</sub>	Code (2014)
			Layers	,
	France	Access to daylight	<del>_</del>	Articles R4213-1 à 4 Cré par Décret n°2008244 – Labor Code – Obligation of the Building Owner (2008)
		Access to daylight	_	Article R4223-1 à 12 Cré par Décret n°2008244- Labor Code – Obligation of the Employer (2008)

(cont.) France	(cont.)	(cont.) VLT WFR DF WFR Angle of visible sky Obstruction angle	RE 2020 Règle TH-BCE 2020 et ThBat (2020)
-		WFR DF WFR Angle of visible sky Obstruction angle	
-		DF WFR Angle of visible sky Obstruction angle	
- Austria -		WFR Angle of visible sky Obstruction angle	
Austria -		Angle of visible sky Obstruction angle	
Austria -		sky Obstruction angle	
Austria -		Obstruction angle	
Austria -			
-	—		OIB-Richtlinie 3 (2019)
-		Distance from	
		windows	
		Distance to	
		windows	
D 1 '	—	WFR	
Belgium -		Distance from	RRU Titre II (2021)
	—	windows	
	Visual connection to the outside	Window sizes	
Germany	Sufficient daylight	DF	ASR A3.4 (2023)
<b>,</b>	Measures to limit		· · · · · · · · · · · · · · · · · · ·
	glare	—	
Croatia	_	WFR	Rulebook of minima technical conditions f design and construction apartments from the Socially Establishmer Program (2017)
Hungary	_	WFR	253/1997. (XII. 20.) Government decree on th national settlement planning and constructio requirements (1997)
	_	Exposure to sunlight	
Slovenia	_	WFR	Rules on Minimum Technical Requirements for the Construction of Apartement Buildings ar Apartments (2011)
Swadan	—	WFR	DDD 20 (2020)
Sweden		DF	BBR 29 (2020)
Spain	_	Demands to incorporate daylight in indoor spaces	CTE (2019)
	—	WFR	Regional requirements [s.d.]
Iroland	—	WFR	Ireland Building
netaliu -		DF	Regulations (2020)
Czech Republic	_	Sunlight Duration	Regulation No. 268/200 about technical requirements for building
Estonia	_	Sunlight Duration	RT I: 2002 Building Cod
Slovakia	_	Sunlight Duration	Regulation No. 532/200 & Regulation No. 532/200
	Hungary Slovenia Sweden - Spain - Ireland - Czech Republic -	Image: storia         Image: storia           Germany         Visual connection to the outside           Sufficient daylight         Measures to limit           Base         Image: storia           Croatia         Image: storia           Hungary         Image: storia           Slovenia         Image: storia           Sweden         Image: storia           Spain         Image: storia           Ireland         Image: storia           Czech         Image: storia           Czech         Image: storia           Estoria         Image: storia	BelgiumDistance from windowsGermanyVisual connection to the outsideWindow sizesSufficient daylightDFMeasures to limit glare—Croatia—WFRHungary—WFRSlovenia—WFRSlovenia—WFRSlovenia—WFRImage: Spain—WFRSpain—WFRImage: Spain—WFRImage: Science to sunlightDFSpain—WFRImage: Spain—WFRImage: Science to spaces—Image: Spain—WFRImage: Science to spaces—Czech Republic—Sunlight DurationEstonia—Sunlight Duration

CONTINENT (cont.)	COUNTRY (cont.)	REQUIREMENTS (cont.)	METRICS (cont.)	DOCUMENT (cont.)
Europe	Turkey		WWR	Turkish National Building Regulation (2023) / Energy Performance Regulation in Buildings
		Exterior openings	Opening percentage Window sizes	-
		Lighting – Natural Light	Minimum frontage distance WFR Area increase	<ul> <li>International Building Code, International Code</li> <li>Council (2024)</li> </ul>
			factor	
		Fenestration	Fenestration area VT	2020 Energy Conservation
	USA	Sidelit zone	Minimum window area	- Construction Code of New York State (ECCCNYS)
		Light and ventilation	WFR	Arizona Manufactured Home Construction and Safety Act (2021)
			WFR	
			VLT	<ul> <li>California Code of</li> <li>Regulations – Building</li> <li>Energy Efficiency</li> <li>Standards (USA) (2022)</li> </ul>
		Light and ventilation	Window sizes	
			WWR	
			SRR	
North America		Lighting	WFR	California Building Code - Title 24, vols. 1 & 2 (2022) (USA)
		Egress Windows or Doors for Bedrooms	Minimum	
			opening area	_
			Maximum height	British Columbia Buildi Code (2024)
			of openings	
			Maximum glazed	
			area	
			Window area	-
			IILE	
	Canada		ILEA	-
	Callada		Factor for	National Energy Code of Canada for Buildings
		_	Daylight Harvesting	
			Daylight Supply	(2020)
			Factor	-
			Effective	
			luminous	
			transmittance	
		Lighting	head height	National Electric Code (2021)
South America		Spaces' ventilation	WFR	Rio de Janeiro's Buildin Construction Code (Lei Complementar n.198/2019)
	Brazil	and lighting	Windows connected with exterior	
		Occupancy Control	front, side and rear setbacks	Rio de Janeiro's Law of Land Use (LUOS
			lightwells	n.57/2018)

CONTINENT (cont.)	COUNTRY (cont.)	REQUIREMENTS (cont.)	METRICS (cont.)	DOCUMENT (cont.)	
		Lighting and	lightwells	Brasília's Building Construction Code (Lei	
		Ventilation	WFR	n.6138/2018) and Annex IV of Decree 39272/2018 (Decreto n.39.272/2018)	
		Occupancy	front, side and rear setbacks	Belém's Law of Land Use (LCCU 1999)	
		Land Usage and Occupancy Control	front, side and rear setbacks	Curitiba's Law of Land Use (2019) and Decree n. 1001 (2020)	
		Residential Use	front, side and rear setbacks setbacks between	Maceió's Urbanism and Building Code (2006)	
		Land Occupancy	buildings front, side and rear setbacks	Recife's Law of Land Use (2019)	
		Technical Provisions – Implementation	setbacks from plot's boundaries		
South		Ventilation and Insolation Provisions	lightwells front, side and rear setbacks	COE São Paulo (2017)	
America	merica WFR Environmental lightwells	lightwells Distance from	Guía Boliviana de Construcción de Edificaciones (2015)		
		Ventilation of Indoor		Código de Urbanismo Y Obras – Gobierno Autónomo de Santa Cruz de La Sierra – TOMO III (2018)	
	Chile	Of the grouping of the buildings and their relationship with the	Height of building x Distance to the offset	General Urban Planning - and Construction Ordinance – OGUC (2020) -	
		ground habitability conditions	Grazing angle Distance to windows		
			Maximum window area		
		Health assistance buildings Schools and Student	total minimum windows area % of floor area -		
Oceania		households Illuminance of	daylighting Emin Area of glazing		
		habitable spaces	VLT head height Area of glazing	G7 Natural Light Acceptable Solution G7/AS1 (2021)	
	New Zealand	Awareness of the outside environment	Window sizes Emin		
	Zealand	Lealand	GW VLT OOA AEOA	G7 Natural Light Acceptable Solution G7/AS2 (2021)	
		Awareness of the outside environment	Area of glazing Window sizes		

CONTINENT	COUNTRY	REQUIREMENTS	METRICS	DOCUMENT (cont.)
(cont.)	(cont.)	(cont.)	(cont.)	
		Illuminance of habitable spaces	DF	G7 Natural Light Verification Method
		Awareness of the	Area of glazing	- G7/VM1 (2021)
		outside environment	Window sizes	G// VIII (2021)
		Natural Lighting	$\mathrm{DF}_{\mathrm{avg}}$	_
	Australia	Methods and extent of -	WFR	National Construction
	Australia	natural light -	setbacks	Code (NCC) (2022)
			Window sizes	_
				Natural Lighting
	Japan	—	WFR	Regulation – Building
Asia				Standards Act (2023)
Asia				GB 55016:2021 – General
	China	—	DF	code for building
				environment
				Unified Building Law
Africa	Egypt	—	WFR	n.119/2008 and Ministerial
	0.71			Decree no.114/ 2009

Source: AMORIM; PINHEIRO (2024).

Building and Urban Codes and Regulations are the documents with less definitions of requirements. Most of the documents, as shown in Table 12, do not even have clear requirements about daylight. When requirements are defined, as those refer to an enormous quantity of different aspects, the names are too generic: "Spaces' ventilation and lighting", "Occupancy", "Residential Use", "Habitability Conditions", "Technical Provisions – Implementation", "Environmental Conditioning", among others. Even though there are some similar requirements, the Codes and Regulations group is the less homogenic and, hence, the most difficult to harmonize.

However, the metrics frequently repeat, which indicates some pathways to harmonization, considering the aspects they refer to — openings' percentage related to floor or wall areas, setbacks, obstruction and shadowing angles, etc.

### 4.1.4. Guidelines

In the international context, guidelines are not very common in many countries. This may justify why only a few documents were found — from Europe (5), South American (3) and Asian (2) countries. The building guidelines accessed through the primary documents collection and the survey are in Table 13.

Table 13 Guidelines received and analysed in this research.

(SLL; CIBSE, 2014) (POCKLINGTON FOR PROFESSIONALS, 2015)
(LITTLEFAIR et al., 2022)
(HBA, 2018)
ESTONIAN GOVERNMENT, [s.d.])
(TURKISH ENVIRONMENT AGENCY, 2017)
(UL LLC, 2020)
(REPUBLICA DE COLOMBIA, 2013)
(INNOVA CHILE, 2012)
(BUSTAMANTE et al., 2009)
(ARCHITECTURAL
NSTITUTE OF JAPAN, 2010)
(BCA GREEN MARK, 2022)

Source: AMORIM; PINHEIRO (2024).

From **United Kingdom**, "SLL Lighting Guide: Lighting for the Built Environment – LG 10/2014: A guide for designers" works mostly with the  $DF_{ave}$ , describing values in order to ensure a well daylit room in work or residential spaces. DA is mentioned, but no target value is recommended, instead, a simulated calculus aims at a target value of 300 lux, using a formula that involves DA. Also, UDI is mentioned, but only with two ranges. SLL also defines four classification levels of outside views, stating their importance to mental health and metabolism regulation. Also from **UK**, "Daylighting in older people's housing" is a guideline specific for the design of housing for the elderly. Some of the requirements found in it are  $DF_{ave}$ , exposure to sunlight, views out, setbacks between buildings, angle of visible sky and angle of obstruction (SLL; CIBSE, 2014).

The last guideline from the **UK** is "Site layout planning for daylight and sunlight: a guide to good practice" (LITTLEFAIR et al., 2022), which displays requirements and metrics directly related to Right to Light Regulation evaluations and British version of EN 17037. The document is also known as "BRE Daylight and Sunlight" and presents as metrics Annual Probable Sunlight Hours (APSH), Vertical Sky Component (VSC), Target Illuminance (ET), obstruction angles, spacing-to-height ratio, sunlight for open spaces and views out.

By its turn, "TNO Sunlighting 2018" (**The Netherlands**) describes the minimum sunlight hours a window must be able to receive, through "target daily sunlight hours", which can be set in two different ways: the light norm and the strict norm (HBA, 2018).

The **Estonian** "Guidelines for calculating the duration of direct sunlight" is a guideline focused on the exposure to sunlight in permanent living spaces, schools and healthcare institutions, being mandatory for these buildings, and not mandatory for temporary accommodations. This guide allows variation of the amount of exposure to sunlight, taking into account if the duration is continuous or interrupted, as well as the percentual of the areas or quantity of rooms that meet the requirements (ESTONIAN GOVERNMENT, [n.d.]).

In **Turkey**, "Green certificate regulation for buildings and settlements" states that daylight provision and views out should be complied according to EN 17037, while illuminance uniformity and Mean DF must follow "British Standard BS 8206 Part 2". Regarding glare, the Certificate recommends that openings should have solar shading systems to avoid glare occurrence (TURKISH ENVIRONMENT AGENCY, 2017).

The Resolución 0549 de 2015, from **Colombia**, in the "Annex I" (Guía de Construcción Sostenible para el ahorro de agua y energía em las edificaciones) focus on the energy and water savings in buildings. Annex I brings several metrics, such as the compliance of DF values from RETILAP, WWR values, as well as vertical and horizontal obstruction angles of solar protections for openings (REPUBLICA DE COLOMBIA, 2013).

In **Chile**, "Manual of Passive Design and Energy Efficiency in Public Buildings (2012)" and "Energy efficiency guide for social housing (2009)" are important guidelines to architecture professionals that have daylight requirements, both with static metrics and geometric metrics: DF and WFR (BUSTAMANTE et al., 2009; INNOVA CHILE, 2012).

The "Standards for Design and Maintenance of Windows and Openings on Interior Lighting and Visual Environment" (**Japan**) provides recommendations for work and residential spaces. Currently, the main metric is still DF. However, the newest revision, scheduled for 2024, will take into account as requirements: for work spaces, the views out, daylight provision through vertical illuminance, glare evaluation through the metrics Predicted Glare Sensation Vote (PGSV); for residential spaces, both the overall daylight

provision and the views out will be evaluated through WFR (ARCHITECTURAL INSTITUTE OF JAPAN, 2010).

From **Singapore**, the "Daylight Reflectance Design Guide" is a document with orientations specific to buildings with a high reflective envelope. It addresses the distance between buildings to estimate the influence of reflected glare on the surroundings, as well as the WWR — as it is one of the main features that allows the occurrence of glare through the penetration of reflected sunlight rays — and simulations to evaluate DGP. DGP values are the same found in EN 17037 (BCA GREEN MARK, 2022).

Some guidelines, in the same way as standards, already contain some requirements about non-visual effects of daylight. In primary documents collection campaign, only one guideline approached non-visual effects: The **American** "Underwriters Laboratories DG 24480: Design Guideline for Promoting Circadian Entrainment with Light for Day-Active People". UL DG 24480 approaches non-visual effects of light through the metric Circadian Stimulus (CS), which characterizes a light stimulus as it affects human melatonin suppression and the human circadian system more broadly. CS helps to comprehend the level of alertness the human metabolism reaches, according to the level of illuminance from daylight or from other sources (UL LLC, 2020). The following Table 14 summarizes the daylight requirements found in the guidelines analysed.

CONTINENT	COUNTRY	REQUIREMENTS	METRICS	DOCUMENT	
		_	$\mathrm{DF}_{\mathrm{avg}}$		
		Daylight calculations	DA		
			UDI		
		Internal space	AVS		
		planning	head height		
Europe UK		UK Initial design Considerations – Building positioning and obstructions Views in and out	Obstruction angle		
	UK		VSC	SLL Lighting Guide	
			APSH	APSH	10:2014
			Light transmittance		
			of glazing		
			Horizontal Sight		
				Angle	
			Layers		
			Distance from		
			windows		

Table 14 Daylight requirements found in guidelines.

CONTINENT (cont.)	COUNTRY (cont.)	REQUIREMENTS (cont.)	METRICS (cont.)	DOCUMENT (cont.)		
(conta)	(cont.)	(contr)	DF <sub>avg</sub>			
			area of glazing	-		
			setbacks between	-		
		Light from the sky	buildings	De l'aldar la alla		
			AVS	- Daylighting in older		
			AO	- people's housing		
		Sunlight Availability	APSH	- (2015)		
		Window design:	Sill height	-		
		aspects	Layers			
		Sunlighting	APSH	_		
		Light from the sky	VSC	_		
	UK		Obstruction angle $\gamma$	_		
			ET	_		
		Interior daylighting	ETM	_		
		recommendations	D (50%)	_		
			D (95%)	BRE daylight and		
		Alternative to skylight and sunlight access	Spacing-to-height ratio	sunlight (2022)		
Europe			Horizontal sight	-		
			angle			
		View	Layers	_		
			Outside distance of the view	-		
	The Netherlands	_	Target daily sunlight hours	TNO Sunlighting (2018)		
	Estonia	Insolation	Duration of Insolation	Guidelines for calculating the duration of direct sunlight [n.d.]		
			DF			
			DFm	-		
			Spatial daylight	-		
		Daylight provision	illuminance			
			Illuminance	-		
			uniformity	Green certificate		
	Turkey		Horizontal Sight	regulation for buildings		
		Assessment for	Angle	and settlements (2017)		
		views out	Layers	-		
			Distance	-		
		Glare	DGP	-		
		Exposure to sunlight	Exposure to Sunlight	-		
			DF			
		Daylight	Vertical illuminance	-		
			Solid angle of	- Standarda far Daaian		
			windows	Standards for Design and Maintenance of		
			Distance to the	Windows and		
Asia	Japan	View	outside obstacles			
			Overall visible	Openings on Interior Lighting and Visual		
			volume	Environment (2024)		
			Predicted Glare	$\_$ Linvironment (2024)		
		Glare	Sensible Vote			

# (Cont. Table 14) Daylight requirements found in guidelines.

CONTINENT (cont.)	COUNTRY (cont.)	REQUIREMENTS (cont.)	METRICS (cont.)	DOCUMENT (cont.)	
	<u>;</u>		Area of windows	Standards for Design and Maintenance of Windows and	
	Japan	Daylight/View	WFR	Openings on Interior Lighting and Visual Environment (2024)	
Asia			Setbacks between buildings		
	Singapora	Site analysis	Height ratio	Daylight Reflectance	
	Singapore		WWR	Design Guide (2022)	
		Glare evaluation	DGP	_	
North America	USA	Circadian entrainment – calculation procedures	CS	Underwriters Laboratories DG 2448 (2020)	
	Colombia	Good practices – Daylight	DF	D. 1.1. 0540/2015	
		Energy – Passive	WWR	<ul> <li>Resolution 0549/2015</li> <li>Annex I</li> </ul>	
		Strategies	VSA		
		Stategies	HSA		
South America		Daylighting	DF	Manual of Passive Design and Energy	
America		Strategies	WFR	Efficiency in Public	
	Chile		TL	Buildings (2012)	
	Chine	Lighting Comfort	WFR	Energy efficiency	
		Daylighting Strategies	DF	guide for social housing (2009)	

(Cont. Table 14) Daylight requirements found in guidelines.

Source: AMORIM; PINHEIRO (2024).

In Guidelines, requirements also have very different nomenclatures. That is possibly due to the specificity of the documents, which are dedicated to particular aspects of building construction. Some examples are: "Internal space planning", "Initial design considerations – Building positioning and obstructions", "Alternative to skylight and sunlight access", "Lighting Comfort" — even though the metrics mostly repeat among them. However, some requirements names are not that different, and the use of the same metrics supports the harmonization process: "Daylight calculations", "Light from the sky", "Daylight", "Good practices – Daylight", "Daylighting Strategies".

## 4.2. Classification of requirements and metrics

Daylight requirements have improved rapidly, with multiple discussions that often result in various metrics and system proposals. This defies designers to work with metrics and reference documents with little or no overlaps. Consequently, it is common that professionals end up relying mostly on personal experience.

The worksheet elaborated through the research has three main goals: to list all documents analysed, to account for the requirements found — along with their metrics and parameter values — and comprehend the representation of countries and continents. These indicators allow to understand how requirements and metrics found distribute by type of document, countries, climates.

The analysis of the documents unfolded a variety of possible requirements, with different names and concepts — some more specific and detailed, others too vague or without clear definitions. Some examples of documents with clear definitions of requirements are among Standards and Rating Systems. Some Rating Systems tend to have different, more original names for requirements — "Healthy interior environment" (LIVING FUTURE ORG., 2019), "Passive Visual Comfort" (GOBIERNO DE CHILE, 2022), etc. — but mostly, the requirements are not different from those found traditionally in Standards.

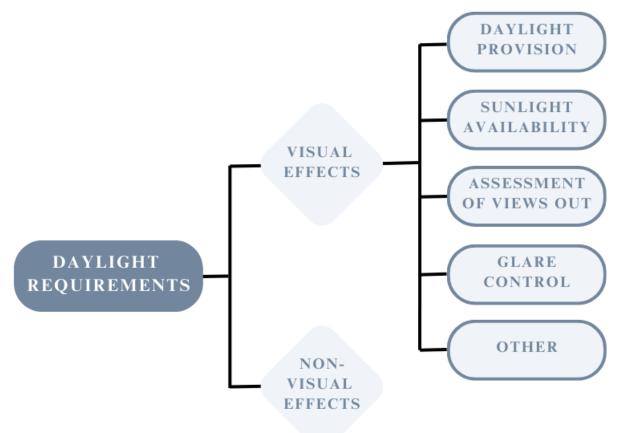
On the other hand, a great number of Building and Urban Codes and Regulations do not present requirements or, when presented, the concepts are not clearly defined or do not inform precisely the scope of coverage. A reason for that could be that historically, only the metrics are presented without defining the aims, while requirements are intuitive, in a certain way. Nonetheless, some themes were common within the analysis of requirements:

- daylight provision, like in Daylight Provision (ABNT, 2024; CEN, 2021b), Sufficiency of Daylight Illuminance (IES, 2012, 2023a), Daylight Sufficiency (ABNT, 2013a), Daylight Calculations (SLL; CIBSE, 2014), Light Exposure (IWBI, 2023), Light and Illumination (CASBEE, 2014);
- sunlight availability, as in Exposure to Sunlight (ABNT, 2024; CEN, 2021b), Potential Risk of Excessive Sunlight Penetration (IES, 2012, 2023a), Sunlighting (POCKLINGTON FOR PROFESSIONALS, 2015), Insolation (ESTONIAN GOVERNMENT, [s.d.]);
- assessment of views out, like on assessment of views out (ABNT, 2024; CEN, 2021b), windows and view (BSI, 2008), views in and out (SLL; CIBSE, 2014), quality views (GBC BRASIL, 2014; USGBC, 2022), view out (BRE, 2021, 2023);

- glare control, as in protection from glare (ABNT, 2024; CEN, 2021b), glare evaluation (BCA GREEN MARK, 2022), Absence of glare in daylight (DGNB SYSTEM, 2023); and
- non-visual effects, like Daylight as a non-visual stimulus (ABNT, 2024), ipRGCinfluenced responses to light (ISO; CIE, 2023), Circadian Light Design (IWBI, 2023), Circadian entrainment (UL LLC, 2020).

There are also the specific cases. The Energy related requirement normally refers to minimum daylight quantities to be provided in order to replace electrical light and improve energy efficiency in buildings, so this was grouped into the "Daylight provision" category. In a similar way, "Assessment for Views Out" is a requirement that has both geometric and non-geometric metrics. By semantics, the requirements were grouped approaching similar aspects into macro themes: visual effects — with daylight provision, sunlight availability, glare control, assessment of views out — and non-visual effects (Figure 8).

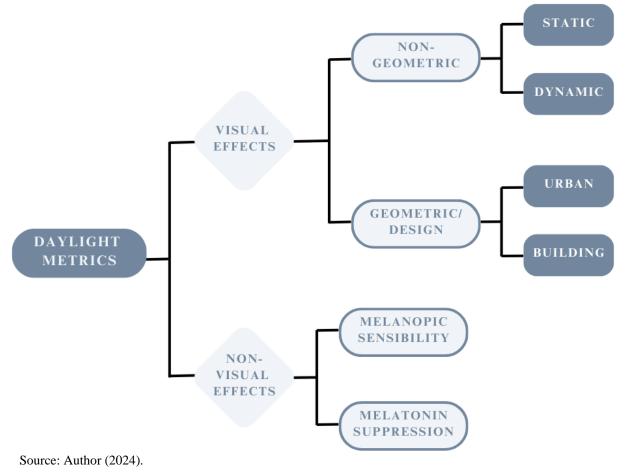
Figure 8 Classification of Daylight Requirements found in documents analyzed.



Source: Author (2024).

The related imprecisions in requirements, whether regarding their meanings, clear concepts or even the existence of requirements in documents caused the harmonization process to converge towards the classification of metrics. 120 metrics were found on documents collected. They are classified in **non-geometric**, **geometric/design** (for visual effects) and **melanopic sensibility**, **melatonin suppression** (for the non-visual effects). Among the non-geometric metrics, there are the static and the dynamic metrics — where DF, DA, sDA, UDI, etc are found — focused on the daylighting performance itself, even though not mentioning how to achieve the results through building design. Geometric/Design metrics are the largest category found, composed by metrics regarding the urban and the building levels — with criteria like setbacks, land occupancy, angles of obstruction and shadowing, among others. At the building level, window features are the most mentioned aspects — e.g. dimensions, proportion of openings by wall or floor area, light transmission properties, among others (Figure 9). The occurrence of metrics in documents can be seen in Table 15 and the specificities regarding non-geometric and geometric/design metrics are discussed on following topics.

Figure 9 Classification of daylight metrics found in this research.



REQUIREMENT	CLASSIFI CATION	ASPECT	METRICS	TOTAL	STANDARDS	RATING SYSTEMS	GUIDELINES	BUILDING AND URBAN CODES / REGULATIONS
			Maintained	1	1			
			illuminance Standard					
			Illuminance	1	1			
			Vertical Illuminance	1			1	
			Illuminance	1			1	
			uniformity	1			1	
			Illuminances	1		1		
			Average Daylight Illuminance	2		2		
			Minimum Daylight	1		1		
	NON- GEOMETRIC	STATIC	Illuminance Daylight Illuminance	1		1		
			Minimum	2	1	1		
			Illuminance Illuminance	2				2
			Sky Factor	1				<u> </u>
			Vertical Sky Component	2			2	1
			Daylight Factor	40	15	13	5	7
DAYLIGHT PROVISION			Average Daylight Factor	17	2	4	2	9
			Target Daylight Factor	4	2	1	1	
			Mean Daylight	1			1	
			Factor	1			1	
			Target Illuminance	9	4	3	1	1
			Minimum Target	4	3			1
			Illuminance Spatial Daylight	9	3	6		
			Autonomy Useful					
		DYNAMIC	Daylight Illuminance	4	2	1	1	
			Continuous Daylight Autonomy	1	1			
			Maximum Daylight Autonomy	1	1			
			Annual Daylight Exposure	1	1			
			Basic Daylight	1			1	
			Autonomy					

REQUIREMENT (cont.)	CLASSIFI CATION (cont.)	ASPECT (cont.)	METRICS (cont.)	TOTAL (cont.)	STANDARDS	<b>RATING</b> SYSTEMS	GUIDELINES	BUILDING AND URBAN CODES / REGULATIONS
			Daylight Autonomy	5	2	3		
			Useful Daylight Illuminance Exceeded	1		1		
			Minimum illuminance by area by time	1				1
			Illuminance in space and time	2		1		1
			Daylight Supply Factor	3	2			1
		DAYLIGHT + ENERGY	Daylight Dependency Factor	3	2			1
			Factor for daylight harvesting	1				1
		DYNAMIC	Sunlight Exposure	2	2			
			Exposure to sunlight	6	2	2		2
	NON- GEOMETRIC		Sunlight Duration	6	3			3
			Target daily sunlight hours on a façade	1	1			
SUNLIGHT			Annual Sunlight Exposure	6	3	3		
AVAILABILITY			Annual probable sunlight hours	3			3	
			Sunlight to open amenity 	1			1	
			Duration of insolation	1			1	
			Annual Sunlight Hours / Direct Sunlight Hours (ASH)	1	1			
			Daylight Glare Probability	10	6	3	1	
GLARE CONTROL	NON- GEOMETRIC	DYNAMIC	Predicted Glare Sensation Vote (PGSV)	1			1	
		STATIC	Daylight Glare Index	3	2	1		
ASSESSMENT OF VIEWS OUT	GEOMETRIC/ DESIGN	STATIC	Horizontal sight angle	5	3		2	

REQUIREMENT (cont.)	CLASSIFI CATION (cont.)	ASPECT (cont.)	METRICS (cont.)	TOTAL (cont.)	STANDARDS	RATING SYSTEMS	GUIDELINES	BUILDING AND URBAN CODES / REGULATIONS
			Layers	19	4	9	4	2
			Outside distance of the view	4	3		1	
			occupied area	2		2		
			Distance to windows	3		1		2
ASSESSMENT OF VIEWS OUT	GEOMETRIC/ DESIGN	STATIC	Solid angle of windows	1			1	
	DESIGN		Distance to the outside obstacles	1			1	
			Overall visible volume	1			1	
			External Obstruction	1		1		
			Distance from windows	9		5	1	3
	GEOMETRIC/ DESIGN		Window-to- floor ratio (WFR)	36	4	4	2	26
			Window-to- floor ratio of combined areas	1	1			
			Window-to- wall Ratio (WWR)	9	1	3	3	2
			Glazing-to-wall ratio (GWR)	1				1
			Minimum sizes of windows	1				1
			Maximum glazed area	1				1
SIZES /			Maximum window area	1				1
PROPORTIONS		STATIC	Minimum window area	2				2
			Minimum 'equivalent aperture surface area'	1				1
			Minimum aperture surface area	1				1
			Minimum opening area	1				1
			Window sizes	13		4		9
			Area of glazing	4			1	3
			Area of windows	2			1	1
			Opening areas	1				1

REQUIREMENT (cont.)	CLASSIFI CATION (cont.)	ASPECT (cont.)	METRICS (cont.)	TOTAL (cont.)	STANDARDS	RATING SYSTEMS	GUIDELINES	BUILDING AND URBAN CODES / REGULATIONS
			Fenestration area	1				1
			Envelope glazing area	1		1		
			Vertical envelope glazing	1		1		
			Opening percentage	1				1
			Window % of surrounding wall area (related to view)	1		1		
SIZES /	GEOMETRIC/	STATIC	Head height	3			1	2
PROPORTIONS	DESIGN		Sill height	2			1	1
			Maximum height of openings	1				1
			Lightwells	3				3
			Skylight area	1	1			
			Translucent skylight portion of roof surface	2		2		
			Fenestration area (skylight)	1	1			
			Skylight Roof Ratio	1				1
			Minimum setbacks from window to outside	2	2			
			obstacles obstacles Setbacks from plots' boundaries	3				3
			Front, side and rear setbacks	5				5
SETBACKS / DISTANCES / HEIGHTS	GEOMETRIC/ DESIGN	BUILDING	Minimum frontage distance	1				1
			Maximum height of openings	1				1
			Floor to ceiling height	1		1		
			Length of zone	1	1			
		URBAN	Setbacks between buildings	3			2	1

REQUIREMENT (cont.)	CLASSIFI CATION (cont.)	ASPECT (cont.)	METRICS (cont.)	TOTAL (cont.)	STANDARDS	RATING SYSTEMS	GUIDELINES	BUILDING AND URBAN CODES / REGULATIONS	
			Minimum setbacks from outside obstacles	2	2				
			Setbacks	1				1	
			Building's ratio	1				1	
SETBACKS /	GEOMETRIC/		Maximum height	1				1	
DISTANCES / HEIGHTS	DESIGN	URBAN	Height ratio	1			1		
illionits			Spacing-to- height ratio	1			1		
			Height of Building x distance of the offset	1				1	
			Height to width	1				1	
	GEOMETRIC/ DESIGN	BUILDING	Obstruction angle	4			2	2	
			Vertical shadowing angle	1			1		
			Horizontal shadowing angle	1			1		
			Overhang Obstruction Angle	3		1		2	
ANGLES			Average exterior obstruction angle	1				1	
			Vertical shadow angle / profile angle	1	1				
			Angle of visible sky	3			2	1	
		URBAN	Angle of obstruction	1			1		
			Overshadowing angle	1		1			
			Average urban obstruction angles	1		1			
			Grazing angle	1				1	
GLAZING	GEOMETRIC/	PHYSICAL	Minimum light transmittance	2	1			1	
PROPERTIES	DESIGN	RTIES DESIGN	PROPERTIES	Visible light transmittance	15	3	9		3

REQUIREMENT (cont.)	CLASSIFI CATION (cont.)	ASPECT (cont.)	METRICS (cont.)	TOTAL (cont.)	STANDARDS	RATING SYSTEMS	GUIDELINES	BUILDING AND URBAN CODES / REGULATIONS
		PHYSICAL PROPERTIES	Visible light transmittance/ solar heat gain coefficient	1	1			
GLAZING PROPERTIES	GEOMETRIC/ DESIGN		Effective luminous transmittance	1				1
			Obstruction or distortion	1		1		
	GEOMETRIC/ DESIGN AND NON- GEOMETRIC	OTHER	Luminance levels in space	1			1	
OTHERS			Colour rendering index	1	1			
			Ceiling, walls and floor reflectance	1	1			
	NON- GEOMETRIC	MELANOPIC SENSIBILITY	Melanopic Equivalent Daylight Illuminance	6	4	2		
NON-VISUAL EFFECTS			Equivalent Melanopic Lux	2	1	1		
		MELATONIN SUPPRESSION	Circadian Stimulus	3	1	1	1	
Source: Author		OTHER	Photopic Illuminance	1	1			

Source: Author (2024).

### 4.2.1. Visual effects: non-geometric metrics

A significant part of found metrics are non-geometric, with numerical parameters for an aimed performance in terms of the respective requirements. In that way, metrics can be related to Daylight Provision, Views Out, Sunlight Availability, Glare Control and Nonvisual Effects. Non-geometric metrics provide an information that is already a criterium in itself, since it allows comparison and a way of evaluation. They measure, express and evaluate daylight according to different variables. Most of metrics that account for the amount of daylight inside rooms take into account basic criteria like illuminance and luminance (BOUBEKRI, 2008). Illuminance is the variable that describes the measurement of the amount of illuminating a given surface, while luminance is the amount of light reflected from surfaces to human eyes (TREGENZA; WILSON, 2011). Most metrics involving daylight provision measure illuminance: according to exterior sky, to the combination of sunlight and skylight, to the changes in visibility and the measured illuminance due to reflections, etc. Although illuminance has predominated for a long time as an indicator for metrics, both visual and non-visual effects, in the last few years, luminance has been accounted also, due to the changes in visual tasks, the increments of technology and the creation of metrics focused on the vertical plane. However, non-geometric metrics do not provide input for building and urban design, since those cannot provide enough information about configuration and properties of buildings.

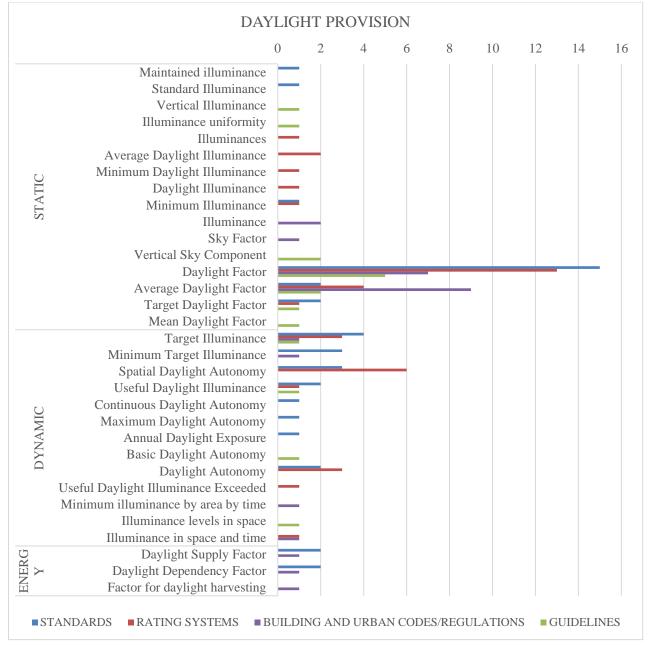


Figure 10 Non-geometric metrics regarding the Daylight Provision requirement.

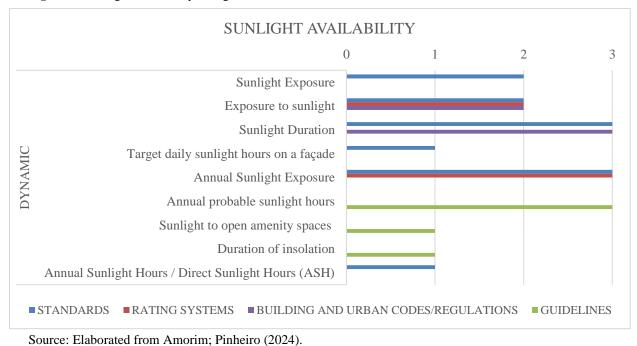
Source: Elaborated from Amorim; Pinheiro (2024).

As Figure 10 Shows, Daylight Factor — and its variations, like  $DF_{avg}$ , Mean DF, etc — remain the most used metrics in all documents, especially on Standards and Rating Systems. This is partly explained by the wide use of this metric since the first half of the 20th century. As CBDM metrics only emerged in the 1990s, although scientific research encourages their use due the multiple benefits and advantages regarding climatic features, are not still widely used in documents and in professional practice. Also, the use of DF is simpler to calculate or estimate, which secures DF being the most known and used metric. In a European context, this is a smaller issue, since DF is focused on diffuse illuminance given by overcast skies. In sunny climates like Brazil, Singapore, Colombia and others, though, DF distorts the results by the lack of accountability of sunlight in calculations. That way, openings for daylighting can be overestimated, causing problems like excessive heat load gains, glare occurrence and even the increase in energy consumption due to the use of air conditioning.

The dynamic metrics mostly used are Target Illuminance and Spatial Daylight Autonomy.  $E_T$  and sDA are especially used in Standards and Rating Systems, as well, but on the contrary of DF, have very few applications on building and urban codes and regulations. The other found metrics are similar to the most popular ones, but with slightly different names — like this related to daylight illuminance, and those on the Daylight Autonomy and Useful Daylight Illuminance spectrum. They could have been considered under the same names, but this could have caused the loss of important information, like the applications and variations within the concepts.

Regarding sunlight, the main metrics mentioned are Exposure to Sunlight, Sunlight Duration and Annual Sunlight Exposure (ASE) (Figure 11). Mostly, the metrics regarding sunlight try to embody direct sunlight inside rooms, especially in places with winter seasons, when sunlight is most wanted. Besides the thermal aspect, sunlight is welcome in healthcare and education facilities due to its psychological benefits to learning process and to the recovery from diseases. Exposure to Sunlight and Sunlight Duration request a minimum solar incidence indoors due to thermal reasons, commonly expressed in a number of hours — i.e., 1,5h, 3h or 4h of sunlight indoors. On the other hand, ASE account for the maximum threshold of solar incidence, and incidence above those levels may result in thermal discomfort and glare occurrence — the usual parameter is a maximum of 1000 lux of solar incidence in 250h in a year.

Figure 11 Sunlight availability non-geometric metrics.



Glare occurrence is mostly estimated in documents through DGP, since it is a dynamic metric. DGI, instead, is a static metric and, even though it is used in some documents, DGP is acknowledged as the most trustable metric to understand users' perception about discomfort by glare due to daylight. Predicted Glare Sensation Vote (PGSV) is based on the average luminance of the whole window plane, whether it does not differentiate between uniform and non-uniform glare sources. The same happens to Daylight Glare Index (DGI), according to authors (KIM; AHN; KIM, 2008) (Figure 12).

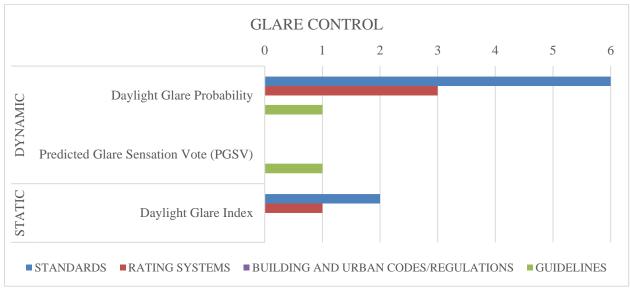


Figure 12 Occurrence of non-geometric metrics concerning glare control.

Source: Elaborated from Amorim; Pinheiro (2024).

### 4.2.2. Visual effects: geometric/design metrics

The geometric/design metrics are composed by those metrics related to the zoning of the urban fabric and the building design, also referring to physical characteristics of the building and urban surroundings that influence daylight indoors (TREGENZA; WILSON, 2011). These metrics — shading or obstruction angles, setbacks between the buildings and the sites' boundaries, windows' sizes according to indoor floor or wall area, etc (BOUBEKRI, 2008; DERVISHAJ; GUDMUNDSSON, 2024; TREGENZA; WILSON, 2011) — have been part of the architectural activities for a long time, since the conditions of each location always shaped buildings and their relation with the external environment. That way, geometric metrics directly support architectural activities.

The requirements related with the building and urban geometry have a different complexity than the ones related to other properties related to daylight, like illuminance and luminance (BOUBEKRI, 2008; CZACHURA et al., 2022). Usually, they were used as ways to calculate how daylight would behave indoors in buildings constructed before the computer-aided design (CAD) existed. Later, computer softwares made the calculations easier, but until nowadays there is no consensus on the way to evaluate sunlight access in the urban scale (DERVISHAJ; GUDMUNDSSON, 2024).

According to Czachura et al. (2022), even though there are plenty of metrics that evaluate daylighting inside rooms, there is still no consensus as to which ones are most suitable to evaluate solar access in building and in urban spaces. This fact, combined to the low expertise of professionals and the lack of simulation softwares dedicated to urban planning make the urban design assessments still scarce, for daylighting and for other topics as well. For that reason, many practitioners have been advocating easy and efficient evaluation metrics to the urban design activities (CZACHURA et al., 2022).

Even considering this gap, daylight and sunlight evaluations in the urban scale are usually made through geometric/design metrics. That is, they allow measuring the influence of the outdoor environment in daylighting indoors, as well as the effects of buildings on sites, over each other, and in surroundings in the provision of daylight (CZACHURA et al., 2022).

Figure 13 displays the metrics that assess views out. Within the analysis, usually, documents evaluate the content of the view, the width of the windows and the distance from

the openings to the contents in sight. Respectively, the metrics for those criteria are layers, horizontal sight angle and distance from windows to view, all of those considered static metrics, since the conditions are fixed once the building is ready for use.

Even with these existing metrics, not all documents that require views out to their spaces make such an objective evaluation. That is, in various documents, "views out" only appear as requirements, establishing that spaces should "provide visual contact with the outside" (BSI; ISO, 2019; CEN, 2013, 2021a), ensure "access to views in habitable spaces" (CERTIVEA, 2024b, 2024c; FUNDAÇÃO VANZOLINI; CERTIVEA, 2021), or "spaces should have openings that provide view of the surroundings" (MINISTRY OF TRANSPORT BUILDING AND HOUSING - DENMARK, 2018). Therefore, frequently views out are evaluated too subjectively and this fact hinders the definitions of what elements a view out should have to be considered pleasant and proper to occupants.

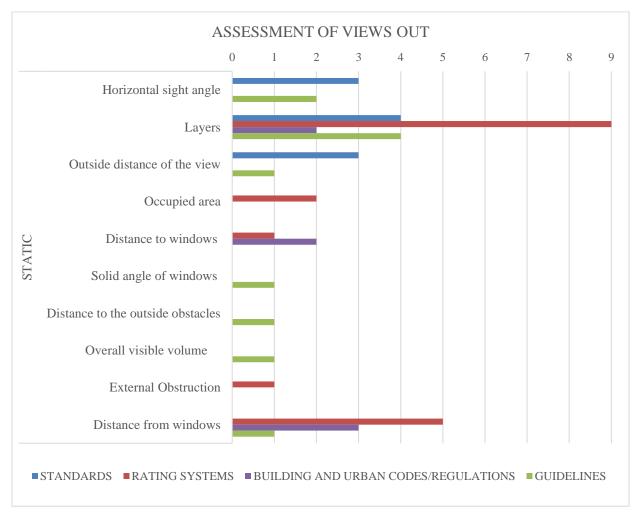
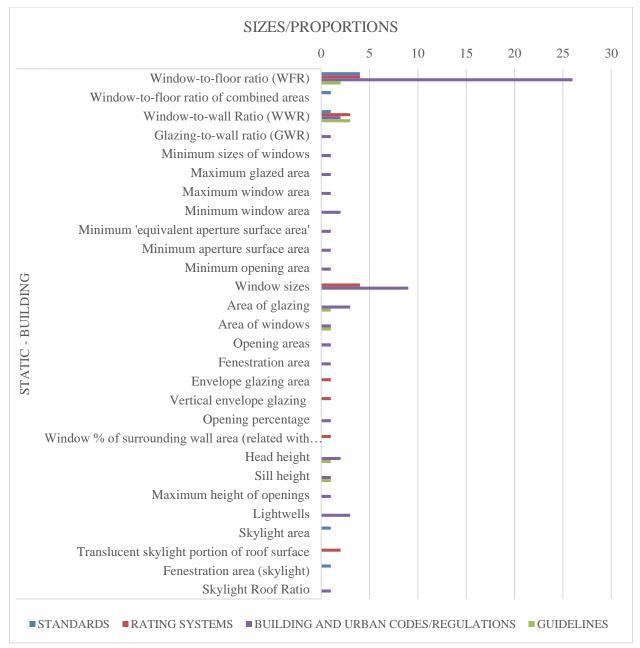


Figure 13 Assessment of views out metrics found in documents.

Source: Elaborated from Amorim; Pinheiro (2024).

Figures 14 and 15 below display the use of geometric/design metrics in documents analysed. Clearly there is a predominance of this kind of metrics in building and urban codes and regulations, with a wide application of WFR. The second most used metrics refer to window sizes and WWR. All of those account for the dimensions of windows and their proportions according to floor areas and facade areas. Regarding setbacks, distances and heights, metrics are found mostly in building and urban codes and regulations, being used mainly to design buildings and mediate their relations with the surrounding urban fabric.

Figure 14 Building level geometric/design metrics, regarding sizes/proportions openings, commonly found in documents.



Source: Elaborated from Amorim; Pinheiro (2024).

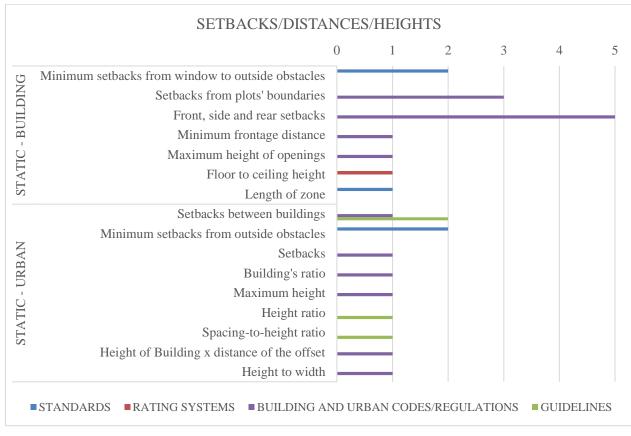
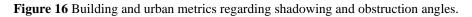



Figure 15 Geometric/design metrics about setbacks, distances, heights and ratios in building and urban levels.

Source: Elaborated from Amorim; Pinheiro (2024).

The metrics regarding angles can be both from the building and the urban levels. In the building level, those commonly express the shadowing and obstructions from elements on the façade or caused by buildings over themselves. Often, the shadowing devices vertical and horizontal shadowing, overhangs, exterior obstruction — are focused on the thermal aspect, protecting openings against excessive sunlight and heat loads. Nevertheless, those influence direct and diffuse daylight indoors, no-skyline view and even the views out, which means that they also require analysis under the daylighting point-of-view.

On the other hand, angles in the urban level express the influence of buildings among themselves and with other elements — that is, shadowing and obstructions caused by other constructions, sometimes indicating the occurrence of urban canyons, low or no access to daylight in the first floorplans, etc. Even though these metrics are used originally to comprehend how building influence and are influenced by the surroundings, shadowing and obstructions also impact daylighting indirectly. For that reason, angles are used mostly on guidelines and in building and urban codes and regulations (Figure 16).





Another type of metrics frequently found are those related to physical properties of glazing, which influence not only the quantity but also the quality of daylighting. Thus, as those are too specific features that are not usually part of the design practice, they receive special focus on rating systems. The reason is that the rating systems indeed encourage the best possible performance, and this aim involves directly the physical properties of materials, like the visible transmittance of glazing, minimum light transmittance, U-value, among others, in order to receive the best performance ranking possible (Figure 17).




Figure 17 Glazing physical properties metrics found in documents.

Source: Elaborated from Amorim; Pinheiro (2024).

### 4.2.3. Non-visual effects

Regarding non-visual effects, the main metrics found are Melanopic Equivalent Daylight Illuminance (mEDI), Equivalent Melanopic Lux (EML), Circadian Stimulus (CS) and Photopic Illuminance. The first two measure the effects of different lighting sources over through melanopic sensibility of light received by the ipRGCs. CS quantifies the melatonin suppression along the day, while Photopic Illuminance evaluates the vision of the human eye in well-lit conditions — which can be an input for the other non-visual effects metrics.

Metrics of non-visual effects are not found in building and urban codes and regulations, as Figure 18 shows — which demonstrates that the mandatory documents do not follow the most recent advances in daylighting. Consequently, professionals, decision-makers and other stakeholders are not yet beware of how physiological and psychological needs of occupants should influence building design, in order to provide the best visual and non-visual conditions. Thus, despite visual conditions may be sufficiently treated during design phases to assure that tasks can be properly developed indoors, that does not imply that those are the best conditions to provide the physiological benefits of lighting.

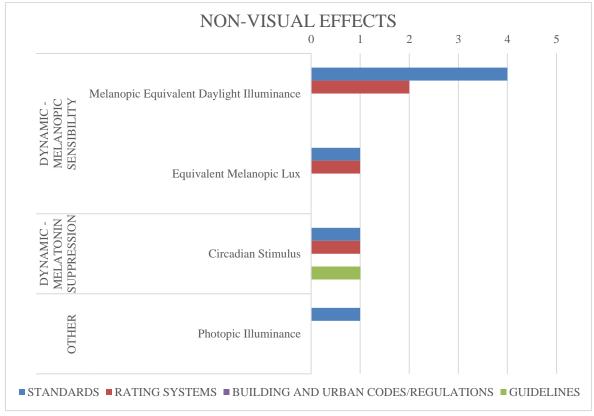


Figure 18 Non-visual effects metrics occurrence in documents.

Source: Elaborated from Amorim; Pinheiro (2024).

Other metrics found during the analysis of documents are expressed in Figure 18. About Colour rendering index (Ra) and Ceiling, walls and floor reflectances, mentioned in one standard, refer to the "indication of the colour rendering properties of a light source" and "the minimum requirements for the average luminance can be calculated from the recommended minimum illuminance multiplied by the recommended value of the wall, floor and ceiling reflectance", respectively (ISO; CIE, 2023). These metrics do not account daylight directly, though daylighting is a component of the lighting analysis (Figure 19).

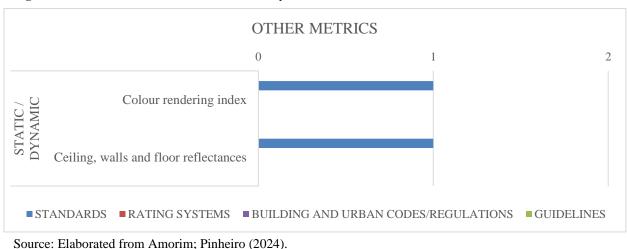


Figure 19 Other metrics found in documents analysed.

#### 4.3. Climate-based analysis

The climatic analysis of the requirements and metrics aims to visualize the use of metrics in documents and countries, in order to find out if climatic features interfere in the choice of daylighting criteria. As metrics were more deeply analysed during the documents collection, these are the focus of the climate-based analysis. The only requirement expressed on this analysis is "outside views", in order to reunite the components of views into a single term, for better visualization.

In the following Figures 20, 21 and 22, metrics were simplified to the most representative, meaning that the ones in the maps summarize similar concepts. That way, the 120 metrics found are expressed in maps through a total of 18:

• Metrics such as DF, DF<sub>avg</sub>, sDA, UDI, WFR, WWR, are shown separately, due to their greater representativity, as well as unique concepts;

- "Daylight Illuminance" gathers Standard Illuminance, Average Daylight Illuminance, Minimum Daylight Illuminance, Minimum Illuminance, Illuminance and others;
- "Daylight Autonomy" summarizes DA itself, Basic Daylight Autonomy, Continuous Daylight Autonomy and Maximum Daylight Autonomy;
- Target Illuminance (E<sub>T</sub>) is summed up with Minimum Target Illuminance (E<sub>Tmin</sub>);
- "Outside views" sums up Horizontal sight angle, Layers and Distance of view;
- "Sunlight Exposure" reunites Exposure to Sunlight, Sunlight Duration, Target daily sunlight hours on a façade, Sunlight to open amenity spaces, Duration of Insolation;
- "Annual Sunlight Exposure" (ASE) gathers ASE itself, with Annual Probable Sunlight Hours (APSH) and Annual Sunlight Hours (ASH);
- "Daylight Glare Probability" (DGP), Daylight Glare Index (DGI) and Predicted Glare Sensation Vote (PGSV) are represented together, under the subtitle "DGP/DGI";
- "Shadowing/Obstruction angles" summarize the variety of metrics about angles, such as Obstruction angle, Vertical and Horizontal Shadowing Angle, Overhang Obstruction Angle, etc;
- "Setbacks/distances" summarize nomenclatures such as Setbacks from plots' boundaries, Front, side and rear setbacks, Setbacks between buildings, Floor to ceiling height, Height of Building x distance of the offset, and others;
- "Window sizes/areas" refer to metrics that define linear sizes and areas of windows with no related percentual to floor or façade areas;
- "Visual Light Transmittance" (VLT) summarizes metrics like Minimum light transmittance, Effective luminous transmittance, and Visible light transmittance/ solar heat gain coefficient;
- "Non-visual effects" summarizes Melanopic Equivalent Daylight Illuminance, Equivalent Melanopic Lux, Circadian Stimulus and Photopic Illuminance.

Figure 20 shows a geographical distribution of metrics in all documents analysed. Under the climatic point of view, metrics found in documents were crossed with the classification proposed. Consequently, it is possible to infer that most metrics are applied regardless climatic features, since the same ones can be found in regions with substantial climatic differences. As an example, DF can be found in documents from Europe, from North and South America, from Asia and from Oceania. Even if the parameter values are different, DF is more efficient in climates with predominance of overcast sky, which is not the case in tropical regions. Nevertheless, this presence of DF in all regions can be explained by its grater familiarity to professionals, even if calculations are not properly made — that is, DF is applied based on interpretations of the usual value parameters, for example.

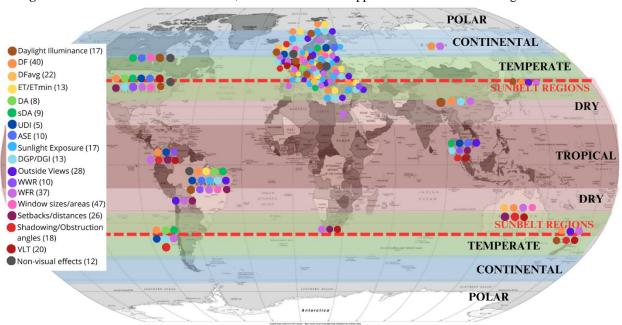


Figure 20 Metrics used in all documents, distributed within Koppen climates and Sunbelt regions.

Static geometric metrics are also found in all regions, mainly in Building and Urban Codes and Regulations. Besides, as shown in Figure 21 below, dynamic metrics are not commonly used in mandatory documents, even though static non-geometric metrics as DF are used. Nevertheless, some countries in Europe, Oceania and North America are starting to incorporate dynamic metrics — such as sDA, UDI, E<sub>T</sub>.

As for dynamic metrics, Exposure to Sunlight and Sunlight Duration are often applied in climates with stricter winter seasons, where sunlight is welcome due the thermal and psychological benefits, e.g. in northern Europe. In tropical regions, Sunlight Exposure and Sunlight Duration are uncommon. Instead, ASE is more used, due to concerns about an excessive amount of sunlight — and consequently higher heat loads; and DGP, since glare control is essential due to the great incidence of sun rays all year.

Source: Author (2024).

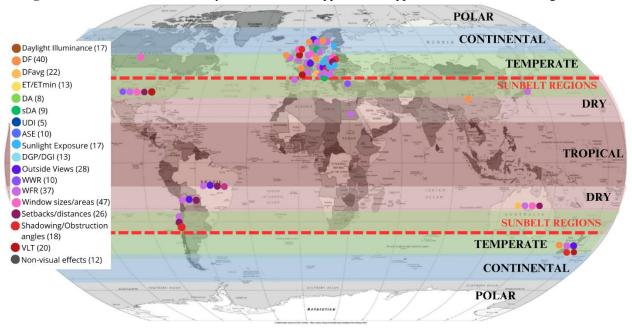


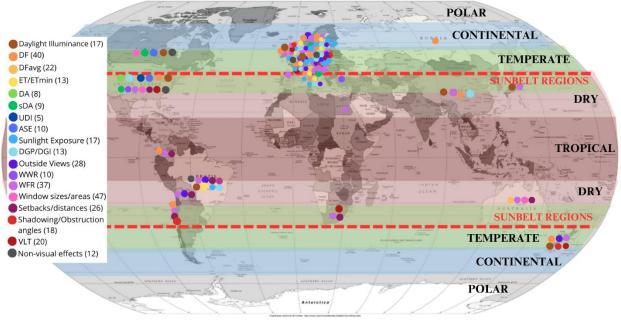
Figure 21 Metrics used in mandatory documents, overlapped with Koppen climates and Sunbelt regions.

Source: Author (2024).

Putting together mandatory documents and Standards (Figure 22), it is noticeable that Window-to-Floor Ratio (WFR), Window sizes, Setbacks and Daylight Factor (DF) are the most frequent, independently of the climatic features. The wide use of DF is the most problematic practice, because the parameter values are frequently similar, even when climates are completely different. This makes DF an unreliable metric in many places, especially those within the tropics and near Equator line, since those are frequently the warmest weathers and clearest sky patterns, in which the possible distortions caused by DF could cause great impairments to buildings and occupants. The other metrics usually adapt better to each climate conditions, but those still do not necessarily guarantee proper levels of daylight, neither avoid glare occurrence.

This group of documents expresses the tendency of Building and Urban Codes and Regulations to refer to Standards when regulating certain requirements — which makes Standards mandatory — at the same time that evidences that even Standards being mentioned in them, Codes and Regulations have not yet embodied dynamic metrics among recommendations. This keeps the scientific progress of daylighting disconnected from the mandatory demands and, consequently, from daily professional practice.

Figure 22 Metrics in Building and Urban Codes, Regulations and Standards, within Koppen climates and Sunbelt regions.



Source: Author (2024).

This first approach of climatic analysis is limited to the conceptual definitions of metrics, since the variables considered and the calculation methods are crucial to evaluate if a metric can be suitable, or not, for a certain climatic region. The parameter values, instead, are probably impossible to harmonize due to great variations — i.e., each location should have recommended values considering climatic patterns, cultural background and user preferences. Table 16 below shows the distribution of metrics among the Koppen climatic classification.

CLASSIFICATION	METRICS	CLIMATE				
		TROPICAL	DRY	TEMPERATE	CONTINENTAL	
	Maintained illuminance			1		
	Standard Illuminance			1		
	Vertical Illuminance			1		
	Illuminance uniformity			1		
	Illuminances			1		
NON-GEOMETRIC	Average Daylight Illuminance			2		
(STATIC)	Minimum Daylight Illuminance			1		
	Daylight Illuminance			1		
	Minimum Illuminance	2				
	Illuminance			2		
	Sky Factor			1		
	Vertical Sky Component			2		

#### Table 16 Occurrence of metrics in different climates.

CLASSIFICATION (cont.)	METRICS (cont.)	CLIMATE (cont.)				
		TROPICAL	DRY	TEMPERATE	CONTINENTAI	
NON-GEOMETRIC (STATIC)	Daylight Factor	7	3	27	3	
	Average Daylight Factor		1	16		
	Target Daylight Factor			3	1	
	Mean Daylight Factor			1		
	Target Illuminance	2	1	5	2	
	Minimum Target	1	1	2		
	Illuminance		1		2	
	Spatial Daylight Autonomy Useful Daylight	2		5	3	
	Illuminance			4		
	Continuous Daylight			1		
	Autonomy			1		
	Maximum Daylight			1		
	Autonomy					
	Annual Daylight Exposure			1		
	Basic Daylight Autonomy			1		
	Daylight Autonomy	1	1	3		
	Useful Daylight	1				
	Illuminance Exceeded	1				
	Minimum illuminance by area by time			1		
	Illuminance levels in space	1				
	Illuminance in space and	1				
NON-GEOMETRIC	time			1	1	
(DYNAMIC)	Daylight Supply Factor			3		
	Daylight Dependency			2		
	Factor			3		
	Factor for daylight				1	
	harvesting			2		
	Sunlight Exposure			2		
	Exposure to sunlight		1	5		
	Sunlight Duration			6		
	Target daily sunlight hours on a façade			1		
		1		4	2	
	Annual Sunlight Exposure	6		4	2	
	Annual probable sunlight hours			3		
	Sunlight to open amenity					
	spaces			1		
	Duration of insolation			1		
	Annual Sunlight Hours /					
	Direct Sunlight Hours		1	1		
NON-GEOMETRIC (STATIC/ DYNAMIC)	(ASH)					
	Daylight Glare Probability	2	1	7		
	Predicted Glare Sensation			1		
	Vote (PGSV) Daylight Glare Index		1	2		
	Horizontal sight angle	1	1	3		
CEOMETRIC/						
GEOMETRIC/ DESIGN	Layers	3	1	13	2	
225-011	Outside distance of the	1	1	2		
	view					

(Cont. Table 16) Occurrence of metrics in different climates.

CLASSIFICATION (cont.)	METDICS (acet)	CLIMATE (cont.)				
	METRICS (cont.)	TROPICAL	DRY	TEMPERATE	CONTINENTAI	
	Occupied area	2				
	Distance to windows	1	1	1		
	Solid angle of windows			1		
	Distance to the outside obstacles			1		
	Overall visible volume			1		
	External Obstruction		1			
	Distance from windows	3		6	2	
	Window-to-floor ratio (WFR)	7	3	24	2	
	Window-to-floor ratio of combined areas		1			
	Window-to-wall Ratio (WWR)	4		4	1	
	Glazing-to-wall ratio (GWR)			1		
	Minimum sizes of windows				1	
	Maximum glazed area				1	
	Maximum window area			1		
	Minimum window area			2		
	Minimum 'equivalent aperture surface area'			1		
	Minimum aperture surface			1		
GEOMETRIC/ DESIGN	area Minimum opening area				1	
DESIGN			2	10		
	Window sizes		2	10	1	
	Area of glazing			4		
	Area of windows			2		
	Opening areas			1		
	Fenestration area			1	1	
	Envelope glazing area			1	1	
	Vertical envelope glazing			1	1	
	Opening percentage			1		
	Window % of surrounding wall area (related with view)			1		
	Head height			2	1	
	Sill height			1	1	
	Maximum height of openings			-	1	
	Lightwells	2	1			
	Skylight area	1				
	Translucent skylight portion of roof surface			2		
	Fenestration area (skylight)			1	1	
	Skylight Roof Ratio			1		

(Cont. Table 16) Occurrence of metrics in different climates.

CLASSIFICATION (cont.)		CLIMATE (cont.)				
	METRICS (cont.)	TROPICAL	DRY	TEMPERATE	CONTINENTAI	
	Minimum setbacks from window to outside obstacles	2				
	Setbacks from plots' boundaries	1	1	1		
	Front, side and rear setbacks	3	2			
	Minimum frontage distance			1		
	Maximum height of openings				1	
	Floor to ceiling height	1				
	Length of zone		1			
	Setbacks between buildings	1	1	1		
	Minimum setbacks from outside obstacles		2			
	Setbacks		1	1		
	Building's ratio			1		
	Maximum height			1		
	Height ratio	1				
	Spacing-to-height ratio			1		
	Height of Building x distance of the offset		1	1		
CEOMETDIC/	Height to width			1		
GEOMETRIC/ DESIGN	Obstruction angle	1		3		
DESIGN	Vertical shadowing angle	1				
	Horizontal shadowing angle	1				
	Overhang Obstruction Angle	1		2		
	Average exterior obstruction angle			1		
	Vertical shadow angle / profile angle			1		
	Angle of visible sky			3		
	Angle of obstruction			1		
	Overshadowing angle		1			
	Average urban obstruction angles	1				
	Grazing angle		1	1		
	Minimum light		2			
	transmittance					
	Visible light transmittance	3	1	11	2	
	Visible light transmittance/ solar heat gain coefficient			1		
	Effective luminous transmittance				1	
	Obstruction or distortion			1		
OTHERS	Colour rendering index Ceiling, walls and floor			1		
NON-VISUAL EFFECTS	reflectances Melanopic Equivalent			6		
	Daylight Illuminance Equivalent Melanopic Lux	1		1		
	Circadian Stimulus	1	1	1		
	Photopic Illuminance	1	1	1		

(Cont. Table 16) Occurrence of metrics in different climates.

Source: Elaborated from Amorim; Pinheiro (2024).

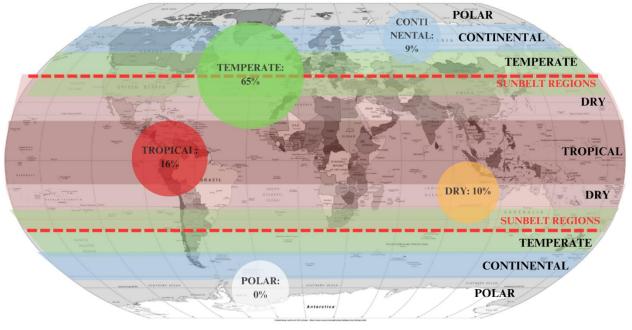


Figure 23 Climatic distribution of metrics found, according to Koppen classification.

Source: Elaborated from Amorim; Pinheiro (2024).

Figure 23 demonstrates that the metrics found are adapted mostly for temperate climates, even though Table 16 shows that many metrics occur in almost all climates. Some examples are the geometric metrics more used, like Window-to-Floor Ratio (WFR) and Window-to-Wall Ratio (WWR), Setbacks between buildings, Visible Light Transmittance (VLT). Among static and dynamic non-geometric metrics, Daylight Factor (DF), Target Illuminance (E<sub>T</sub>), Spatial Daylight Autonomy (sDA), Useful Daylight Illuminance (UDI) can be highlighted as metrics that occur in all climates and global regions.

### 4.4. Discussion of results

During the research, a total of 120 metrics were found, among all types. The geometric/design group is the largest, with 72 metrics, then followed by 44 non-geometric metrics and 4 non-visual metrics. Geometric/design metrics are the group mostly used on mandatory documents — Building and Urban Codes and Regulations. The group that has a wider quantity of metrics is Codes and Regulations. In fact, all categories mix geometric and non-geometric metrics, but Codes and Regulations have a predominance of geometric metrics (58%, against only 32% non-geometric metrics), as well as Guidelines (only 38% are non-geometric). On the opposite, Standards have a predominance of non-geometric metrics (56% versus 44% geometric/design metrics), and also Rating Systems, 23 are non-geometric (54%).

Window-to-Floor Ratio (WFR) is the most frequent geometric/design metric, mentioned 36 times in all documents, with special attention to the 26 mentions in Codes and Regulations. Window sizes is the second most mentioned — 13 times in all documents, 9 of those in Codes and Regulations. Third, Window-to-Wall Ratio (WWR) was mentioned 9 times in documents, distributed into 3 times each in Rating Systems and Guidelines, 2 times in Codes and Regulations, and 1 time in Standards.

There is also the distinction between metrics related to buildings and those related to urban spaces. From the 72 metrics in this group, 45 concern building features, while only 27 refer to the urban interactions. This demonstrates the lack of attention given to sunlight in urban spaces during design steps, which can reduce access to daylight indoors.

Even though geometric/design group is the most common in mandatory documents — 42 geometric/design metrics (76%), against 13 non-geometric (24%) — and, consequently, in daily professional practice, those are too generic and do not guarantee the aimed daylighting results. Nevertheless, those remain very usual to professionals due to the direct influence over the building design.

Beyond that, many studies demonstrate that DF and  $DF_{avg}$  can induce the design of large glazed areas, which may cause thermal, energetic, and luminous damage to environments, such as increased heat load or glare occurrence. So, static metrics require more attention when used, as they are admitted reliable to evaluate daylight performance in several cases, whether it's not reliable the use of overcast sky standards in evaluations of places where the clear sky is most common. That is one case where the results would overestimate daylight levels, causing excessive heat loads and glare. However, it is noticeable that DF recommended values varies greatly from one document to another.

As metrics evolved, though, reference documents started to adopt dynamic metrics, in order to obtain more precise and realistic results. Dynamic metrics, then, capture daylight considering latitude, time, season, building geometry, orientation, etc., variables that change substantially according to project, location and the intentions of the designer. So, even though there is no way to predict or recommend with absolute precision how a design that embraces daylight should be, dynamic metrics can guide and measure the expression of daylight in architectural practice. The 44 non-geometric metrics are composed by 20 static and 24 dynamic. Daylight Factor (DF) and Average Daylight Factor (DF<sub>avg</sub>) are the static metrics frequently used in documents — 57 times, 17 in Standards and Rating Systems each, 16 times in Codes/Regulations and 7 times in Guidelines. Regarding dynamic metrics, Daylight Glare Probability (DGP) is mentioned 10 times, followed by Target Illuminance ( $E_T$ ) and Spatial Daylight Autonomy (sDA), mentioned 9 times each in all documents. DGP is more frequent in Standards (6 times), also mentioned in Rating Systems (3 times) and Guidelines (1 time).  $E_T$  more common in Standards (4 times) and Rating Systems (3 mentions), also being used 1 time each in Codes/Regulations and Guidelines. sDA is mentioned 3 times in Standards and 6 times in Rating Systems.

Despite dynamic metrics are the most found metrics in literature, the architectural practice does not reflect such a wide use of those on building design steps. This could be justified by several reasons: the gaps in comprehension of definitions, of calculation and simulation methods, as well as how unclear the parameters are translated into design variables. That way, dynamic metrics and Climate-Based Daylight Modelling (CBDM) remain restricted to scientific research and in documents focused on higher performance, such as Rating Systems and some Standards.

That evolution can be observed when exploring the daylight requirements within the reference documents for architectural practice. Clearly, the first documents with recommendations about daylight used static metrics — mostly DF. Nonetheless, dynamic metrics now are more common: together, those metrics are found in all types of documents, even though they are not that common in professional practice.

Assessment for Views Out appear all documents and is important not only for residential buildings, but also for offices and healthcare spaces. Although there are several metrics to classify views out, this requirement is still considered very subjective, since depending also from cultural and social contexts. Nevertheless, Views Out are an important requirement not only to daylight indoors, but to the internal environmental and psychological quality to occupants — even though environmental and psychological quality of spaces is not a direct topic of this research.

An important tendency to observe is that Standards and Rating Systems use more frequently static and dynamic daylight metrics as defined by scientific research, since those types of documents evolved along time in parallel with evolution of metrics — from static to dynamic. The parameters of several metrics are also similar.

Standards frequently replicate the requirements in between themselves — e.g., the European standards that apply to countries of the continent, and some of them serve as reference for countries outside Europe to create their own requirements or adopt similar metrics and parameters. Standards use, nowadays, mostly dynamic metrics — 28 non-geometric, 17 geometric, where 68% (19) of them are dynamic — and computer simulations to show compliance to requirements.

Despite standards being a good reference for professionals, though, they do not necessarily provide good lighting, since the parameters are established as the minimum acceptable. EN 17037:2018+A1:2021 is a very important example of international standard, since it served as basis not only for European countries to apply, but also as a model for the reviews of standards worldwide, like the Brazilian cases — ABNT NBR 15.215, NBR 15.575. LM 83 had a great impact as the standard that consolidated sDA and ASE, a metric widely used not only in other standards, but also in rating systems, for example.

In the case of Rating Systems, most of them also use non-geometric metrics — 24 nongeometric (57%) with 12 static and 12 dynamic, and 18 (43%) geometric/design. However, Rating Systems focus on higher performance and innovation, when compared to Standards. That way, it is common that the requirements of certification schemes have minimum, medium and higher levels and, linked to that, a certain number of points — i.e., the better performance earns more points and reaches better overall classifications. This stimulates stakeholders and architecture teams to pursue better performance levels, even though rating systems are non-mandatory — instead, have a great commercial value due to the sustainability argument and the economic gains for real estate deals (sales, rent, etc).

LEED is used worldwide, with little differences between the daylight requirements. For example, USA's and Brazilian's versions are basically the same. Yet, there are profound differences between the climates of each country. So, the use of similar values can lead to design mistakes or overestimations of daylight that, in a tropical country like Brazil, incurs in higher heat loads, glare nuisance and other issues. BREEAM, by its turn, works mostly with DF or Average DF. Some other rating systems started to have a wider application, like WELL (American, focused on health aspects) and HQE (French). Brazil and Italy, beyond their versions of LEED and BREEAM, have also their own systems: respectively, Selo Azul Caixa and Protocollo ITACA. Other rating systems analysed in this research were CASA Colombia, DNGB (Germany), Living Building Challenge (USA/Canada), CASBEE (Japan), BCA Green Mark (Singapore), Green Star (Australia), AQUA-HQE (Brazilian adaptation of the French HQE), CES and CVS (Chile) and GB/T 50378-2019 (China).

Regarding the geometric/design metrics, it is possible to observe that those are found more frequently in Regulations, as in Building and Urban Codes, where: 13 are nongeometric (24%), against 42 geometric (76%). As stated before, these metrics commonly are focused on the building shape and geometry, as well as with its' relation with plots, other surrounding buildings, possible obstructions, etc. However, they have a decisive influence on the possibilities of daylight provision indoors. That way, Building and Urban Codes and Regulations offer a different direction to designers, focusing not only onto guaranteeing access to daylight, but also to intermediate the interactions between buildings and the urban space. As those are the most common mandatory documents, professionals in building construction follow Codes and Regulations strictly, since inconsistencies with the requirements demanded by these documents might even withhold building and urban sites construction and cause legal issues.

Guidelines' requirements are in between those groups. There are Guidelines dedicated to help professionals to apply mandatory documents, focused on the building and urban criteria; and there are others, focused on better architectural practice with advanced recommendations, which apply static and dynamic metrics, referenced by the international Standards and Rating Systems, possibly in an attempt to encourage a wider use of requirements. In Guidelines, 17 metrics are non-geometric (45%) and 21 geometric (55%), demonstrating a rather equal distribution.

The climatic analysis of metrics found demonstrate that 65% of metrics are used on temperate climates, against 16% on tropical climates, 10% metrics on dry climates, 9% on continental climates and none on polar climates — the absence of metrics on polar climates is due to the absence of documents of countries with this particular climate. Considering the

occurrence of most metrics in almost all climates, it is possible to infer that there are no direct correlations between the metrics chosen for reference documents and their different climates. Moreover, most metrics were initially developed for temperate climates, which is demonstrated by the higher incidence of metrics in this climatic classification.

The reduced results from literature review about daylight requirements in Regulations, Building and Urban Codes and Guidelines indicate that these documents are not usually research objects. This evidences a gap between academic research — that reflects more on standards and rating systems — and the daily architectural practice — more influenced by building and urban codes, regulations and guidelines.

This approach demonstrates the different ways that reference documents can address daylight and guide practitioners in the design process. The analysis unveils, on one hand, that the greater acceptance and usage of dynamic daylight metrics depend directly on the comprehension of those definitions and the tools necessary during architectural education. On the other hand, the application of dynamic metrics as requirements in mandatory reference documents is also crucial, since those are the most used documents due to their obligatoriness.

## **5.** Conclusions

This chapter presents the findings and conclusions of the research, as well as the limitations found during the process and the future research suggestions.

### 5.1. Main findings and conclusions

The wide research about daylight requirements in architecture reference documents provided an international overview to understand how daylight is treated and embodied during building design. The steps fulfilled — Systematic Literature Review, Collection of Documents, Survey, Analysis of Findings — were put together to integrate the comprehension about daylighting in the various layers within architecture practice.

During the SRL, many metrics are found, from the first approaches of daylighting in architecture, to enhanced dynamic metrics in the 2010s. In this scenario, dynamic metrics nowadays prevail in scientific research, since there are numerous case studies using them to evaluate a high variety of spaces. Even further, studies from 2023 and 2024 are developing more precise and complex dynamic metrics, considering luminance data, for example. As those are not fully consolidated, they are not yet used in any reference documents.

In spite of the findings from the SRL, the analysis of the reference documents reveals that geometric and non-geometric static metrics still are the most used in daily practice: WFR, WWR, setbacks, angles, DF,  $DF_{avg}$ , etc. This is evidenced mainly by the difference in quantity of geometric/design metrics: from the 120 metrics found, 60% (72) of them are geometric/design related, 20% (24) are dynamic, 17% (20) are static and 3% (4) are non-visual. The reason may be that static metrics were historically the ones used before the wide use of computers and softwares and, even after CBDM was possible, static metrics prevailed in mandatory reference documents — Building and Urban Codes, Regulations — through tables with standard value parameters and bidimensional calculations. Yet, the use of non-geometric metrics remains providing limited results in daily architectural practice.

Dynamic metrics, even though bring more precise and reliable results, demand deeper knowledge, conceptual maturity and methodological domain, as well as advanced technology and proper tools, which usually are not clearly explained in the documents. In some countries, that might be a significant issue, making even more difficult the use of dynamic metrics. Besides, in some documents, the absence of proper daylight recommendations was noted, even through the geometric/design metrics. Without these criteria, the opening design becomes intuitive and with no basic parameters to comply, compromising the daylight and sunlight access in buildings and in urban spaces.

The documents collected can be grouped into three main types: Standards and Rating Systems, where non-geometric metrics are usually consolidated, aligned with the most recent recommendations from scientific research; Building and Urban Codes and Regulations, where geometry/design metrics prevail; and Guidelines, a group on its own due to the applications these documents can have — i.e., focused on specific kind of buildings of functions, to help the application of mandatory documents, recommendations for a particular aspect of the buildings. Thus, Guidelines have geometric/design or non-geometric metrics.

One of the central conclusions is that non-visual effects are a requirement not commonly present in many documents. This happens despite the increase in research regarding the non-visual effects in human health, comfort and overall wellbeing. Only 6 out of all documents collected have metrics and parameters regarding the non-visual effects of daylight. Among those, 3 Standards, 1 Guideline, 2 Rating Systems and no Building and Urban Codes or Regulations. Hence, most documents do not follow the evolution of scientific research regarding requirements of non-visual effects.

Both dynamic and non-visual effects metrics are applied by some Standards, Rating Systems and Guidelines, documents with voluntary application. This voluntary application implies in orientations towards better practices, but without the widespread of the knowledge in mandatory documents, recommendations that could provide occupants good environmental quality are not fulfilled. Thus, this indicates that building design and professionals are focused on promoting wellbeing based only on visual effects, which does not translate fully the user experience during building occupation.

Another bottom-line fact is that the use of some reference documents, as the Rating Systems diffused internationally, without adaptations to each location, can cause distortions and design mistakes. As an example, the absence of specific methods concerning the application of sDA in each climate: even if the usual parameter value (300 lux per 50% of work plane per 50% of daylit hours in a year) is considered generally adequate, the solar

incidence and other climatic features combined can cause uncomfortable spaces due to excessive daylight and heat load gains.

A similar case happens to the use of EN 17037:2018+A1:2021 in Europe, without specifying adaptations and recommending the correct weather files for calculations in each country. If in Europe these incomplete recommendations can cause distortions in building design, as well as unexpected results, the consequences can be even worse outside Europe. An example is Brazilian NBR 15.215:2023, that apply the same metrics as EN 17037:2018+A1:2021, with some adaptations in parameters. The direct impact of this issue is that the positive benefits of better practices in daylighting remain distant from the usual practice of architecture and are overall lost for occupants.

As it was also possible to conclude from the analysis, the requirements — daylight provision and sufficiency, sunlight availability, views out, glare control and non-visual effects — have a wide spectrum of metrics each. Those metrics application vary greatly according to an assortment of reasons: some of them include familiarity with the concepts and calculation methods, historical focus on daylighting and its metrics in architecture, technical and conceptual maturity of professionals, hesitant use of simulation softwares, legal demands for daylight in the country, among others.

Likewise, another outcome of the climatic analysis is that, even with the relevant impact of daylight on architecture, the application of criteria according to each climate is rare. There innovative documents, such as the Chilean example (TDRe), which divides the recommendations according to regions north, centre and south, due to the geography of the country. Another example is Brazilian NBR 15.215, that presents a latitude 3-region division of Brazil, whose differences incorporate mostly sky pattern and available sunlight. Even though the geographical differences are evidenced on these particular documents, respectively on sophisticated and basic ways, the majority of reference documents apply metrics with few or none climatic criteria. The Colombian NTC 4595 also distinguishes WFR values for different climates, reducing the proportional opening areas as the climate is warmer. Nonetheless, this is not a division common to documents. These examples above are exceptions. Hence, the climatic distribution of metrics done in this research evidences that, despite non-geometric dynamic metrics are supposed to connect to climates, the paths to assure that climatic conditions are truly taken into account remain unclear. Regarding the harmonization steps fulfilled, this work elaborated not only a semantic classification as initially proposed, but also a structure harmonization. That happened because, besides taking into account the meanings of requirements and metrics, the data found was not entirely organized in tables or data sheets. So, an extensive search throughout primary documents necessary and further an organization of data in a Table composed by documents found, requirements names and definitions, metrics names and definitions, parameters (when found) and other details, as units, symbols and acronyms (Annex II).

Emblematic examples emerged about the harmonization of metrics. sDA,  $E_T$  and  $E_{Tmin}$  have similar concepts, as well as Annual Sunlight Exposure (ASE) and "Exposure to Sunlight". ASE and Exposure to Sunlight express slightly differently the interactions with sunlight — while ASE indicates excessive glare and even heat gains, Exposure to Sunlight suggests a good level of sunlight indoors in cold climates (thermal aspects). In an international context, these are some of the most used metrics, which indicates a pathway to harmonization. However, even the metrics providing the information of a certain daylight level reached in a percentual area and for part of the daylit hours in a year — sDA,  $E_T$  and  $E_{Tmin}$  — those do not comprehend or display the daylight levels below and above the considered ideal. UDI, instead, has its subcategories, based on ranges of daylight levels. Therefore, UDI could possibly be an alternative for daylight provision requirement.

Geometric/design metrics guide building and urban design, but are not the results themselves, since those cannot alone guarantee results that comply to aimed daylight performance goals. The greatest advantage of geometric metrics is the familiarity with the architectural and urban design practice, since they are used by professionals during the whole design process. Hence, those will certainly remain in use by professionals, but the demand for integration between geometry/design and non-geometric becomes more evident, in an attempt to understand more clearly how the two kinds of metrics interfere in each other.

Due to the lack of use of metrics in some mandatory documents, both geometric and non-geometric, it is still possible that not all countries have the necessary cultural and technological maturity to embody detailed daylight criteria in the daily professional practice. Therefore, to those places, the harmonization of requirements and metrics may still be too distant from the "market" reality, where professionals would be able to truly comprehend and include those methods in architecture and design decisions. To sum up, the most promising pathways to deepen and make mor feasible the harmonization process of requirements and metrics include:

- The choice of representative metrics according to each requirement, according to semantic (terms' meanings), structure similarities (as in the framing of metrics in same or similar requirements in most documents), as well as considering how many mentions were detected;
- Among representative metrics, give preference to dynamic metrics, since those are the ones originally most connected to climatic features;
- Highlight the importance of Building and Urban Codes and Regulations mentioning Standards for specific daylighting criteria, making mandatory documents more focused on performance;
- The recommendations in Building and Urban Codes and Regulations could also be improved through the use of dynamic metrics together with geometric/design metrics;
- The translation of dynamic metrics into geometric/design metrics would be very significant to make parameters easier to be complied by professionals that do not have the best scientific or technological possibilities, or even the best knowledge and market maturity.

### 5.2. Research limitations

This section is dedicated to identify and explain several limitations found during the research. The main limitations found were: low feedback received on the survey sent to specialists; limited comprehension about how the documents found indeed portray the reality of each country, regarding the use of the documents themselves and the requirements and metrics in them; some metrics that might have been missed; the significant subjectivity that some requirements are evaluated; the impossibility to find regional documents from all countries that represent the local architectural practice; the fact that some rating systems can be used in many countries and not all of them make local adaptations; the choice to not include guidelines about energy efficiency and shading for openings; and the "hidden" stakeholders that influence the use and elaboration of reference documents.

The low feedback received on the survey sent to specialists was probably due to the national representatives might not be daylight specialists and could have had difficulties to redirection the survey to the correct specialists. Hence, during the collection of answers the participation rate was too low — only 15 answers. It is not clear how this participation rate could have been raised, but some ways that could have narrowed the results and information found were the inclusion of questions regarding the value parameters, the other possible stakeholders involving building construction in the country, the common practices of professionals regarding the use of reference documents.

This low feedback on the survey also led to a reduced comprehension of how much or if the documents received indeed represent daylighting in architectural practice in the countries. Along with the difficulties to find regional representative documents from some countries with great territories and climate variations, e.g. Brazil, this can cause distortions. As examples, the gap in metrics or other criteria that influence daylighting and are only present in documents elaborated and applied for a city or a district, with no jurisdictions in surrounding areas; and the inaccurate data of the obligatoriness of the documents and how much they influence each other in the daily practice.

In this process, some metrics that have components regarding daylight, or other types of metrics that influence daylight and sunlight in buildings and urban spaces might have been missed. That was due to the lack of definitions and proper information regarding the measuring and calculation methods, rules-of-thumb that are commonly known, or other criteria particularly applicable to a certain locations or uncommon cases.

Beyond the inaccurate information these issues may have caused to the research, they also perform as obstacles for professionals to deeply comprehend how to apply the metrics and comply to the requirements. Consequently, these circumstances hinder the comprehension of daylight requirements by professionals and the real criteria that influence all requirements — daylight sufficiency, access to views out, glare avoidance and sunlight availability — in architecture projects.

Subjective evaluation is also an issue. The main requirement that suffers with it is the quality of views out, since from the many documents that display this as a requirement, very few of them have objective metrics to assess the available views, such as proximity to

openings, angle of vision, layers within the view, distance to surrounding obstructions. LEED, EN 17037 and NBR 15.215 are examples with these metrics to evaluate views out. However, many other documents, bring only the mandatory provision of views out with good quality, but with no specific metrics to analyse. Some of them require only an opening with a view out for a certain percentage of the rooms in the building, others only specify that the view should be visible from a percentage of the rooms' areas. Thus, even though the permanent access with the exterior environment is very important to human health and circadian entrainment, this is yet a flaw in many documents that do not provide enough evidence and methods to classify views.

As for the use of Rating Systems internationally, even though they promote sustainable architecture — at certain level —, not all of them are really adapted to each climatic reality of the countries they are applied. That way, although the metrics can be used, some cautious is necessary with the parameters. If not adapted, the buildings are under the risk of only complying to the requirements to get the certification, but with no real benefits to health, comfort and well-being of users, and not even getting the possible benefits of energy efficiency, high performance of buildings and ecofriendly solutions.

Concerning the absence of documents focused on energy efficiency and shading, those were not included due to the enormous variety of shading device types in each geographical orientation and latitudes and the differences from one region to another in electricity production and energy matrix, for example. These local features demand evaluations linked to energetic management in buildings, which is not the scope of this research.

In some scenarios, there are non-explicit stakeholders involved in buildings construction that influence documents use in some countries, like the United Kingdom and United States. In these cases, insurance companies, for example, demand the fulfilment of Guidelines to provide policies. That way, even if the document is not defined as mandatory by the legal framework, in practice they are used as mandatory by designers. Nonetheless, these are very specific cases, that could not be evaluated in all countries in behalf of the lack of information concerning this kind of situation.

### 5.3. Suggestions for future research

Some topics for future research can be foreseen, such as: how do geometric/design metrics and non-geometric metrics connect and truly influence each other; possibilities to harmonize the parameters of each metric according to latitude and climatic features; the feasibility for practitioners to adopt metrics on daily practice; how to consider maturity level and scientific advances, considering technological and educational maturity in countries; the other dimensions of harmonization process.

The influence of geometric/design and non-geometric metrics between each other could be best comprehended through simulations and a deeper investigation of how variables connect in building design. The same strategy could be used to find out if the parameters of metrics could be harmonized according to latitudes with similar climatic patterns. Even further, the development of a method that could "translate" non-geometric into geometric/design metrics would be significant to professionals, making daylight requirements and metrics closer to the criteria that define building and urban forms.

Study cases might be the best strategy to understand the feasibility of professionals using more daylight requirements and metrics in daily practice, since it would be necessary to investigate the reasons why they are not broadly used nowadays. This includes even the investigation about the technological, educational and scientific possibilities for professionals and students. Moreover, there is also the need to connect dynamic metrics to local climates, with parameter values and detailed weather files to use — still not standardized regarding the correct origin, amount of information within the files, extensions, etc. These are complicating factors that induce professionals to keep working mostly with geometry-based metrics.

In this research, the semantics and the structure dimensions of harmonization were explored. In future research, syntax harmonization could also be investigated, or a deeper analysis of mathematical and methodological approaches of calculation and simulations, for example.

# 6. Scientific production and contribution

The scientific production related to this research is composed, until this moment, by a survey model to be sent for another similar research; a full table with all reference documents, with the requirements and metrics found; and two published articles presented on international conferences, as follows:

- Annex I Complete text of the Survey sent to daylight specialists, to collect documents and information of their application in each country;
- Annex II Full Table with reference documents, requirements, metrics, their definitions and parameter values from all the collected information.
- Annex III Article presented and published in the Proceedings of the 30<sup>th</sup> CIE Session: "Daylight requirements: an overview of definitions, progress and gaps" (PINHEIRO; AMORIM, 2023), the article contains the method, discussions and results of the systematic literature review of this research;
- Annex IV Article presented and published in the Proceedings of 37<sup>th</sup> PLEA 2024 Conference: "Daylight metrics and requirements: a review of reference documents for architectural practice" (PINHEIRO et al., 2024). The paper sent approaches method, discussions and results of the primary documents collection and the survey answered by specialists;

ABNT. NBR 15.575:2013 - Norma de Desempenho. Associação Brasileira de Normas Técnicas. Rio de Janeiro, RJ, 2013a.

ABNT. **ABNT NBR ISO/CIE 8995-1:2013 - Iluminação em ambientes de trabalho**. **Associação Brasileira de Normas Técnicas.** Rio de Janeiro, RJ, 2013b. Disponível em: <www.abnt.org.br>

ABNT. NBR 15.215:2024 - Iluminação Natural. Associação Brasileira de Normas Técnicas. Rio de Janeiro, RJ, 2024.

AGHEMO, C. et al. The New prEN 15193-1 to Calculate the Energy Requirements for Lighting in Buildings: Comparison to the Previous Standard and Sensitivity Analysis on the New Influencing Factors. Energy Procedia. Anais...Elsevier Ltd, 1 nov. 2016.

AMORIM, C. N. D.; PINHEIRO, A. M. CIE Technical Committee TC 3-61: Internal Report. CIE TC 3-61, ago. 2024.

ANSI; ASHRAE; IES. **ANSI/ASHRAE/IES Standard 90.1-2022: Energy Standard for Sites and Buildings Except Low-Rise Residential Buildings**. American Society of Heating, Refrigerating and Air-Conditioning Engineers, , 2022.

ARCHITECTURAL INSTITUTE OF JAPAN. Standards for Design and Maintenance of Windows and Openings on Interior Lighting and Visual Environment. , 2010.

ARIZONA DEPARTMENT OF HOUSING. Arizona Manufactured Home Construction and Safety Act., 2021. Disponível em: <a href="https://www.ecfr.gov/current/title-24/subtitle-B/chapter-XX/part-3280">https://www.ecfr.gov/current/title-24/subtitle-B/chapter-XX/part-3280</a>>. Acesso em: 18 dez. 2023

AUSTRALIAN BUILDING CODES BOARD. **National Construction Code Vol 1**. **NCC**, 2022a. Disponível em: <chrome-extension://efaidnbmnnnibpcajpcglclefindmkaj/ https://ncc.abcb.gov.au/system/files/ncc/ncc2022-volume-one-20230501b\_0.pdf>. Acesso em: 9 abr. 2024

AUSTRALIAN BUILDING CODES BOARD. **National Construction Code Vol 2. NCC**, 2022b. Disponível em: <chrome-extension://efaidnbmnnnibpcajpcglclefindmkaj/ https://ncc.abcb.gov.au/system/files/ncc/ncc2022-volume-two-20230501b.pdf>. Acesso em: 9 abr. 2024

AYOUB, M. 100 Years of daylighting: A chronological review of daylight prediction and calculation methods. Solar Energy. Elsevier Ltd, , 1 dez. 2019.

AYYAD, K. M.; GABR, M. **Greening Building Codes in Egypt**. Sustainable Futures: Architecture and Urbanism in the Global South. **Anais**...Kampala, Uganda: 2012.

BAKX, T. R. M. et al. Use and categorization of light detection and ranging vegetation metrics in avian diversity and species distribution research. **Diversity and Distributions**, v. 25, n. 7, p. 1045–1059, 2019.

BATTAGIN, I. L. DA S. Norma não é lei, mas por força de lei é obrigatória. , 2014. Disponível em: <a href="https://www.cimentoitambe.com.br/wp-content/uploads/2014/06/NORMAS-E-LEIS.pdf">https://www.cimentoitambe.com.br/wp-content/uploads/2014/06/NORMAS-E-LEIS.pdf</a>>. Acesso em: 7 dez. 2023

BAUA. Arbeitsstättenrichtlinie - ASR A3.4 Beleuchtung . Bundesanstalt für Arbeitsschutz und Arbeitsmedizin (Federal Institute for Occupational Safety and Health)Germany, 2023.

BCA GREEN MARK. **Hw Technical Guide**. Singapore. Building Construction Authority (BCA), , 2021.

BCA GREEN MARK. **Daylight Reflectance Design Guide**. Singapore. Green Mark International (BCA), National University of Singapore (NUS), , 2022.

BELÉM. Lei Complementar n°02: Lei Complementar de Controle Urbanístico. Belém, PA. Prefeitura do Município de Belém, , 1999.

BELÉM. Lei n°8655: Plano Diretor de Belém., 2008.

BELLIA, L. et al. Lighting role in Green Building Systems: comparison between different assessment criteria in an Italian building. **Lux Europa**, p. 51–55, 2017.

BELLIA, L.; FRAGLIASSO, F. New parameters to evaluate the capability of a daylightlinked control system in complementing daylight. **Building and Environment**, v. 123, p. 223–242, 1 out. 2017.

BELLIA, L.; FRAGLIASSO, F. Evaluating performance of daylight-linked building controls during preliminary design. **Automation in Construction**, v. 93, p. 293–314, 1 set. 2018.

BELLIA, L.; FRAGLIASSO, F.; STEFANIZZI, E. Daylit offices: A comparison between measured parameters assessing light quality and users' opinions. **Building and Environment**, v. 113, p. 92–106, 15 fev. 2017.

BIAN, Y.; MA, Y. Analysis of daylight metrics of side-lit room in Canton, south China: A comparison between daylight autonomy and daylight factor. **Energy and Buildings**, v. 138, p. 347–354, 1 mar. 2017.

BOUBEKRI, M. **Daylighting, architecture and health building design strategies**. 1. ed. [s.l.] Elsevier, 2008. v. 1

BRASÍLIA. Lei nº 6138-18: Código de Obras e Edificações do Distrito Federal - COE. Brasília, DF. Governo do Distrito Federal, , 2018.

BRASÍLIA. Anexo IV 1-1. Brasília, DF. Governo do Distrito Federal, , 2022.

BRE. BREEAM International New Construction v 6.0. BRE Global Ltd. , , 2021.

BRE. Building Research Establishment Environmental Assessment Method (BREEAM). Building Research Establishment. UK, 2022.

BRE. BREEAM UK New Construction v 6.0. BRE Global Ltd., , 2023.

BREGAR, A. S. et al. Renovation of essential requirements "Hygienic and Health Protection and Environmental Protection", Light Lighting of Spaces in the building. Report - Phase 1Ljubljana, Slovenia, 2022.

BREGAR, A. S. et al. Renovation of essential requirements "Hygienic and Health Protection and Environmental Protection", Light Lighting of Spaces in the building. Report - Phase 2Ljubljana, Slovenia, 2023.

BRITISH COLUMBIA MINISTRY OF HOUSING. British Columbia Building Code., 2024.

BSI. **BS 8206-2/2008: Code of practice for daylighting**. , 2008. Disponível em: <a href="https://pt.scribd.com/document/656636459/BS-8206-2-Lighting-for-Buildings-Code-of-Practice-for-Daylighting">https://pt.scribd.com/document/656636459/BS-8206-2-Lighting-for-Buildings-Code-of-Practice-for-Daylighting</a>>. Acesso em: 16 jul. 2023

BSI; ISO. **BS ISO 19454:2019 - Building Environment Design - Indoor Environment -Daylight opening design for sustainability principles in visual environment**. British Standards Institution; International Organization for Standardization, , 2019.

BUILDING CENTER OF JAPAN. Japanese Building Standards Act . Japan, 2013.

BUSTAMANTE, W. G. et al. Guía de Diseño para la Eficiencia Energética en la Vivienda Social - AChEE. Pontificia Universidad Católica de Chile, 2009.

CABE. The use of urban design codes. Building sustainable communities2011.Disponívelem:<https://www.designcouncil.org.uk/fileadmin/uploads</td>/dc/Documents/the-use-of-urban-design-codes.pdf>. Acesso em:25 abr. 2023

CAIXA. Selo Casa Azul Caixa: Boas práticas para habitação mais sustentável. Brasília, DF. Caixa Econômica Federal, , 2010.

CANADIAN COMMISSION ON BUILDING AND FIRE CODES. National Energy Code of Canada for Buildings 2020., 2020.

CASBEE. CASBEE - Building Design (New Construction) Technical Manual. Comprehensive Assessment System for Built Environment Efficiency (CASBEE)Institute for Building Environment and Energy Conservation, , 2014.

CCCS. CASA Colombia: Sostenible y Saludable: Vivienda Nueva. Bogotá, ColombiaConsejo Colombiano de Construcción Sostenible, , 2023.

CEN. **PN EN 12464-1: Light and Lighting - Lighting of Indoor Work Places**. Poland, 2011a.

CEN. NF EN 410:2011 - Glass in building - Determination of luminous and solar characteristics of glazing. , 2011b.

CEN. NF X35-103:2013 - Ergonomics - Ergonomic Principles for Workplace Lighting. , 2013.

CEN. EN 15193-1:2017 - Energy performance of buildings - Energy requirements for lighting - Part 1: Specifications. Comité Européen de Normalisation. Brussels, 2017. Disponível em: <www.sis.se>

CEN. EN 17037:2018 - Daylight of Buildings. Comité Européen de Normalisation. Brussels, 2018.

CEN. NF EN 16798-1/16798-2 - Energy performance of buildings - Ventilation for buildings. , 2019.

CEN. NF EN 14500/14501 - Blinds and shutters - Thermal and visual comfort - Performance characteristics and classification . , 2021a.

CEN. EN 17037:2018+A1:2021 - Daylight in buildings. (European Committee for Standardization, Ed.) British Standard Institute, European Committee for Standardization, , 2021b.

CERTIVEA. **HQE B v1.0 et BD v4.0**. Disponível em: <a href="https://certivea.fr/solutions/hqe-batiment-durable/">https://certivea.fr/solutions/hqe-batiment-durable/</a>. Acesso em: 26 mar. 2024a.

CERTIVEA. **NF Habitat HQE Certification**. Disponível em: <a href="https://www.nf-habitat.fr/certification/">https://www.nf-habitat.fr/certification/</a>>. Acesso em: 26 mar. 2024b.

CERTIVEA. **OsmoZ Certification**. Disponível em: <https://certivea.fr/certifications/label-osmoz/>. Acesso em: 31 mar. 2024c.

CHENG, C. et al. A General Primer for Data Harmonization. Scientific DataNature Research, 1 dez. 2024.

CHOY, N. Why urban design codes? The role these technical instructions can play in generating positive social outcomes. Disponível em: <a href="https://www.alliesandmorrison.com/research/why-urban-design-codes">https://www.alliesandmorrison.com/research/why-urban-design-codes</a>. Acesso em: 22 maio. 2023.

CIE. CIE S 026/E:2018: System for Metrology of Optical Radiation for ipRGC-Influenced Responses to Light., 2018.

CIE; TC 3-61. CIE Technical Committee 3-61: Review of regional daylight requirements to assess the feasibility of global harmonisation. Committee Proposal, 2021.

CIE; TC 3-61. Internal Report: Technical Committee 3-61. [s.l: s.n.].

CITTÀ DI TORINO. Energy Code Annex to Building Regulations., 2006.

CONSIGLIO REGIONALE DEL PIEMONTE. D.C.R. n. 247-45856. Torino, Italia, 2017.

CSA. National Electric Code. CanadaCanadian Standards Association, , 2021.

CURITIBA. Lei nº 15511: Zoneamento, Uso e Ocupação do Solo. Curitiba, PRPrefeitura Municipal de Curitiba, , 2019.

CURITIBA. Decreto n°1001. Curitiba, PRPrefeitura Municipal de Curitiba, , 2020.

CZACHURA, A. et al. Solar Performance Metrics in Urban Planning: A Review and Taxonomy. BuildingsMDPI, 1 abr. 2022.

DARULA, S.; CHRISTOFFERSEN, J.; MALIKOVA, M. Sunlight and insolation of building interiors. 6th International Building Physics Conference, IBPC. Anais...Elsevier Ltd, 1 nov. 2015.

DERVISHAJ, A.; GUDMUNDSSON, K. Sunlight Autonomy for Buildings: A New Methodology for Evaluating Sunlight Performance in Urban and Architectural Design. **LEUKOS - Journal of Illuminating Engineering Society of North America**, p. 1–32, 2024.

DESIGNING BUILDINGS. **Green rating systems**. Disponível em: <a href="https://www.designingbuildings.co.uk/wiki/Green\_rating\_systems#:~:text=Rating%20sys">https://www.designingbuildings.co.uk/wiki/Green\_rating\_systems#:~:text=Rating%20sys</a> tems%20measure%20relative%20levels,efficiently%20throughout%20the%20project%20l ifecycle>. Acesso em: 22 maio. 2023.

DEVINENI, N. et al. Scaling of extreme rainfall areas at a planetary scale. **Chaos**, v. 25, n. 7, 1 jul. 2015.

DGNB SYSTEM. New Construction, Buildings Criteria Set. [s.l: s.n.].

DIAS, A. R. D. et al. Influência de métricas dinâmicas na avaliação do aproveitamento da luz natural em clima tropical. **Ambiente Construído**, v. 18, n. 3, p. 29–47, set. 2018.

DICTIONARY LLC. **Dictionary**. Disponível em: <a href="https://www.dictionary.com/">https://www.dictionary.com/</a>. Acesso em: 11 jun. 2023.

DRESCH, A.; LACERDA, D. P.; ANTUNES JR, J. A. V. **Design Science Research: método de pesquisa para avanço da ciência e tecnologia**. Porto Alegre: Bookman, 2015.

DUTCH GOVERNMENT. NEN 2057:2011: Building Code 2012. Bouwbesluit 2012, 2012.

EARTHHOW. What are the 5 Koppen climate classification types? Disponível em: <a href="https://earthhow.com/koppen-climate-classification/">https://earthhow.com/koppen-climate-classification/</a>. Acesso em: 27 mar. 2024.

ENERGY CODE ACE.California Code of Regulations - Building Energy EfficiencyStandards.ReferenceAcev2.8,2022.Disponívelem:<https://energycodeace.com/site/custom/public/reference-ace-</td>2022/index.html#!Documents/section1406prescriptiverequirementsforindoorlighting.htm>.

Acesso em: 9 abr. 2024

ESTADO PLURINACIONAL DE BOLIVIA. **Guía Boliviana de Construcción de Edificaciones**. Dirección General de Vivienda y Urbanismo (DGVU), , 2015. Disponível em: <www.oopp.gob.bo>

ESTONIAN GOVERNMENT. Guidelines for calculating the duration of direct sunlight . Estonia, [s.d.].

FATHY, F. et al. Conceptual framework for daylighting and facade design in museums and exhibition spaces. **Solar Energy**, v. 204, p. 673–682, 1 jul. 2020.

FIGUEIRO, M. G.; GONZALES, K.; PEDLER, D. **CIRCADIAN STIMULUS CIRCADIAN STIMULUS 30 LD+A**. [s.l: s.n.]. Disponível em: <www.ies.orgwww.ies.org>.

FUNDAÇÃO VANZOLINI; CERTIVEA. **AQUA-HQE: Edifícios não-residenciais em construção**. , 2021. Disponível em: <www.aqua-hqe.com.br>

GBC BRASIL. **LEED v4 para Design e Construção de Interiores (Interior Design and Construction)**. **Green Building Council Brasil**, 2014.

GBC BRASIL. GBC Brasil - Casa. Guia de Certificação - CASA, 2017.

GENTILE, N. et al. Evaluation of integrated daylighting and electric lighting design projects: Lessons learned from international case studies. **Energy and Buildings**, v. 268, 1 ago. 2022.

GOBIERNO AUTÓNOMO MUNICIPAL DE SANTA CRUZ DE LA SIERRA. Decreto Municipal n°35/2020 - Reglamento Centro Histórico., 2020.

GOBIERNO DE CHILE. Términos de Referencia Estandarizados con Parámetros de Eficiencia Energética y Confort Ambiental, para Licitaciones de Diseño y Obra de la Dirección de Arquitectura, Según Zonas Geográficas del País y Según Tipología de Edificios (TDRe). Ministerio de Obras Públicas, 2016.

GOBIERNO DE CHILE. Ordenanza General de Urbanismo y Construcciones (OGUC). Ministerio de Vivienda y Urbanismo, 2020.

GOBIERNO DE CHILE. Manual de Aplicación de la Certificación de Vivienda Sustentable (CVS). Ministerio de Vivienda y Urbanismo, 2021.

GOBIERNO DE CHILE. Manual de Evaluación y Calificación - Certificación Edificio Sustentable (CES): Edificios de Uso Público. Ministerio de Vivienda y Urbanismo, 2022.

GONZÁLEZ, J.; FIORITO, F. Daylight design of office buildings: Optimisation of external solar shadings by using combined simulation methods. **Buildings**, v. 5, n. 2, p. 560–580, 2015.

GREAT BRITAIN LAW COMMISSION. The Law Commission: Rights to light. Law Com n° 356London, UK, 2014.

GREEN BUILDING COUNCIL AUSTRALIA. Green Star - Daylight and Views calculation guide. Guidance on calculation methods for daylight and views requirements, 2022.

GREEN BUILDING COUNCIL OF SOUTH AFRICA. Technical Manual Green Star SA - Multi Unit Residential., [s.d.].

GRIFFITH UNIVERSITY LIBRARY GUIDES. **Standards and codes**. Disponível em: <a href="https://libraryguides.griffith.edu.au/c.php?g=574592&p=3962487">https://libraryguides.griffith.edu.au/c.php?g=574592&p=3962487</a>. Acesso em: 22 maio. 2023.

GURTNER, R. et al. IEA SHC Task 65: Solar Cooling for the Sunbelt Regions - Climatic Conditions & Applications. International Energy Agency, 2023a.

GURTNER, R. et al. Climatic Conditions & Applications - IEA SHC Task 65: Solar Cooling for the Sunbelt Regions. USA: [s.n.].

HBA. TNO sunlighting. , 2018.

HOUSER, K. W. et al. Human-centric lighting: Myth, magic or metaphor? Lighting Research and Technology, v. 53, n. 2, p. 97–118, 1 abr. 2021.

HRASKA, J. Daylight requirements in sustainable building rating systems. Journal of Lighting Engineering, v. 13, n. 2, 2011.

HRAŠKA, J.; ČURPEK, J. The practical implications of the EN 17037 minimum target daylight factor for building design and urban daylight in several European countries. **Heliyon**, v. 10, n. 1, 15 jan. 2024.

ICC. International Building Code. International Code Council, 2024. Disponível em: <a href="https://codes.iccsafe.org/content/IBC2021P2">https://codes.iccsafe.org/content/IBC2021P2</a>

IES. LM 83 - Approved Method: IES Spatial Daylight Autonomy (sDA) and Annual Sunlight Exposure (ASE). USA. Illuminating Engineering Society, , 2012.

IES. ANSI/IES LP-3-20 + E1- Lighting Pratice: Designing and Specifying Daylighting for Buildings. Illuminating Engineering Society of North AmericaUSA, 2020. Disponível em: <www.ies.org.>

IES. LM 83 - Approved Method: IES Spatial Daylight Autonomy (sDA) and Annual Sunlight Exposure (ASE). Illuminating Engineering Society of North America. USA, 2023a.

IES. **IES RP-46-2023: Supporting the Physiological and Behavioral Effects of Lighting in Interior Daytime Environments**. USA. Illuminating Engineerung Society of North America, , 2023b.

IMRIE, R.; STREET, E. Regulating design: The practices of architecture, governance and control. **Urban Studies**, v. 46, n. 12, p. 2507–2518, nov. 2009.

INMETRO. Instrução Normativa INMETRO para a eficiência energética das edificações comerciais, de serviços e públicas - INI-C. Anexo da Portaria INMETRO n° 309/2022, 2022.

INNOVA CHILE. Manual de diseño pasivo y eficiencia energética en edificios públicos - DA MOP. Innova Chile Corfo, , 2012.

INTERNATIONAL BUILDING COUNCIL; CALIFORNIA BUILDING STANDARDS COMMISSION. California Building Code. California Building Standards Code (Cal. 142 CodeRegs.,Title24).California,2022.Disponívelem:<https://codes.iccsafe.org/content/CABC2022P3>.Acesso em: 10 abr. 2024

IRISH DEPARTMENT OF HOUSING, L. G. AND H. Technical Guidance Document, Department of Housing, Planning and Local Government. Ireland Building Regulations. Ireland, 2020.

ISO; CIE. **ISO/CIE DIS 8995-1:2023 – Light and Lighting – Lighting for Workplaces. Part 1: Indoors**. International Organization for Standardization, Commission Internationale de L'Eclairage, , 2023.

ITACA. Protocollo ITACA. Istituto per L'Innovazione e Transparenza degli Appalti e la Compatibilità Ambientale, 2022.

IWBI. WELL. International WELL Building Institute (IWBI), 2023.

JAKOB, U. IEA SHC Task 65: Solar Cooling for the Sunbelt Regions. International Energy Agency, 2020.

KEELER, M.; BURKE, B. **Fundamentos de projeto de edificações sustentáveis**. Porto Alegre: Bookman, 2010.

KIM, J. H.; HAN, S. H. Indoor Daylight Performances of Optimized Transmittances with Electrochromic-Applied Kinetic Louvers. **Buildings**, v. 12, n. 3, 1 mar. 2022.

KIM, W.; AHN, H. T.; KIM, J. T. A first approach to discomfort glare in the presence of non-uniform luminance. **Building and Environment**, v. 43, n. 11, p. 1953–1960, nov. 2008.

KNOOP, M. et al. Daylight: What makes the difference? Lighting Research and Technology, v. 52, n. 3, p. 423–442, 1 maio 2020.

KOLBERG, E. et al. Insufficient melanopic equivalent daylight illuminance in nursing home dementia units across seasons and gaze directions. **Lighting Research and Technology**, v. 54, n. 2, p. 163–177, 1 abr. 2022.

KRUISSELBRINK, T.; DANGOL, R.; ROSEMANN, A. Photometric measurements of lighting quality: An overview. Building and Environment. Elsevier Ltd, , 15 jun. 2018.

KUGLEY, S. et al. Searching for studies: a guide to information retrieval for Campbell systematic reviews. **Campbell Systematic Reviews**, v. 13, n. 1, p. 1–73, jan. 2017.

LAW INSIDER. Architectural guidelines definition. Disponível em: <a href="https://www.lawinsider.com/dictionary/architectural-guidelines">https://www.lawinsider.com/dictionary/architectural-guidelines</a>>. Acesso em: 22 maio. 2023.

LI, D. H. W. et al. A review of calculating procedures on daylight factor based metrics under various CIE Standard Skies and obstructed environments. Building and Environment. Elsevier Ltd, , 1 fev. 2017.

LIGHTING RESEARCH CENTER. Circadian Stimulus Calculator (CS Calculator). Disponível em: <a href="https://www.lrc.rpi.edu/cscalculator/">https://www.lrc.rpi.edu/cscalculator/</a>. Acesso em: 1 fev. 2023a.

LIGHTING RESEARCH CENTER. Components of Circadian Design., 2023b.

LITTLEFAIR, P. J. et al. Site layout planning for daylight and sunlight: A guide to good practice. BR 209 2022 Edition. London, UK, 2022.

LIVING FUTURE ORG. Living Building Challenge 4.0: A Visionary Path to a Regenerative Future., 2019.

LO VERSO, V. R. M. et al. A survey on daylighting education in italian universities. Knowledge of standards, metrics and simulation tools. **Journal of Daylighting**, v. 8, n. 1, p. 36–49, 2021a.

LO VERSO, V. R. M. et al. Questionnaires and simulations to assess daylighting in Italian university classrooms for IEQ and energy issues. **Energy and Buildings**, v. 252, 1 dez. 2021b.

MACEIÓ. Código de Urbanismo e Edificações. Maceió, AL. Prefeitura Municipal de Maceió, , 2006.

MAHIĆ, A.; GALICINAO, K.; VAN DEN WYMELENBERG, K. A pilot daylighting field study: Testing the usefulness of laboratory-derived luminance-based metrics for building design and control. **Building and Environment**, v. 113, p. 78–91, 15 fev. 2017.

MARCONDES CAVALERI, M. P.; CUNHA, G. R. M.; GONÇALVES, J. C. S. Iluminação natural em edifícios de escritórios: avaliação dinâmica de desempenho para São Paulo. **PARC Pesquisa em Arquitetura e Construção**, v. 9, n. 1, p. 19–34, 31 mar. 2018.

MARDALJEVIC, J. Climate-Based Daylight Analysis. p. 1–16, 2006.

MARDALJEVIC, J. The implementation of natural lighting for human health from a planning perspective. **Lighting Research and Technology**, v. 53, n. 5, p. 489–513, 1 ago. 2021.

MARDALJEVIC, J.; ANDERSEN, M. Prescribing for Daylight: Can We Account for the Disparate Measures Within A Unified Modelling Framework? Proceedings of Experiencing Light 2012 Conference. Anais...Eindhoven, The Netherlands: 2012.

MARDALJEVIC, J.; CHRISTOFFERSEN, J. 'Climate connectivity' in the daylight factor basis of building standards. **Building and Environment**, v. 113, p. 200–209, 15 fev. 2017.

MARDALJEVIC, J.; HESCHONG, L.; LEE, E. Daylight metrics and energy savings. Lighting Research and Technology, v. 41, n. 3, p. 261–283, 2009.

MCARTHUR, J. J.; POWELL, C. Health and wellness in commercial buildings: Systematic review of sustainable building rating systems and alignment with contemporary research. **Building and Environment**, v. 171, 15 mar. 2020.

MINISTER OF INFRASTRUCTURE. Polish Technical Conditions: Buildings and their location. Poland, 2018.

MINISTÈRES ÉCOLOGIE ÉNERGIE TERRITOIRES. Code de la construction et de l'habitation. France, 2021.

MINISTERIO DE VIVIENDA Y AGENDA URBANA. **Código Tecnico de la Edificación** (**CTE**). Spain, 2019. Disponível em: <a href="https://www.codigotecnico.org/">https://www.codigotecnico.org/</a>. Acesso em: 12 maio. 2023

MINISTERO DEI LAVORI PUBBLICI. Circolare Ministeriale Lavori pubblici n.3151. Criteri di valutazione delle grandezze atte a rappresentare le proprietà termiche, igrometriche, di ventilazione e illuminanzione delle costruzioni edilizieItalia, 1967.

MINISTERO DEI LAVORI PUBBLICI. Circolare Ministeriale n.13011. Requisiti fisicotecnici per le costruzioni edilizie ospedaliere. Proprieta' termiche, igrometriche, di ventilazione e di illuminazione Italia, 1974.

MINISTERO DEI LAVORI PUBBLICI. **Decreto Legislativo n.81**. Attuazione dell'articolo 1 della legge 3 agosto 2007, n. 123, in materia di tutela della salute e della sicurezza nei luoghi di lavoro, 2008.

MINISTERO DEL LAVORO E DELLE POLITICHE SOCIALI. **Decreto Legislativo n.81**. Italy, 2008.

MINISTERO DELLA SANITÀ. Decreto ministeriale Sanità 5 luglio 1975. Modificazioni alle istruzioni ministeriali 20 giugno 1896, relativamente all'altezza minima ed ai requisiti igienico-sanitari principali dei locali di abitazione, 1975.

MINISTERO DELLA TRANSIZIONE ENERGETICA (MITE). Criteri Ambientali Minimi - CAM EDILIZIA. Decreto CAM di 4 dicembre 2022, 2022.

MINISTRY OF HOUSING COMMUNITIES AND LOCAL GOVERNMENT. The Building Regulations 2010 — Approved Documents. United Kingdom: [s.n.]. Disponível

em: <https://www.gov.uk/government/collections/approved-documents>. Acesso em: 16 jun. 2024.

MINISTRY OF HOUSING UTILITIES AND URBAN DEVELOPMENT. Unified Building Law n.119/2008. Egyptian Unified Building Law. Egypt, 2008.

MINISTRY OF HOUSING UTILITIES AND URBAN DEVELOPMENT. Ministerial Decree n.114/2009. Egyptian Unified Building Law. Egypt, 2009.

MINISTRY OF TRANSPORT BUILDING AND HOUSING - DENMARK. **BR18: Executive order on building regulations 2018**., 2018.

MIRI, M.; ASHTARI, E. **Daylight study from early to the end of architectural/urban design process by developing an add-in for Revit**. Building Simulation Conference Proceedings. **Anais**...International Building Performance Simulation Association, 2019.

MOEU. Turkish National Building Regulation. The Ministry of Environment and Urbanisation. Turkey, 2023.

MOHURD. **GB 50033:2013 - Standard for daylighting design of buildings**. Ministry of Housing and Urban-Rural Development of the People's Republic of China, , 2013.

MOHURD. Green Building Evaluation Standard GB/T 50378:2019., 2019.

MONTEOLIVA, J. M. et al. Ancient Romans and daylighting: the case of Villa of the mysteries in Pompeii. **Journal of Cultural Heritage**, v. 43, p. 204–218, 1 maio 2020.

MONTEOLIVA, J. M.; VILLALBA, A.; PATTINI, A. Daylighting metrics: An approach to dynamic cubic illuminance. **Journal of Daylighting**, v. 5, n. 2, p. 34–42, 1 dez. 2018.

NABIL, A.; MARDALJEVIC, J. Useful daylight illuminance: A new paradigm for assessing daylight in buildings. **Lighting Research and Technology**, v. 37, n. 1, p. 41–59, 2005.

NABIL, A.; MARDALJEVIC, J. Useful daylight illuminances: A replacement for daylight factors. **Energy and Buildings**, v. 38, n. 7, p. 905–913, jul. 2006.

NEW YORK STATE. Energy Conservation Construction Code of New York State (ECCCNYS). International Code Council, 2020.

NEW ZEALAND GOVERNMENT. **G7 Natural Light Acceptable Solution G7/AS1: Natural Light for simple buildings up to three storeys excluding those with borrowed daylight**. , 2021a. Disponível em: <www.legislation.govt.nz.> NEW ZEALAND GOVERNMENT. **G7 Natural Light Acceptable Solution G7/AS2: Natural Light for simple buildings excluding those with borrowed daylight**. , 2021b. Disponível em: <www.building.govt.nz>

NEW ZEALAND GOVERNMENT. **G7 Natural Light Verification Method G7/VM1: Natural Light for all buildings including those with borrowed daylight**. , 2021c. Disponível em: <www.building.govt.nz>

NGUYEN, T. K. P.; KORKINA, E. V. Connectivity of the Window to Floor Area Ratio and the Daylighting Assessment Criteria. **Iranian Journal of Science and Technology** - **Transactions of Civil Engineering**, v. 45, n. 3, p. 2035–2045, 1 set. 2021.

NIISF RAASN; FSUE CNS. **SP 23.102.2003 - Natural Lighting of Residential and Public Buildings**. RussiaResearch Institute of Building Physics of the Russian Academy of Architecture and Construction Sciences; Federal State Unitary Enterprise - Center for Methodology of Standardization and Standardization in Construction, , 2003. Disponível em: <a href="https://docs.cntd.ru/document/1200035250">https://docs.cntd.ru/document/1200035250</a>>. Acesso em: 7 fev. 2024

NIISF RAASN; LLC CERES-EXPERT. **SP 52.13330.2016 - Daylighting and Artificial Lighting**. RussiaResearch Institute of Building Physics of the Russian Academy of Architecture and Construction Sciences; Limited Liability Company Ceres-Expert, , 2016. Disponível em: <a href="https://docs.cntd.ru/document/456054197">https://docs.cntd.ru/document/456054197</a>>. Acesso em: 7 fev. 2024

NIST. **Understanding building codes**. Disponível em: <a href="https://www.nist.gov/buildings-construction/understanding-building-codes">https://www.nist.gov/buildings-construction/understanding-building-codes</a>. Acesso em: 22 maio. 2023.

NORDIC COUNCIL OF MINISTERS. Svanen Scheme 089 - Nordic Swan Ecolabel for Small houses, apartment buildings and buildings for schools and pre-schools. Nordic Swan Ecolabel, 2016. Disponível em: <www.svanemerket.no>

NORWEGIAN BUILDING AUTHORITY. **Byggteknisk forskrift (TEK17) med veiledning. Regulations on technical requirements for construction works**, 2017.

OBRECHT, T. P. et al. Different aspects of windows in buildings. **WIT Transactions on Ecology and the Environment**, v. 224, n. 1, p. 167–174, 20 set. 2017.

PAULE, B.; FLOURENTZOU, F. Perspective on daylight provision according to the new European standard "daylight in Buildings" (EN 17037). Journal of Physics: Conference Series. Anais...Institute of Physics Publishing, 20 nov. 2019.

PIERSON, C. et al. Is there a difference in how people from different socio-environmental contexts perceive discomfort due to glare from daylight? Lighting Research and Technology, v. 54, n. 1, p. 5–32, 1 jan. 2022.

PINHEIRO, A. M. et al. **Daylight metrics and requirements: a review of reference documents for architectural practice**. (Barbara Widera et al., Eds.)PLEA 2024: (Re)Thinking Resilience - The book of proceedings. **Anais**...Wroclaw, Poland: Wrocław University of Science and Technology Publishing House, jun. 2024.

PINHEIRO, A. M.; AMORIM, C. N. D. **Daylight requirements: an overview of definitions, progress and gaps**. Proceedings of the 30th Session of the CIE, Volume 1 - Part 1. **Anais**...Ljubljana, Slovenia: 2023.

POCKLINGTON FOR PROFESSIONALS. **Daylighting in older people's housing**. School of Environment, Education and Development, University of Manchester, , 2015.

REA, M. S. et al. Modelling the spectral sensitivity of the human circadian system. Lighting Research and Technology, v. 44, n. 4, p. 386–396, 2012.

RECIFE. Lei de Parcelamento, Uso e Ocupação do Solo do Recife. Recife, PEPrefeitura Municipal do Recife, , 2016.

RECIFE. Lei nº 18.770: Plano Diretor do Município de Recife. Recife, PEPrefeitura do Recife, , 2020.

REGIONE DI CAMPANIA. Building Code., [s.d.].

REINHART, C. F.; MARDALJEVIC, J.; ROGERS, Z. Dynamic daylight performance metrics for sustainable building design. **LEUKOS - Journal of Illuminating Engineering Society of North America**, v. 3, n. 1, p. 7–31, jul. 2006.

REINHART, C. F.; WIENOLD, J. The daylighting dashboard - A simulation-based design analysis for daylit spaces. **Building and Environment**, v. 46, n. 2, p. 386–396, fev. 2011.

**REPUBLIC OF SLOVENIA. Rules on Minimum Technical Requirements for the Construction of Apartement Buildings and Apartments**. Slovenia, 2011.

REPUBLICA DE COLOMBIA. **Reglamento Técnico de Iluminacióny Alumbrado Público (RETILAP). Resolución 18 0540 de 2010**Ministerio de Minas y Energía, , 2010.

REPUBLICA DE COLOMBIA. Anexo I - Guía de construcción sostenible para el ahorro de agua y energía en edificaciones. Código de construcción sostenible en Colombia, 2013.

REPUBLICA DE COLOMBIA. NTC 4595 - Planeamiento y diseño de instalaciones y ambientes escolares. Norma Técnica Colombiana (NTC) 4595, 2020.

REPUBLIKE SLOVENIJE. Tehnična smernica za graditev TSG-1-004:2022 - Energijska Učinkovitost Stavb. (TSG-1-004:2022 - Energy efficiency of Buildings), 2022.

RÉPUBLIQUE FRANÇAISE. Articles R4213-1 à 4 Créé par Décret n°2008244 - Labor Code - Obligations of the Building Owner. , 2008a.

RÉPUBLIQUE FRANÇAISE. Articles R4223-1 à 12 Créé par Décret n°2008244- Labor Code - Obligations of the Employer. , 2008b.

RÉPUBLIQUE FRANÇAISE. Réglementation environnementale des bâtiments neufs RE 2020 Règle TH-BCE 2020 et ThBat., 2020.

RIO DE JANEIRO. Anexos da Lei Complementar nº 57: Lei de Uso e Ocupação do Solo da cidade do Rio de Janeiro. , 2018.

RIO DE JANEIRO. Lei Complementar n°198: Código de Obras e Edificações Simplificado. Rio de Janeiro, RJ. Prefeitura do Rio de Janeiro, , 2019.

SÃO PAULO. Código de Obras e Edificações. Código de obras e edificações: lei nº 16.642, de 9 de maio de 2017; decreto nº 57.776 de 7 de julho de 2017. São Paulo. Prefeitura Municipal de São Paulo (PMSP); Secretaria Municipal de Urbanismo e Licenciamento (SMUL), , 2017.

SEPÚLVEDA, A. et al. Analyzing the fulfillment of daylight and overheating requirements in residential and office buildings in Estonia. **Building and Environment**, v. 180, 1 ago. 2020.

SHAFAVI, N. S.; TAHSILDOOST, M.; ZOMORODIAN, Z. S. Investigation of illuminance-based metrics in predicting occupants' visual comfort (case study: Architecture design studios). **Solar Energy**, v. 197, p. 111–125, 1 fev. 2020.

SIMAIKA, J. P. et al. Towards harmonized standards for freshwater biodiversity monitoring and biological assessment using benthic macroinvertebrates. **Science of the Total Environment**, v. 918, 25 mar. 2024.

SIMS, P. What is Melanopic Lux? Disponível em: <a href="https://luminusdevices.zendesk.com/hc/en-us/articles/4409858873229-What-is-Melanopic-Lux">https://luminusdevices.zendesk.com/hc/en-us/articles/4409858873229-What-is-Melanopic-Lux</a>>. Acesso em: 31 mar. 2023.

SLL; CIBSE. Lighting Guide 10: Daylighting - a guide for designers. (Society of Light and Lighting, Ed.) London, UK. The Society of Light and Lighting, Chartered Institution of Building Services Engineers, , 2014.

SOKÓŁ, N. **Daylight evaluation for multi-family housing in Poland**. Gdańsk: Gdańsk University of Technology, 2019.

SOLVANG, H. et al. Comparison and development of daylight simulation software - A case study. E3S Web of Conferences. Anais...EDP Sciences, 30 jun. 2020.

SOUTH AFRICAN BUREAU OF STANDARDS. South African National Standard - Part O: Lighting and ventilation. Pretoria. SABS Standards Division, , 2011a.

SOUTH AFRICAN BUREAU OF STANDARDS. South African National Standard - The installation of glazing in buildings. Pretoria. SABS Standards Division, , 2011b.

SOUTH AFRICAN BUREAU OF STANDARDS. South African National Standard - Part N: Glazing. Pretoria. SABS Standards Division, , 2012.

SWEDISH CONSTRUCTION SERVICE. Boverket's Building Regulations (BBR 29). Boverkets byggregler (BBR 29)Sweden, 2020.

THE NETHERLANDS. Haagse bezonningsnorm (The Hague sunlight norm) . , [s.d.].

TREGENZA, P.; MARDALJEVIC, J. Daylighting buildings: Standards and the needs of the designer. Lighting Research and Technology, v. 50, n. 1, p. 63–79, 1 jan. 2018.

TREGENZA, P.; WILSON, M. **Daylighting: architecture and lighting design**. 1. ed. New York, NY: Routledge, 2011. v. 1

TURAN, I. et al. The value of daylight in office spaces. **Building and Environment**, v. 168, 15 jan. 2020.

TURKISH ENVIRONMENT AGENCY. Regulation on Green Certificate for Buildings and Settlements - Turkiye. Official Gazette number 30279 on 23 December 2017Turkey, 2017.

TZEMPELIKOS, A.; CHAN, Y. C. Estimating detailed optical properties of window shades from basic available data and modeling implications on daylighting and visual comfort. **Energy and Buildings**, v. 126, p. 396–407, 15 ago. 2016.

UL LLC. Underwriters Laboratories DG 24480 (US): Design Guideline for Promoting Circadian Entrainment with Light for Day-Active People. Underwriters Laboratories, , 2020.

UNI. **UNI 10840:2007, Luce e illuminazione - Locali scolastici - Criteri generali per l'illuminazione artificiale e naturale**. Ente Italiano di Normazione, , 2007. UNI. UNI EN 15193-1/2:2017 - Prestazione energetica degli edifici . Ente Italiano di Normazione, , 2017.

UNI. **UNI/PdR 13.1:2019 Environmental sustainability of construction works**. Ente Italiano di Normazione, , 2019.

UNI. UNI/PdR 77:2020 - Guidelines for computerized calculation for the determination of LENI. Ente Italiano di Normazione, , 2020.

URBANIST ARCHITECTURE. **The A-Z of building regulations drawings with building regs checklist**. Disponível em: <a href="https://urbanistarchitecture.co.uk/building-regulations-drawings/#:~:text=Building%20Regulations%20are%20standards%20that,technical%20as">https://urbanistarchitecture.co.uk/building-regulations-drawings/#:~:text=Building%20Regulations%20are%20standards%20that,technical%20as</a> pects%20of%20construction%20work.>. Acesso em: 4 jun. 2023.

USGBC. LEED v4.1: Building Design and Construction (BD+C). US Green Building Council, , 2022.

WEI, W. et al. **Review of parameters used to assess the quality of the indoor environment in Green Building certification schemes for offices and hotels**. **Energy and Buildings**Elsevier Ltd, , 15 fev. 2020.

YUN, S. I.; JEONG, J. W.; CHOI, A. Photopic illuminance-based black-box model for regulation of human circadian rhythm via daylight control. **Building and Environment**, v. 203, 1 out. 2021.

## **ANNEX I: SURVEY**

On behalf of CIE TC 3-61 "Review of regional daylight requirements to assess the feasibility of global harmonization" we kind ask you to answer this survey, which aims to gather information about the use of reference documents and daylight requirements in order to find possible pathways to the harmonization of requirements in a worldwide scale. It is very important to have a global representative collection, so the participation of your country is very important.

Please answer and attach documents directly on the following emails: <u>clamorim.unb@gmail.com</u> and <u>aparquiteturas@gmail.com</u>.

Thank you very much for your collaboration.

Cláudia Amorim CIE TC 3-61 Chair, Division 3 Secretary Nozomu Yoshizawa Division 3 Director

## SURVEY

Please consider the following definition of DAYLIGHT REQUIREMENTS:

DAYLIGHT REQUIREMENTS: in our context can be defined as something demanded or obligatory for building performance. Regarding daylight, some examples can be mentioned: daylight provision-> illuminance levels, daylight factor (DF), daylight autonomy (DA), useful daylight illuminance (UDI) and others; daylight distribution -> uniformity, spatial daylight autonomy (sDA), and so on; glare -> daylight glare probability (DGP) is an example; view out -> existence and quality of outside views; provision of sunlight-> sunlight exposure (SE), ecc. We are also looking to building and urban design requirements present specially in documents like building and urban codes and regulations. Some examples of these are window wall ratio (WWR), window floor ratio (WFR), sky view factor, height-to-width (or aspect ratio), street width (or distance between buildings), average building height, and so on.

Please consider the following definitions for the REFERENCE DOCUMENTS we are searching:

TYPE OF DOCUMENT	DEFINITION	APPLICATION
Rating systems	Systems that measure levels of performance to create ecofriendly projects (DESIGNING BUILDINGS, 2022)	Non- mandatory
Standards	Publications with technical specifications, requirements and recommendations about quality, safety, design, construction etc. of a product; developed by international/ national organizations, professional and industry associations (GRIFFITH UNIVERSITY LIBRARY GUIDES, 2023)	Depends on the country

Guidelines	Set of policies, rules and procedures amended by the local architectural control authority, which shall act as a guidance for architectural activity (LAW INSIDER, 2023)	Non- mandatory
Building and urban codes	Set minimum requirements for how architecture and urban planning should be designed and constructed, under the purview of state and local governments, coordinating the actions of private and public, to create meaningful places and to formulate development following technical, economic and social principles (NIST, 2022, CHOY, 2023)	Mandatory
Building regulations	Guarantee buildings' safety for people in or around them, covering technical aspects of construction (URBANIST ARCHITECTURE, 2021)	Mandatory

1. Are there **Daylighting Standards** in your country? What are the daylight requirements in it/them? Could you share some of these documents? If not, please describe briefly.

2. What is/are the most used **Rating System(s)** in your country? What are the daylight requirements in it/them? Could you share some of these documents? If not, please describe briefly.

3. What are daylight requirements in **Building and urban Codes and Regulations** in your country? (examples are window wall ratio WWR, window floor ratio WFR, sky view factor, height to width/aspect ratio, street width or average building height). Could you share some of these documents? If not, please describe briefly.

4. Are there **Guidelines** for daylight in your country? What are the requirements in it/them?

5. Which of these documents are mandatory for architectural and urbanism practice in your country?

( ) Standards

( ) Building and urban Codes/Regulations

() Rating Systems

( ) Guidelines

( ) Others. Please specify.

## ANNEX II: FULL TABLE FROM DOCUMENTS COLLECTION

	REQUIREMENT'S						
DOCUMENT	CATEGORY	REQUIREMENT DEFINITION	METRIC	SYMBOL	. METRIC DEFINITION OR APPLICATION	PARAMETERS	APPLI
		A space is considered to provide	(vertical and inclined	E <sub>T</sub>	Illuminance level achieved across a fraction of the reference plane (50%) within a space for at least half of the daylit hours, from a vertical/inclined opening.	Min.: 300 lux; Mid.: 500 lux; Max.: 750 lux.	
		adequate daylight if a target illuminance level is achieved across a fraction of the reference plane	Minimum Target Illuminance vertical and inclined openings)	E <sub>Tmin</sub>	Minimum illuminance level achieved across a fraction of the reference plane (95%) within a space for at least half of the daylit hours, from a vertical/inclined opening.	Min.: 100 lux; Mid.: 300 lux; Max.: 500 lux.	
	Daylight provision	within a space for at least half of the daylit hours. Methods apply the availability of external illuminance	Target Illuminance (horizontal openings)	ET	Illuminance level achieved across a fraction of the reference plane (95%) within a space for at least half of the daylit hours, from a horizontal opening.	Min.: 300 lux; Mid.: 500 lux; Max.: 750 lux.	
		as determined from climate data suitable for the site of evaluation.	Daylight Factor	D	recommended Target Illuminance (Et) and Target Minimum Illuminance (Etm) for 33 capitals of CEN national members, using data of Median External Diffuse	D (%) to exceed minimum 100, 300, 500 or 750 lux , according to median external global illuminance.	
EN 17037:2018 - Daylight of Buildings (Europe)		View opening(s) should provide a sufficient view. In addition to rating	Horizontal sight angle		width of the view opening. should be sufficiently large to ensure a wide and distant view.	Minimum: ≥ 14° Medium:≥ 28° High: ≥ 54°	
"This document specifies elements for achieving, by means of natural light, an	Assessment for view out	parameters horizontal sight angle, outside distance of the view and number of layers, the aesthetical	Layers		Layers that view out should comprise. Number of layers to be seen from at least 75% of utilized area, including sky, landscape (urban and/or nature), ground.	Min.: landscape; Med.: landscape + other layer; High: all 3 layers.	
adequate subjective impression of lightness indoors, and for providing an		value of objects and the composition of the view must be included	Outside distance of the view		distance from the inner surface of view opening to opposite major obstructions located in front of the opening	Min: ≥ 6,0m Med: ≥ 20,0m High: ≥ 50,0m	
adequate view out. In addition, reccomendations for the duration of sunshine exposure within occupied	Exposure to Sunlight	Sumight provision is essencial for any interior space and depending on the fucntion it is generally desirable, except during hot climatic conditions		SE	Minimum exposure to sunlight should be provided in at least one habitable space in dwellings, patient rooms in hospitals, play rooms in nurseries. This is achieved through the expression of the minimum number of hours during which this space receives direct sunlight, for a clear cloudless reference day in the year.	Sunlight Exposure levels: Min.: 1,5h; Med.: 3h; High: 4h.	MAN
rooms are given" "This document gives informationon how to limit glare."	Protection from Glare	Glare is produced when too bright areas are located within the visual field or when the contrast ratio is reduced due to veiling reflections. To acess glare from daylight, the complex luminance distribution within the field of view and the size, intensity and location of the glare source(s) in regard to the line of sight have to be taken into account.	Daylight Glare Probability	DGPe	DGP is an approach to consider both the illuminance at eye level and individual glare sources of high luminance to estimate the fraction of dissatisfyed persons. The DGP assessment can be applied to a space with vertical or inclined daylight openings, but is not applicable for a space with horizontal daylight openings.	DGP should not exceed fraction FDGP,exceed = 5 % of the usage time of the space. Glare perception: DGP ≤ 0,35 (not noticed); 0,35 < DGP ≤ 0,40 (noticed w/out discomfort); 0,4 < DGP ≤ 0,45 (noticed w/ discomfort); DGP ≥ 0,45 (intolerable).	
ISO/CIE DIS 8995-1:2023 Light and Lighting - Lighting for Workplaces. Part 1: Indoors	Luminance distribution	The requirements for the specific tasks and activities are given by Ēm, Uo, Ra and RUGL. The requirements for the space in which the task(s) or			The minimum requirements for the average luminance can be calculated from the recommended minimu illuminance multiplied by the recommended value of the wall, floor and ceiling reflectance	— ceiling: 0,7 to 0,9; — walls: 0,5 to 0,8; — floor: 0,2 to 0,6.	
This document specifies lighting requirements for humans in indoor work places, which meet the needs for visual comfort, performance and safety of	Illuminance	activities are carried out are given by Ēm, c for the perception ofobjects and people within this space and Ēm, wall and Ēm, ceiling for room brightness. In the case of spaces illuminated by daylight, DGP is the reccomended metric for glare For		Ēm	Areas to be lit are task and activity areas, the immediate surrounding area and background area, walls,ceiling, and objects in the space. The illuminance and its distribution on the task area and on its immediate surrounding area have a great impact on how quickly, safely, and comfortably a person perceives and carries out the visual task. Maintained illuminances are specified to fulfil visual comfort and performance needs of people having normal or corrected to normal visual capacity and response to light, for 53 different task	Depends on the activity	
people having normal, or corrected to normal ophthalmic (visual) capacity	Glare	task and activity areas, colours shall be rendered with sufficient fidelity to support visual	Daylight Glare Probability	DGP		Refer to EN 17037	
and response to light. This document specifies requirements for lighting solutions for typical indoor	Colour rendering	performance, the feeling of comfort and well-being, accurate rendering of colours in the environment, of objects and of human skin	Colour rendering index	Ra	To provide an objective indication of the colour rendering properties of a light source the general colour rendering index Ra	Depends on the activity	

1			· · · · · · · · · · · · · · · · · · ·				
work places and their associated areas in terms of quantity and quality of illumination. The illumination can be provided by daylight, electric light, or a combination of both.	Daylight	Daylight can be provided through daylight openings including windows, skylights, or other innovative fenestration technologies such as light guidance systems (e.g., light shelves, louvres, mirror shafts) and light transport systems (e.g., light pipes, core sunlighting systems, light guides).					
DIN 5034-1:2011-07 - Daylight in interiors - part 1: general requirements (Germany)	Energy requirements for lighting	Daylighting can make artificial lighting unnecessary when there is sufficient daylight and can reduce it when daylight alone is not enough. This can significantly reduce the energy consumption of artificial lighting.	Daylight Factor	DF	windows 0.85m above the floor and in 1m distance to walls in the middle of the room	average 0.9%; at least 0.75% at the most unfavourable place	NON MANDATOR
UNI 10840:2007 - Light and lighting - Educational buildings (Italy)	General criteria for electric lighting and daylighting	(no definition)	Daylight Factor Visible Transmittance	DF	proposes a method for the calculation of <b>DF</b> , in analogy to the one reported in the "Circolare Ministeriale Lavori pubblici n. 3151, May 22 1967" Reference values for glasses' visible transmittance and for the calculation of daylight coefficients are reported in form of tables and diagrams		<u>NON</u> MANDATORY
UNI/PdR 13.1:2019 Environmental sustainability of construction works (Italy) "The document applies for the purpose of calculating the performance score of non- residential buildings, newly built or undergoing major renovations involving not the individual real estate unit but the entire building"		(no definition)			specifies the criteria on which the multi-criteria analysis system for the assessment of the environmental sustainability of non-residential buildings is based, with a view to their classification through the award of a performance score (for non- residential buildings newly built or through major renovations)		<u>NON</u> MANDATORY
UNI/PdR 77:2020 - Guidelines for computerized calculation for the determination of LENI (Italy)			Daylight Factor	DF	Ratio of the illuminance at a point on a given plane due to the light received directly or indirectly from a sky of assumed or known luminance distribution, to the illuminance on a horizontal plane due to an unobstructed hemisphere of this sky, excluding the contribution of direct sunlight to both illuminances.	Depends on transparency index, space depth and shading index, as defined in item F.3.1. EN 15193-1	
"This UNI/PdR supports the use of the program LENICALC for the calculation of LENI according to method 2 (complete calculation) of the UNI EN		(no definition)	Daylight Supply Factor	F <sub>D,S</sub>	Related to the Daylight Factor (D), expresses the distribution of external illuminance through space and time, in accordance to façade and openings. Two façade status must be considered: sunlight/glare protection non activated; or protection activated (with occurrance of sunlight/glare over the façade).	Depend on location, latitude, sky conditions,	<u>NON</u> MANDATORY
15193-1:2017 standard. Neither the standard (UNI EN 15193-1:2017), nor this UNI/PdR and the software are concerned with lighting requirements"			Daylight Dependency Factor	FD	Gathers the contribution of daylight (FD,S) and responsive control of artificial light (FD,C). FD,S is calculated as in Annex F or ISO 10916. Uses as main parameter the DF obtained from the openings (vertical and horizontal).	building geometry and façade/openings orientation	
EN 15193-1:2017 - Energy Performance of Buildings - Energy Requirements for			Daylight Factor	DF	Ratio of the illuminance at a point on a given plane due to the light received directly or indirectly from a sky of assumed or known luminance distribution, to the illuminance on a horizontal plane due to an unobstructed hemisphere of this sky, excluding the contribution of direct sunlight to both illuminances.	Depends on transparency index, space depth and shading index, as defined in item F.3.1. EN 15193-1	
Lighting (Europe) UNI EN 15193-1/2:2017, Prestazione energetica degli	Energy for illumination	(no definition)	Daylight Supply Factor	F <sub>D,S</sub>	Related to the Daylight Factor (D), expresses the distribution of external illuminance through space and time, in accordance to façade and openings. Two façade status must be considered: sunlight/glare protection non activated; or protection activated (with occurrance of sunlight/glare over the façade).	Depend on location, latitude, sky conditions, building geometry and façade/openings	MANDATORY
edifici (Italy)			Daylight Dependency Factor	F <sub>D</sub>	Gathers the contribution of daylight (FD,S) and responsive control of artificial light (FD,C). FD,S is calculated as in Annex F or ISO 10916. Uses as main parameter the DF obtained from the openings (vertical and horizontal).	orientation	

	Daylight and room brightness	Average daylight factor	DF <sub>avg</sub>	ratio of total daylight flux incident on a referencearea to the total area of the reference area, expressed as a percentage of outdoor illuminance on a horizontal plane due to an unobstructed sky of assumed or known luminance distribution across the office floor area for the space to appear predominantly daylit For spaces with an average daylight factor > 5% then electric lighting will not normally be needed during the daytime	bedrooms - ADF at least 1%; living rooms - ADF at least 1.5%; kitchens - ADF at least 2% > 2% > 5%		
			Mean Daylight Factor		(no definition)	Mean of DF values measured over a horizontal working plane to calculate DFavg	
BS 8206-2:2008 - Code of practice for daylighting (UK)	Daylight for task lighting		Uniformity		Over the task area of na individual worker, the uniformity in illuminance should be that recommended for electric lighting in clause 5 of BS 8206:1985.	Should not fall below 0.8 of average illuminance	<u>NON</u> MANDATORY
	Windows and View	All occupants of a building should have the opportunity for the refreshment and relaxation afforded by a change of scene and focus. Even a limited view to the outside can be valuable. If an external view cannot be provided, occupants should have an internal view possessing some of the qualities of a view out-of-doors, for example, into an atrium.	Layers		Views including all three "layers" are the most completely satisfying.	<ol> <li>upper (distant), being the sky and its boundary with the natural or man-made scene;</li> <li>middle, being the natural or man-made objects themselves;</li> <li>lower (close), being the groundscape forming the foreground of the view.</li> </ol>	
TSG-1-004:2010 - Efficient	Energy efficiency of buildings	FDS <sub>T</sub> account for the daylight contribution to the energy use in buildings	Average Daylight Factor	FDS <sub>T</sub>		Table 8.21	
use of energy (Slovenia)	Exposure to Sunlight	(no definition)	Exposure to Sunlight		the "collecting area" (the roof and the facade) of a building is exposed to sun's rays 1m above the ground should provide a quantity of hours of exposure	at least 2h on December 21st; at least 4h on the equinoxes; and at least 6h on June 21st	
NEN-EN 17037:2022: Besluit			Target daylight factor (vertical and inclined openings)	DF	Daylight factor achieved across a fraction of the reference plane (50%) within an occupied space for at least half of the daylit hours.	1,0% for residential functions; 0,5% for children daycare; 0,4% for penitentiary functions; 0,5% for healthcare; 0,4% for offices; 0,5% for educational functions. All surface areas reduced by obstruction.	NON
Bouw en Leefomgeving (The Netherlands)			Target daylight factor (vertical and inclined openings)	DF	Daylight factor achieved <u>across a fraction of the reference plane (50%) within an</u> occupied area for at least half of the daylit hours.	0,8% for residential functions; 0,4% for children daycare; 0,4% for penitentiary functions; 0,4% for healthcare; 0,3% for offices; 0,4% for educational functions. All surface areas reduced by obstruction.	MANDATORY
ČSN 73 4301:2004 - Obytné budovy (Residential Buildings) (Czech Republic)		(no definition)	Sunlight duration		based on the determination of period when reference point is exposed to direct sunlight	At least 1,5 hour on March 1st or balance of sunlight duration in the period from February 10th to March 21st is at least 1,5 hour ; solar altitude is at least 5°	
EVS 894:2008+A1:2010 - Lighting for residential and office premises (Estonia)		(no definition)	Sunlight duration			3 hours of sunlight during the summer months, i.e. April 22nd to August 22nd.	
STN 73 4301:2005 - Dwellings buildings (Slovakia)		(no definition)	Sunlight duration			At least 1.5 hour in low densely area and at least 1 hour in high densely area in the period of March 1st to October 13th, (3 hours is recommended); Insolation between 10:00 - 15:00 in the play rooms in building for child care; Solar altitude is at least 5°.	
Haagse bezonningsnorm (The Hague sunlight norm, the Netherlands)		(no definition)	Target daily sunlight hours on a façade		Describes the minimum sunlight hours a facade must be able to receive on any day between 19-feb and 21-oct. A minimum of 50% of a façade must fulfil the requirement. This code is only applicable on new construction and large renovations in The Hague. Also needs to be determined for surrounding buildings if applicable (similar to Right to light in the UK?)	2 hours per day, for 50% of the façade.	<u>NON</u> MANDATORY

			Daylight can contribute significantly for lighting needs for tasks in any	Target Illuminance (vertical and inclined	Ε <sub>τ</sub>	Illuminance level achieved across a fraction of the reference plane within a space	Level 1: 250 lux for 40% of reference plane; Level 2: 250 lux for 55% of reference plane;	
		Daylight Availability Indoors	building. This means that openings to daylighting must have proper areas to provide enough daylight throughout the year.	openings) Minimum Target Illuminance vertical and inclined openings)	E <sub>Tmin</sub>	for at least half of the daylit hours, from a vertical/inclined opening. Minimum illuminance level achieved across a fraction of the reference plane within a space for at least half of the daylit hours, from a vertical/inclined opening.	Level 3: 250 lux for 70% of reference plane Level 1: 100 lux for 60% of reference plane; Level 2: 100 lux for 75% of reference plane; Level 3: 100 lux for 90% of reference plane	
			External views allow visual connection to the outside, providing information about about the				level 1: $\geq 14^{\circ}$ level 2: $\geq 28^{\circ}$ level 3: $\geq 54^{\circ}$	
		Assessment for view out	surroundings and weather conditions along the day. These information can relieve fatigue related to long permanence	layers			level 1: landscape; level 2: landscape + other layer; level 3: all 3 layers.	
	-		indoors.All occupants of a space must have the opportunity of <u>relaxation provided by a change of</u> Direct sunlight exposure is na	Outside distance of the view			level 1: ≥ 6,0m level 2: ≥ 20,0m level 3: ≥ 50,0m	<u>NON</u> MANDATORY
	NBR 15.215 - Daylighting (Brazil)	Minimum exposure to direct sunlight	important quality criteria in indoor spaces and can contribute to human's wellbeing. Sunlight is desirable to any indoor space in the cold season and essential to some spaces, depending on their function.	Exposure to Sunlight		Recommended exposure in the winter months of the year (where there is winter in Brazil) and in buildings with healthcare and education as main functions, in at least 1 permanently occupied room	Level 1: 1.5 h; Level 2: 3h; Level 3: 4h	
		Protection from Glare	Glare is a negative visual sensation to the observer coused by areas with luminance brightness higher than what eyes are adapted, producing discomfort or loss of visual performance and visibility.	Daylight Glare Probability	DGP	The DGP assessment can be applied to a space with vertical or inclined daylight openings, but is not applicable for a space with horizontal daylight openings.	DGP should not exceed fraction FDGP, exceed = $5 \%$ of the usage time of the space. Glare perception: DGP $\le 0.35$ (not noticed); $0.35 <$ DGP $\le 0.40$ (noticed w/out discomfort); $0.4 <$ DGP $\le 0.45$ (noticed w/ discomfort); DGP $\ge 0.45$ (intolerable).	
		Maximum Annual Exposure to direct sunlight	Allows another dimension to the sunlight analysis, approaching na eventual source of visual discomfort and complements the analysis of Daylight Availability.	Annual Sunlight Exposure	ASE 1000/250h	sum of the time (hours) (e.g. on a given day) within a given period during which the sun is above the actual horizon with a cloudless sky, which may be limited by permanent obstructions like mountains, buildings, etc.	Threshold of 1000 lux in 250h/year (admits 10 h/day of sunlight)	
	NBR 15.575 - Building Performance Satndard	Daylight Sufficiency	(no definition)	Target Illuminance	E <sub>ALVO</sub>	Illuminance level achieved across a fraction of the reference plane within a space for at least half of the daylit hours (10 h/day), from a vertical/inclined opening. Minimum illuminance level to reach uniformity in a room for at least half of the	Min.: 200lx in 40% plane; Med.: 200lx in 55% plane; Max.: 200lx in 70% plane	<u>NON</u> MANDATORY
	(residential) (Brazil)			Minimum Illuminance	E <sub>MÍN</sub>	daylit hours (10 h/day)	60 lx in 75% plane	
	ISO CIE NBR 8995 - Lighting in work spaces (Brazil)	Daylight	(no definition)	Daylight Factor	DF	recommended for offices with one side windows	must not be under 1% in work planes 3m away from windows and 1m distant from side walls	<u>NON</u> MANDATORY
		Sufficiency of	To report a percentage of <u>floor area</u> that exceeds a specified illuminance	Spatial Daylight Autonomy	sDA 300/50%	Describes annual sufficiency of ambient daylight levels in interior environments: percent of analysis area (the area where calculations are performed typically	Preferrable: 300 lux/50% in 75% of area; Acceptable: 300 lux/50% in 55% of area.	
	LM 83-12/23: Approved Method - IES Spatial Daylight	Daylight Illuminance	level for a specified amount of annual hours.	Spatial Daylight Autonomy	sDA 150/50%	across an entire space) that meets a minimum daylight illuminance level for a specified fraction of the operating hours per year.	150 lux/50% in 50% of area in spaces with less critical visual tasks	<u>NON</u> MANDATORY
	Autonomy (sDA) and Annual Sunlight Exposure (ASE) (IESNA) (USA, Canada)	Potential Risk of Excessive Sunlight Penetration	Looks at one potential source of visual discomfort: direct sunlight.	Annual Sunlight Exposure	ASE 1000/250	Expresses the potential for visual discomfort in interior work environments. Percent of an analysis area that exceeds a specified direct sunlight illuminance level more than a specified number of hours per year.	Threshold of 1000 lux in 250h/year (admits 10 h/day of sunlight)	
	-	Windows and Skylight Details	Factors that influence daylight transmission	visible light transmittance	VLT		5% in regular side windows 10% if glass is sloped from 20-85° and 15% for skylights	
			To reduce the consumption of			industries	5%	
			energy associated with lighting, in any construction that requires			offices	2%	PARTIALLY
	Reglamento Técnico de	Exploitation of	lighting to develop any type of	Coeficiente de Luz Diurna		classrooms	2%	MANDATORY
SC	Iluminación y Alumbrado Público (RETILAP) (Colombia)	daylight	activity, the natural light provided by the radiant energy of the sun must	(Daylight Factor)	CLD / DF	healthcare	1%	(light can be complemented
٨R			be used, which is available			Bedrooms/dormitories	0.5% (in 75% of space area)	with electrical)
NDARD			throughout the day directly or			Kitchens	2% (50% of space area)	
Z			through the celestial vault.			living rooms	1% (50% of space area)	

		<b>-</b>	Factor Luz Día (Daylight Factor)	FLD / DF	classrooms	no less than 2%	
		To provide environmental conditions to ensure a proper visibility for the			in temperate/cold climates	1/3	1
NTC 4595 - Planning and		distinct visual tasks. The focus on daylight is to guarantee that the			in warm/dry climates	1/4	1
design of school	Comodidad Visual		window-to-floor ratio	WFR	in warm/humid climates	1/5	
environments and facilities	(Visual Comfort)	greatest part of school journey has			· · · · · · · · · · · · · · · · · · ·		
(2020) (Colombia)		lighting requirements fulfilled	Minimum setbacks from		openings with translucent glass	increase of 20% of area	-
		without the use of electric light.	window to outside obstacles		distance from window to obstacles to ensure access to daylight	3m	
					offices, according to each type of workplace	4% (600lx) 3% (450 lx) 2% (300lx) 1% (150 lx)	
		Specified exterior natural light design illuminance value and the	Daylight Factor	DF	residential spaces	bedrooms, living rooms: 2% bathrooms, corridors, restaurants, stairs: 1%	
	Standard Value for Daylight	illuminance value for reference planes with the standard value for			educational facilities	classrooms, laboratories: 3% circulations, bathrooms: 1%	
		appropriate daylighting efficiency.			healthcare	clinics, pharmacies, laboratories: 3% lobby, waiting rooms, offices: 2% circulations, bathrooms: 1%	
GB 50033:2013 - Standard for			Standard Illuminance		for interior natural illuminance	kitchens: 300lx toilets, passages, staircases: 150lx classrooms: 450lx	NON
daylighting design of buildings (China)			Daylight Glare Index	DGI	evaluates glare from windows	20: imperceptible; 23: slightly perceptible; 25: acceptable; 27: discomfort; 28: intolerable.	MANDAT
			window-to-floor ratio	WFR	to reach each DF value (side windows)	I: 1/3 (lighting depth: 1.8) II: 1/4 (lighting depth: 2.0) III:1/5 (lighting depth: 2.5) IV:1/6 (lighting depth: 3.0) V: 1/9 (lighting depth: 4.0)	
			window-to-floor ratio	WFR	to reach each DF value (roof windows)	I: 1/6 (lighting depth: 1.8) II: 1/8 (lighting depth: 2.0) III:1/10 (lighting depth: 2.5) IV:1/13 (lighting depth: 3.0) V: 1/23 (lighting depth: 4.0)	
			Factor de Luz Día (Daylight Factor)	DF		< 1% insufficient = 2% minimum required ideal value: 2 < DF < 5 % space is essentially daylit: between 5% - 10% >10% possible glare occurrence	
			Spatial Daylight Autonomy	sDA	schools and offices	300 lux / 50% occupied hours in >55% room area (good); and >75% (very good)	
Términos de Referencia Estandarizados con Parámetros de Eficiencia Energética y Confort Ambiental () - TDReMOP v2016 (Chile)			,		hospitals	300 lux / 50% occupied hours >75% (good); and >90% (very good)	
	Confort Visual: Luz Natural (Visual Comfort:	(no definition)	Daylight Autonomy	DA	daylight contribution in spaces throughout the year	< 50%: low economy 50% ≤ DA < 80%: medium economy ≥ 80%: high economy	MANDAT
	Daylight)		Useful Daylight Illuminance	UDI	useful levels of illuminance for occupants	≥ 80% of the year w/ UDI 200 - 3,000 lux (acceptable) > 50 - < 80% of the year UDI 200 - 3,000 lux (minimum)	
			Daylight Glare Probability	DGP		DGP > 0.35 % (imperceptible) DGP ≤ 40 % (perceptible) DGP ≤ 0.35 % (no glare occurrence)	

					for visual tasks	<ul> <li>&gt; 2000 cd/m<sup>2</sup> too bright for any tasks</li> <li>&gt; 1000 cd/m<sup>2</sup> bright to visual field</li> <li>&lt; 500 cd/m<sup>2</sup> acceptable</li> <li>&lt; 30 cd/m<sup>2</sup> unacceptable (too dark)</li> </ul>	
	Natural Lighting:	Where, for the purposes of natural lighting, a room is provided with one or more openings, such opening or openings shall be situated in an external wall, or in a suitable position in the roof of the building, and shall be provided with a zone of space					
SOUTH AFRICAN NATIONAL	general	Where such opening is glazed, it shall be glazed with transparent or approved translucent glazing material, in accordance with the requirements of SANS 10400-N.	minimum light transmittance	VLT	Openings can be glazed with transparent or approved translucent glazing material, in accordance with the requirements of SANS 10400-N. SANS 10137 3.48 – "translucent descriptive of a glazing material or sealant that permits light to pass through but with a degree of obscuration and diffusion"	No stated minimum light transmittance values found.	
STANDARD - The application of the National Building Regulations Part O: Lighting	/	Opening's area for Low cost construction for 'poorer communities'	window-to-floor ratio	WFR	Category 1 buildings – F2 (small shop), H3 (domestic residence consisting of two or more dwelling units on a single site) or H4 (dwelling house – dwelling unit on its own site)	No less than 5% of the total area of such openings	
and ventilation (SANS10400- O)	Opening's area	Opening's area for Standard construction	window-to-floor ratio	WFR	Standard constructions; The openings to a room which opens onto a roofed and enclosed balcony, a gallery or a veranda;	No less than 10% or 0,2sqm of the total area of such openings; At least 10% of the combined room areas	
This part of SANS 10400 provides deemed-to-satisfy requirements for compliance		The openings which opens onto a roofed and enclosed space	window-to-floor ratio of combined areas	WFR	Opening's area in relation to the combined floor area of the room concerned and the balcony,gallery or veranda	shall be at least 10 % of the combined floor area of the room concerned and the balcony, gallery or veranda	
with part O (Lighting and Ventilation) of the National Building Regulations. Developed by the South African Bureau of Standards	Zone of space	This considers potential obstructions that would influence amount of light entering rooms in plan	Minimum cothools from		Zone of space outside the opening – this can be divided into portions. Parallel planes. This considers potential obstructions that would influence amount of light entering rooms in plan.	0,5m boundary line on either side of a boundary (minimum practical zone of space = minimum of 1m)	
(SABS), SANS 10400 is a series of regulations that set the standards for building			outside obstacles		a building line, where present, are within a property, therefore the length of zone to the boundary zone should be greater that the length of zone to the building line	Min 1m length of zone to building line	<u>MANDATO</u>
construction across the nation. These regulations are					there is a converse restriction on building height to 24m of a habitable room	Max 8m length of zone	
more than just recommendations; adhering to them is mandatory by law.		in relation to vertical obstruction for habitable room			Ratio of distance to obstruction in relation to height of obstruction. For habitable rooms in residential/institutional buildings	1/3 the distance from the top of the opening to the top of the obstruction, minimum of 1m	
	Length of zone		length of zone		Ratio of distance to obstruction in relation to height of obstruction. EXCEPT residential/institutional buildings	1/5 the distance from the top of the opening to the top of the obstruction, minimum of 1m	
					Length of zone in relation to vertical obstruction. For bathrooms, shower, restrooms	1/10 the distance from the top of the opening to the top of the obstruction, minimum of 1m	
	Coverings over openings	If any projections are likely to significantly reduce the amount of light reaching such openings, at least two-thirds of the plan area of the zone of space shall have an unrestricted shaft.			any projections that are likely to significantly reduce the amount of light reaching such openings (sizes of shadowing devices)	at least 2/3 of the plan area of the zone of space shall have na unrestricted shaft	
			Daylight Factor	DF	the ratio of interior nonzontal munimance at an especific point to the exterior horizontal illuminance from a CIE standard overcast sky that provides this	varies according to sky models and climates	
			Daylight Autonomy	DA	Illuminance to a chase Percentage or fraction of the occupied time throughout the year when a target illuminance value is met or exceeded at a specific point by daylight alone	300 lux (DA <sub>300</sub> )	
			Continuous Daylight Autonomy	DA <sub>con</sub> / cDA	An extension of DA that gives credit for any fraction of the daylight target illuminance	150lux, 300 lux (cDA <sub>300</sub> as 300 lux is the target)	

1	I	I			An outposion of DA that overcoses the partial is which doublets bruck and the		1
			Maximum Daylight Autonomy	DA <sub>max</sub> / mD	An extension of DA that expresses the period in which daylight levels exceed na upper limit	3,000 lux (mDA <sub>3,000</sub> )	
			Spatial Daylight Autonomy	sDA	percentage of are in a room or building that meets a given DA value for a set analysis period	300 lux for 50% space 50% occupied hours; tends to increase satisfaction when in 75% of area	
			Useful Daylight Illuminance	UDI	Composed by three ranges including the percentage of occupied hours of the year when daylight illuminance at an interior point of interest is judged to be at "useful" levels, very low levels or high levels	UDI supplementary: below 100lx UDI useful: 100 to 3,000 lx UDI exceeded: above 3,000 lux	
ANSI IES LP-3-20-Lighting Practice_Designing and	Daylighting Design	Aimed at meeting targets for desired performance through careful decisions on multiple key design	Annual Sunlight Hours / Direct Sunlight Hours	ASH	number of hours when a particular point in analysis is likely to receive direct sunlight (to evaluate exterior shading; operable shading devices; other design solutions)	number of hours that exceed 1,000 lux	
Specifying Daylighting for Buildings (2020) (USA) "This document provides detailed discussions and		parameters, given specific context.	Annual Daylight Exposure	ADE	Cumulative amount of visible light incident on a point of interest, measured in lux.hours/year (applied to spaces with light-sensitive artwork)	different parameters for each type of artwork	<u>NON</u>
			Annual Sunlight Exposure	ASE 1000/250	Addresses how much direct sunlight a space receives, using a single value (standardized by LM 83)	exceeds 1,000 lux in 250h	MANDATORY
guidelins on the design and performance of building systems."			Daylight Glare Index	DGI	Numerical value based on the window and space static luminance conditions under a specified daylight condition	14 = imperceptible 16 = just perceptible 18 = perceptible 20 = just acceptable 22 = unacceptable 24 = just uncomfortable 26 = uncomfortable 28 = just intolerable 30 = intolerable	
			Daylight Glare Probability	DGP	Attempts to compute the fraction of the population who might consider a daylight condition to be uncomfortable	DGP ≤ 0.35: imperceptible 0.35 ≤ DGP ≤ 0.40: perceptible 0.40 ≤ DGP ≤ 0.45: disturbing	
	Design Parameters	Those that designers have control over () Each decision turns design parameters into context parameters for the decisions to follow.	Vertical shadow angle / profile angle	a <sub>P</sub>	apparent altitude of the sun relative to a vertical surface of interest to evaluate sunlight penetration distance for the shading impact of an overhang of light	calculated by Equation A-10 in Annex A; varies according to latitude and season	
					Minimum acceptable window size	25-30%	
			visible light transmittance	VLT	espectrally neutral	35-40%	
			Skylight area			4-6%	
EN 12464-1: Light and Lighting - Lighting of Indoor Work Places (2011) (Poland, Denmark)			Daylight Factor	DF	In rooms with side windows, in the workplace located at a distance of 3 meters from the outer wall and 1 meter from the side wall	not less than 1%	MANDATORY
		(no definition)	Target Daylight Factor	$DF_{T}$	residential, schools	0.4% to 1.7% (Table 4 in the document)	
SP 23.102.2003 - Natural		(no definition)	Target Daylight Factor	DF <sub>T</sub>	Work spaces	0.3% to 1.4% (Table 6 in the document)	
Lighting of Residential and Public Buildings (Russia)		(no definition)	window-to-floor ratio	WFR	defined according to calculation formulas, graphs and the DF parameters	defined according to calculation formulas, graphs and the DF parameters	
SP 52.13330.2016 - Daylighting and Artificial		(no definition)	Daylight Factor	DF (KEO)	According to visual accuracy/category work levels, to overhead or combined lighting	from 2% to 4%	
Lighting (Russia)		(no demittory	Daylight Factor	DF (KEO)	According to visual accuracy/category work levels, to side openings	from 0.5% to 1.5%	
EN 410 - Glass in building - Determination of luminous and solar characteristics of glazing (2011) (Europe)		(no definition)	Luminous transmission of glazing		test method and calculation		
EN 14500 and EN 14501 - Blinds and shutters - Thermal		(no definition)	visible light transmittance	VLT	Performance of the solar protection: glare class (depends on luminous transmitances normal-normal and normal-hemispherical)		

and visual comfort - Performance characteristics		(	visible light transmittance	VLT	Performance of the solar protection: diffuse transmittance		
and classification (2021) (Europe)	"outside views"	(no definition)			Performance of the <b>solar protection</b> : class of visual contact with outside	(no values)	
NF X35-103 - Ergonomics - Ergonomic Principles for	Access to daylight	(no definition)			required for all workplaces	(no values)	
Workplace Lighting (2013) (France)	outside views	(no definition)			considered for all workplaces	(no values)	
EN 16798-1 & CEN 16798-2 - Energy performance of buildings - Ventilation for buildings (2019) (Europe)	Access to daylight	considered for all buildings	Daylight Factor	DF	Nin and max requirements for DF of each daylight opening of a space. Specific calculation formulas for DF from geometric parameters and glazing parameters. Daylight supply factor is calculated from DF weighted by duration of solar protection activation. This is used for computing the electric lighting energy.	Specific calculation formulas for DF from geometric parameters and glazing parameters	
	outside views	considered for all buildings				(no values)	
Standard 90.1-2022 (SI			Window-to-Wall Ratio	WWR	for vertical fenestration	max. 40% of wall area	
Edition) - Energy Standard for Sites and Buildings Except	Lighting	(no definition)	fenestration area (skylight)		for skylights	max. 3% of roof area	
Low-Rise Residential Buildings (USA, Canada)	Lighting	1	Visible Transmittance/solar heat gain coefficient	Assembly min. VT/SHGC	ratio of VT/SHGC for all types of vertical fenestration (fixed, operable, entrance door) (Ratio Visible Transmittance/Solar Heat Gain Coefficient)	min. 1.10	
	Daylight opening ratio to the wall area	Minimum daylight opening should be secured for the health management	*	.,			
	of a habitable room	of te building environment Minimum daylight opening should be					
	Daylight opening ratio to the floor area of a habitable room	secured for the health management of te building environment. Should be noted that the ratio alone is not enough to get na acceptable indoor visual environment, as a minimum ratio induce small rooms to have					
ISO 19454/2019: Building Environment Design - Indoor Environment - Daylight Opening Design (Europe, UK)	Levels of indoor daylight based on human visual needs and the extent of sunlight	Ine extent of Suffight into the habitable rooms should be determined in the project information. Sunlight is undesirable from the viewpoint of glare, excessive luminance contrast and overheating. However, it can create pleasing patterns of light and shadows on surfaces in interiors and make the space vivid and cheerful. Exposure to sunlight in the morning is essential to maintain good					
	Quality of views to exterior	The views to the exteriors are defined as the views out of the windows and/or rooflights.It is essential to get openness and quality views to ensure occupants' visual comfort and connection to the exterior the large the advight opening is,					
	Control of glare	the larger the daylight opening is, the more important the glazing					
	caused by daylight Daylight control systems	selection and shading effectiveness are to control glare and heat gain by					
	373101113	users.					
	Davlight calculations	The absolute levels of illuminance that are needed for any particular task depend on the visual acuity convince for the task and tas a locore	Average Daylight Factor	DF <sub>avg</sub>	can provide a quick overview of the overall level of daylight within a room, and can be useful when comparing different design solutions; is sometimes considered an index of the porousness of a building, i.e. how much of the envelope is open to skylight (only applicable to diffuse light, never for sunlight)	If a room is not too deep or obstructed, ADF = 5% or more ensures daylit space; DFavg < 2% makes a room too dull. For domestic interiors, DFavg = 2% can be enough, although some tasks require more	

	שמעווצווג כמוכעומנוטווא	degree, the nature of the environment in which the task is to be carried out.	Basic Daylight Autonomy Useful Daylight	DA	Eint = $(ADF \times Eext \times fo) / 100$ ; where Eint is the average internal (horizontal) illuminance (lux), DFave is the average daylight factor (%), Eext is the external horizontal diffuse illuminance (lux) and fo is the orientation factor (table 3.2) annual occurrence of illuminances across the work plane that are within a range	No value directly recommended; Estimations of Eext to obtain Eint = 300 lux UDI = 100-300 lux (supplementary); UDI = 300-	1
			Illuminance	UDI	considered 'useful' by occupants	3000 lux (autonomous)	
SLL Lighting Guide: Lighting for the Built Environment - LG 10/2014: A guide for designers (UK) "This guide will take the	Internal space planning	Daylight is extremely desirable in some spaces, whereas in others it is less important, and indeed may need to be excluded depending on the function of the space (e.g. control rooms). Thus, different functions should lead to spaces that relate to daylight in different ways, as appropriate. This is why space planning and interior layout is an	angle of visible sky	AVS	measured from the centre of the window to the top of external obstruction	$\theta > 65^\circ$ , reasonable results. $45^\circ < \theta < 65^\circ$ , larger windows and/or changes to room layout are usually needed. $25^\circ < \theta < 45^\circ$ , it is very difficult to provide adequate daylight unless very large windows are used. $\theta < 25^\circ$ , it is often impossible to achieve reasonable daylight, even if the whole window wall is glazed.	
reader through the process of daylight design, from		important stage of daylight design.	head height		window head height above floor level	Table 2.1	
background and theory through to initial design and then detailed design. A section about visualisation techniques then follows, although the use of	Initial design considerations - Building positioning and obstructions	Effective daylight design must start at the site layout stage, before windows are considered in detail.	obstruction angle		the angle the obstruction makes from the centre of the window, measured from the horizontal	OA < 25°, good daylighting; 25° < OA < 45°, large windows and/or changes to room layout; 45° < OA < 65°, very large windows; OA > 65°, impossible to achieve reasonable daylight	<u>NON</u> MANDATORY
visualisation tools can be usefully employed at any stage of the process. For each of these stages in the process, this guide will highlight the key considerations to be made		The orientation of building faces, and hence the windows	Vertical Sky Component	VSC		VSC at least 27%, good daylighting; 15% < VSC < 27%, large windows and/or changes to room layout; 5% < VSC < 15%, very large windows; VSC < 5%, impossible to achieve reasonable daylight	
and explain the design techniques that can be used."		views out.	Annual Probable Sunlight Hours	APSH	criterium for good daylighting	min. 25% sunlight hours and at least 5% during winter (Sep. 21 - Mar. 21)	
teeningues that can be used.			Light Trasmittance of glazing		diffuse transmittance according to glass type	0.3 - 0.8 (Appendix I)	
	Views in and out	A view out from a window enhances the experience of the building for all users. Views provide a connection to the external landscape, which can reveal seasonal and diurnal variation, and could include human activity or wildlife. In addition, a view comprising elements at some	Horizontal sight angles		Views provide a connection to the external landscape, which can reveal seasonal       Insufficient: <14°;	Sufficient: >14°; Good: >28°;	
			Layers			Sufficient: landscape +1 layer; Good: landscape +1 layer;	
		distance from the occupant can facilitate relaxation of the eye muscles by allowing occupants to take visual breaks from their work, for example by gazing into the	distance from windows			Insufficient: <6m from view; Sufficient: >6m from view; Good: > 20m from view; Excellent: >50m from view.	
					criterium for good daylighting	min. 1%	
				DE	room is gloomy, electric light is required during the day	< 2%	1
		In site layout planning, it is	Average Daylight Factor	$DF_{avg}$	room will seem good daylit, but electric light might be needed for some tasks	2% - 5%	1
		area of sky will be visible at each			room is brightly lit and electric light is rarely needed	> 5%	1
		window so that good internal	area of glazing		including the combined surface area of the floor, ceiling, walls and glazing	1/25th total surface area of room	1
	Light from the sky	lighting can be provided from	setbacks between buildings		to maintain privacy	at least 22m away	
		windows of a reasonable size. This is largely determined by the window's proximity to obstructions, such as neighbouring buildings or large overhangs.	angle of visible sky	AVS	measured perpendicular to the window from the window's centre	> 65°, good daylighting; 45°-65°, should have larger windows; 25°-45°, very large windows; < 25° not possible to get good daylighting	
		overridiigs.			measured from the centre of the window. with the angle measured between the	< 25°, free from obstruction	

Daylighting in older people's			angle of obstruction	AO	top of the obstruction and the horizon line	≥ 25°, should have no overhangs to obtain 65° sky angle
housing 2015 (UK)	Window design: aspect	As many older occupants might have impaired mobility or be affected by long term illness, views should be visible to people who are seated or lying down.	sill height layers		height between finished floor level and lower point of window	800mm allowed floor-to-ceiling glazing in case of balconies and ground pavement should have natural features; spaces w/ human activities; near and distant features of interest; external reference points, free from obstructions
	Sunlight Availability	most people like to have some direct sunlight, provided they have some control over it. Sunlight can also be important for health, particularly in the winter months. Exposure to direct sunlight can be particularly important for people who are largely housebound.	Annual Probable Sunlight Hours	APSH	the dwelling receives sunlight for a proportion of the total number of hours that sunlight would, in the course of an average year, fall on unobstructed ground at the same location	min. 25% sunlight hours and at least 5% during winter (Sep. 21 - Mar. 21)
	Sunlighting	People like sunlight.() The sun is seen as providing light and warmth, making rooms look bright and cheerful and also having a therapeutic, health-giving effect.	Annual Probable Sunlight Hours	APSH	This considers only the hours of sunlight a window will receive over a 12 month period. Because the test relates only to sunlight, only windows facing within 90 degrees of due south are considered under the methodology	APSH = 1/4 of total daylit hours, including at least 5% of APSH in the winter months (21 Sep. to 21 Mar.) if APSH ≤ 4%, the loss of sunlight is small; If APSH > 5%, reduction is noticed
	Light from the sky	The quantity and quality of daylight inside a room will be impaired if obstructing buildings are large in relation to their distance away. The distribution of light in the room will be affected as well as the total	Vertical Sky Component	VSC	This takes no account of direct sunlight and assesses only the amount of diffuse light within a room related to an affected window. this is a measure of the amount of sky visible from the window of an affected room	the window must have a view of 27% of the 'dome of the sky'
		amount received.	Obstruction angle γ		building-to-building angles	values in Table F1 Min.: 300 lx
			Target Illuminance	Ε <sub>T</sub>	ET (lx) for half of assessment grid	Min.: 300 ix Med.: 500 ix Max.: 750 ix
	Interior daylighting recommendations	(no definition)	Target Illuminance	Е <sub>тм</sub>	ETM (lx) for 95% of assessment grid	Min.: 100 lx Med.: 300 lx Max.: 500 lx
			Target Daylight Factor	D	Target daylight factor D for half of assessment grid	Min.: 2.1% Med.: 3.5% Max.: 5.3%
Site layout planning for daylight and sunlight: a guide to good practice ("BRE			Target Daylight Factor	D	Target daylight factor D for 95% of assessment grid	Min.: 0.7% Med.: 2.1% Max.: 3.5%
daylight and sunlight") (UK) (2022)	Alternative to skylight and sunlight access	(no definition)	Spacing-to-height ratio		(spacing of obstruction)/ (height above reference point)	values in Table F1
	Site layout planning: Gardens and open spaces	Good site layout planning for daylight and sunlight should not limit itself to providing good natural lighting inside buildings. Sunlight in the spaces between and around buildings has an important impact on the overall appearance and ambience of a development.			Children's playgrounds;	at least half of the garden/amenity area should receive at least two hours of direct sunlight on 21 March.
		Views out through daylight openings can help building occupants to feel	Horizontal sight angles		as recommended by BS EN 17037, views out include three distinct layers: sky, landscape, and ground. Generally, a view of nature is preferred to a view of a built environment, as is a wide and distant view to a narrow and near view, and a	min.: ≥ 14° med.: ≥ 28° max.: ≥ 54°

Image: control is an interval if and interval is a standard is for begin is and its is and configuration of window sin.         Image: control is a standard is for begin is a standard is and configuration of window sin.         Image: control is a standard is standard is standard is a standard is standard is a standard is a		View	world and less trapped, and thus have a therapeutic or relaxing effect. This is all the more important where people have to be indoors for long periods.	layers Outside distance of the view		diverse and dynamic view to a monotonous view. Glazing materials should provide a clear, undistorted, and neutrally coloured view out. the landscape layer is visible from not less than 75% of the reference points in the living or working area; the view should provide environmental information on location, time, and weather.	Min.: landscape; Med.: landscape + other layer; Max.: all 3 layers. Min: ≥ 6,0m Med: ≥ 20,0m Max: ≥ 50,0m	-
Standards for being at standards for being at and pening to starter typing at virtual starter and or virtual at typing at virtual starter and or virtual starter and virtual starter an			(no definition)	Target daily sunlight hours		day between 19-feb and 21-oct. Time is measured horizontally in the middle of any		<u>NON</u> MANDATORY
Subject         Userget (no value)				Daylight Factor	DF	Work spaces		
and openings on intrivise Lighting of Wisel Environment (Lapan)         Were View         the set and configuration of window: window is regulated many strictly be view quarky strictly be view quarky strictly is regulated analy opening of window is regulated analy by the area of window is regulated by the area of window is regulated window to wind window.         Incomalized (no values)         Incomalized (no values)         Memory (no values)           Output the regulated participation of window is present of windowindow is present of window is present of window is present of w	Standards for Design and	Daylight	spaces will be evaluated to reduce energy-consumption by electric	Vertical Illuminance			(no values)	
Indefinition Lighting and view         View         undows wile be regulated make satisfy the view quality satisfy the view quality particular particular the view and dright view wind over the view quality the view of dright view wind dright view wind over the view quality the view of dright view wind over the view quality wiew and dright view wind over the view wind view of dright view wind view of d				Solid angle of windows			(no values)	NON
Link owneek (ruppa))         Concernal visual evolutions         Overall visual evolutions         Possible visual evolutions         Possi	Lighting and Visual	View	windows will be regulated mainly to			related to size and configuration of windows	(no values)	
Gare         Gare/(no definition)         Genation/Vote/ (no values)         Genation/Vote/ (no values)         Genation/Vote/ (no values)         (no values)           Daylight/View/ Guide (RCA) (Singsport)         Daylight/View/ (ref values)         Result window of floor ratio (ref values)         Result values)         Result values/ (ref values)         Result values)         Result values/ (ref values) </td <td>Environment (Japan)</td> <td></td> <td></td> <td>Overall visible volume</td> <td></td> <td></td> <td>(no values)</td> <td></td>	Environment (Japan)			Overall visible volume			(no values)	
Image: base of windows (resident of by the registering by the regi		Glare		-	<u>PGSV</u>	using vertical illuminance (work spaces)	(no values)	
Listing (V) (V)         by the area of windows (resident) space)         window to floor ratio         WFR         from 10-50m; affects level 23 and above from 30-70m; affects level 13 and lower         from 30-70m; affects level 13 and lower from 30-70m; affects level 13 and lower         Mode from 30-70m; affects level 13 and lower         Mode fro			-	area of windows			(no values)	
Space between buildings         Space between		Daylight/View	by the area of windows (residential	window-to-floor ratio	WFR			
buildings         buildings         stages to minimise reflected glare occurrence         increases occurence         increas				Setbacks between		Spaces between buildings must be considered during the planning and design		-
Site analysis         Site analysis         New buildings         Height ratio         The height ratio is derived by comparing the height of the building with that of a surroundin building. A height ratio is derived by comparing the height of the building with that of a surroundin building. A height ratio is derived by comparing the height of the building with that of a surroundin building. A height ratio is derived by comparing the height of the building with that of a surroundin building. A height ratio is derived by comparing the height of the building with that of a surroundin building. A height ratio is derived by comparing the height of the building with that of a surroundin building. A height ratio is derived by comparing the height of the building with that of a surroundin building. A height ratio is derived by comparing the height of the building with that of a surroundin building. A height ratio is derived by comparing the height of the building with that of a surroundin building. A height ratio is derived by comparing the height of the building.         (no values)         Non.           Guide (BCA) (Singapore)         Useful and scientific method to study the probability of reflected glare and its impact on neighbouring buildings.         Useful and scientific method to study the probability of reflected glare and its impact on neighbouring buildings.         Davight Glare Probability of reflected surface Probability in a surroune of insolation of the angle between the sarround of				buildings		stages to minimise reflected glare occurrence		-
Vindow-to-wall Ratio         Window-to-wall Ratio         WWR         Increases occurrence of reflected daylight gire         0.5 and higher         0.5 and higher           Giare evaluation         Giare evaluation         Suggest and is impact on neighbouring buildings.         Deprint Giare Probability buildings.         Deprint Giare Probability buildings.         Deprint Giare Probability and to 0.40         most robust metric that generates the most reliable results under daylighting ounder 0.40         most robust metric that generates the most reliable results under daylighting ounder 0.40         most robust metric that generates the most reliable results under daylighting ounder 0.40         most robust metric that generates the most reliable results under daylighting ounder 0.40         most robust metric that generates the most reliable results under daylighting ounder 0.40         most robust metric that generates the most reliable results under daylighting ounder 0.40         most robust metric that generates the most reliable results under daylighting ounder 0.40         The ounder ounder ounder the song between the zaylight for ounder ounder insolation as the angle at which the sun rises are at least 10 degrees         must be guaranteed between 22 April and 22 August; in apartments w/ 4 or more rooms, at least 2         2 h (uninterrupted)         MANDATORY MANDATORY           Guidelines for calculating the duration of direct sunlight (Estonia)         miss are at least 0 degrees and the angle between the zaylight rowision the sun and the facade under consideration is at least 10 degrees         Devine finator, spatial daylight reliamance         CEN standard TS EN 17037+A1 should be considered         <		Site analysis	New buildings	Height ratio		surroundin building. A heigher ratio means the evaluated building is comparatively		
Base       Study the probability of reflecting gare and its impact on neighbouring buildings.       Daylight Glare Probability buildings.       DGP       most robust metric that generates the most reliable results under daylightings.       perceptible: 0.35 < DGP < 0.40 disturbing: 0.40 < DGP < 0.45 intolerable: DGP > 0.40         Guidelines for calculating the duration of direct sunlight (Estonia)       Insolation       Function of insolation       Insolat	Guide (BCA) (Singapore)			Window-to-wall Ratio	WWR	increases occurrence of reflected daylight glare	0.5 and higher	MANDATORT
Subject         Subject <t< td=""><td></td><td></td><td></td><td></td><td></td><td>most robust metric that generates the most reliable results under daylighting</td><td></td><td rowspan="2">_</td></t<>						most robust metric that generates the most reliable results under daylighting		_
Image: billing and its impact on neignouring buildings.         impact on neignou buildings.         impa		Glare evaluation		Daylight Glare Probability	DGP		· · ·	
Guidelines for calculating the duration of direct solar radiation is considered insolation as the angle at which the sun rade at east 6 degrees and the angle between the azimuth of the sun and the facade under consideration is at least 10 degrees       must be guaranteed between 22 April and 22 August; in apartments w/ 4 or more rooms, at least 2       2.5 h (continuous) or 3 h (interrupted)         AMADATORY       must be guaranteed between 22 April and 22 August; in apartments w/ 4 or more rooms, at least 2       2.5 h (continuous) or 3 h (interrupted)       PARTALLA         Must be guaranteed between 22 April and 22 August; in apartments w/ 4 or more rooms, at least 3       2 h (uninterrupted)       PARTALLA         Indensely built-up areas       0.5 h       0.5 h       0.5 h         in densely built-up areas       0.5 h       0.5 h       0.6 h (interrupted)       0.6 h (interrupted)         Math DartoRY       Partilitation       0.6 h (interrupted)       0.5 h       0.6 h (interrupted)       0.6 h (interrupted)         Math DartoRY       Partilitation       0.6 h (interrupted)       <								-
Guidelines for calculating the duration of direct sonidariation is considered insolation as the angle at which this sun rises are at least 6 degrees and the angle between the azimuth of the sun and the faced under consideration is at least 10 degrees         Duration of insolation         Multiple factor, spatial day (fictor)         Duration of insolation         Partner fields of pre-school         A. (uninterrupted)         Partner fields of pre-school         Partner fields of pre-school         A. (uninterrupted)         Partner fields of pre-school         Partner fields of pre-school         A. (uninterrupted)         Partner fields of pre-school         Partner fields of pre-school         A. (uninterrupted)         Partner fields of pre-school         Partner fields of pre-school         A. (uninterrupted)         Partner fields of pre-school         Partner fields of pre-school         A. (uninterrupted)         Partner fields of pre-school         Partner fields of pre-school         A. (uninterrupted)         Partner fields of pre-school			Dunungs.					
(Estonia)       the angle between the azimuth of the sun and the façade under consideration is at least 10 degrees       in densely built-up areas       0.5 h       places, school in playcoms of pre-school         in densely built-up areas       3 h       3 h       3 h       3 h       addense       places, school healthcare         in densely built-up areas       3 h       3 h       addense       3 h       addense       places, school healthcare         Green certificate regulation for buildings and settlements (2017) (Turkey)       Daylight provision and View       Daylight provision angles       Definition	-	Incolation	insolation as the angle at which the	Duration of incolation		must be guaranteed between 22 April and 22 August; in apartments up to 3 rooms,	2 h (uninterrupted)	PARTIALLY MANDATORY (fc
Green certificate regulation for buildings and settlement (2017) (Turkey)       Daylight provision and View	-	Insolation	the angle between the azimuth of	Duration of insolation		in densely built-up areas	0.5 h	places, schools,
Image: big			-			in playrooms of pre-school	3 h	healthcare)
Green certificate regulation for buildings and settlements (2017) (Turkey)       Daylight provision and View       Daylight factor, spatial daylight illuminance       CEN standard TS EN 17037+A1 should be considered       MANDATOR         Image:       Image: <t< td=""><td></td><td></td><td>CONSIGERATION IS AT least 10 degrees</td><td></td><td></td><td></td><td></td><td></td></t<>			CONSIGERATION IS AT least 10 degrees					
Green certificate regulation for buildings and settlements (2017) (Turkey)       Daylight provision and View       Image: (no definition)       Definition       Definition <t< td=""><td>  </td><td></td><td></td><td></td><td></td><td>fields of pre-school, healthcare, welfare institutions</td><td>3 h in at least 50% of the area</td><td></td></t<>						fields of pre-school, healthcare, welfare institutions	3 h in at least 50% of the area	
for buildings and settlements (2017) (Turkey)       Daylight provision and View       (no definition)       Uniformity       British Standard BS 8206 Part 2 (Code of practice for daylighting) should be used       MANDATOR         Image:       Image: <t< td=""><td></td><td></td><td></td><td>daylight illuminance</td><td>DE</td><td>CEN standard TS EN 17037+A1 should be considered</td><td></td><td>-</td></t<>				daylight illuminance	DE	CEN standard TS EN 17037+A1 should be considered		-
(2017) (Turkey) and View and View and View and View angles [agers] (no definition) Unformity angles [agers] (EN standard TS EN 17037+A1 should be considered]	Ŭ	Daylight provision			DFm	British Standard BS 8206 Part 2 (Code of practice for daylighting) should be used		
layers CEN standard TS EN 17037+A1 should be considered	-		(no definition)					
	(2017) (TUIKEY)			-		 CEN standard TS EN 17037+A1 should be considered		4
dictance			layers	distance				4

Resolución 0549 de 2015, Anexo I - Guía de Construcción Sostenible para el ahorro de agua y energía em las edificaciones (Colombia)	Buenas Prácticas - Luz del día (Good practices - Daylight)	Advanced systems and control devices offer better daylighting conditions, pleasant to users and energy efficient in buildings. Those systems need to be connected to general architectural strategies in buildings.	Coeficiente de Luz Diurna (Daylight Factor)	CLD (DF)		values defined by RETILAP	
"A reference document for the design of new building, efficient in water and energy		The energy saving passive strategies	Relacción Ventana-Pared (Window-to-wall Ratio)	RVP (WWR)		max. 40%	<u>NON</u> MANDATORY
use. The goal is to provide a tool for the implementation of sustainable construction strategies to be applied in all country's cities. The Guide	Energía - Medidas Pasivas (Energy - Passive Strategies)	are those embodied in building design, and take advantage of the climatic conditions of the surroundings, maximizing natural thermal control sources, ventilation	ángulo de sombra vertical (Vertical shadowing angle)	VSA	provides a vertical shadowing for openings	no more than 70°	
aims to promote energy efficiency and water conservation during building occupation."		and energy reduction to provide comfort for occupants.	ángulos de sombra horizontal (Horizontal shadowing angle)	HSA	provides a horizontal shadowing for openings	no more than 70°	
Manual de Diseño Pasivo y	Estrategias de	Integration of aylighting and electric	Factor Luz Día (Daylight Factor)	FLD (DF)		too dark: DF < 2% adequate: 2% < DF < 5% ideal: 5% < DF < 10% too high: DF > 10%	
Eficiencia Energética en Edificios Públicos (Chile)	Iluminación Natural (Daylighting Strategies)	lighting to achieve a good lighting project and comfortable conditions to space occupants.	Porcentaje de la pared de la ventana (window-to-wall ratio)	(WWR)	according to room width	< 8 m: 20 % from 8 m to 11 m: 25 % from 11 m to 14 m :30 % longer than 14 m: 35 %	<u>NON</u> MANDATORY
			Transmisión Luminosa (Light Transmittance)	TL	To balance the choice of a glass based on the highest light transmittance and lowest heating transmittance possible	Table 5.3	
Guía de Diseño para la Eficiencia Energética en la Vivienda Social (Chile)	Comfort Lumínico (Lighting Comfort)	To obtain a good level of light comfort, natural lighting is recommended, both for the quality of light itself, as for the need to achieve energy efficiency. In general, natural lighting is appropriate both psychologically and physiologically, but in the absence of it from certain hours of the day, a complementary or permanent contribution of artificial light is necessary.	% Superfície Vidriada (ventanas) (window-to-floor ratio)	WFR	Window surface with respect to the space area	north and east - living: 27% south - bedroom: 10%	NON MANDATORY
	Estrategias de Iluminación Natural (Daylighting Strategies)	Another element that must be present inside the complex balance of design and efficiency.	Factor de Luz Diurna (Daylight Factor)	DF	residential spaces	living rooms: 1.5% (med.), 0.5% (min.) bedrooms: 1% (med.), 0.3% (min.) kitchens: 2% (med.), 0.6% (min.) w/out electric light: med. DF ≥ 5% w/ electric light: med. DF ≥ 2%	
			Spatial Daylight Autonomy	sDA <sub>200/40%</sub>	Describes minimum levels of natural lighting in spaces during occupied hours. All spaces except dwellings and guest rooms. Calculated according to LM 83.	at least 40% of the space receives at least 200 lux of sunlight for at least 30% of operating hours each year	
			Spatial Daylight Autonomy	sDA <sub>300/50%</sub>	Describes minimum levels of natural lighting in spaces during occupied hours. All spaces except dwellings and guest rooms. Calculated according to LM 83.	at least 50% of the space receives at least 300 lux of sunlight for at least 50% of operating hours each year	
	Light Exposure	Provide indoor light exposure through daylight and electric light strategies.	Target Illuminance	Ε <sub>τ</sub>	Describes minimum levels of natural lighting in spaces during occupied hours. All spaces except dwellings and guest rooms. Calculated according to CEN 17037.	19 fc is achieved for >30% of floor area throughout 50% of daylit hours of the year	

Well v 2.0 (USA/Canada) (2024)		StrateBrest.	Target Illuminance	E <sub>T</sub>	Describes minimum levels of natural lighting in spaces during occupied hours. All spaces except dwellings and guest rooms. Calculated according to CEN 17037.	28 fc is achieved for >30% of floor area and average illuminance 9 fc is achieved for >95% of floor area throughout 50% of daylit hours of the year	<u>NON</u> MANDATOR
			envelope glazing area		ratio to the regularly occupied floor area of all spaces, including dwelling units and guest rooms	no less than 7% of the regularly occupied floor area	
	Daylight Design	Provide daylight exposure indoors	Visible light transmittance	VLT	for all spaces, including dwellings units and guest rooms	greater than 40%	
	Strategies	through design strategies.	Vertical envelope glazing		ratio to the regularly occupied floor area of each dwelling unit	no less than 15% - 1 point no less than 25% - 2 points	
		To connect building occupants with	Spatial Daylight Autonomy	sDA <sub>300/50%</sub>	Percent of analysis area that meets a minimum daylight illuminance level for a specified fraction of the operating hours per year.	Min: 300 lux / 50% in 40% occupied area; med: 300 lux / 50% in 55% occupied area; high: 300 lux / 50% in 75% occupied area; each regulargly occupied space achieves sDA 300/50% in at least 55% occupied area.	
	Daylight	the outdoors, reinforce circadian rhythms, and reduce the use of electrical lighting by introducing daylight into the space.	Point- in- time illuminances		perform computer simulations for illuminance at 9 a.m. and 3 p.m. on a clear-sky day at the equinox for each regularly occupied space. Demonstrate illuminance levels are between 300 lux and 3,000 lux at both 9 a.m. and 3 p.m.	55% occupied area: 1 point; 75% occupied area: 2 points; 90% occupied area: 3 points.	
LEED v 4.1 (USA/Canada) (2023)		uayight into the space.	Illuminances		measured illuminances in each regularly occupied space. Achieve illuminance levels between 300 lux and 3,000 lux.	55% occupied area 1x/year: 1 point; 75% occupied area 2x/year: 2 points; 90% occupied area 2x/year: 3 points.	
			Annual Sunlight Exposure	ASE 1000/250	Percent of an analysis area that exceeds a specified direct sunlight illuminance level more than a specified number of hours per year.	1000 lux in 250h/year for a maximum of 10% of the area (10 h/day of sunlight)	
		To give building occupants a	Layers and distance from		Provide occupants in the building with a view to the outdoor natural or urban	nature, urban landmarks, or art; objects at least 25 feet (7.5 meters) from the exterior of the glazing	<u>NON</u> MANDATO
	Quality Views	connection to the natural outdoor environment by providing quality views.	windows		environment for 75% of all regularly occupied floor area. Views must be through glass with a visible light transmittance (VLT) above 40%. If the glazing has frits, patterns, or tints the view must be preserved. Neutral gray, bronze, and blue- green tints are acceptable.	Occupants must have direct access to the view and be within three times the head height of the glazing	
			visible light transmittance	VLT	0	min. 40%	
LEED BD+C (USA/Canada) (2023)	Minimum acess to	To connect building occupants with the outdoors, reinforce circadian rhythms, and reduce the use of	Illuminance in space and time		Demonstrate through computer modeling or daylight measurements that illuminance levels comply with minimum daylight in regularly occupied space and adequate levels in the entire building	minimum in spaces: 10 lux in 90% occupied area; adequate levels in the building: between 150- 5000 lux for at least 50% occupied area.	
(2023)	daylight	electrical lighting by introducing daylight and views into the space.	obstruction or distortion		For at least 50% of the regularly occupied spaces in each residential unit, have one window, unosbtructed by frits, fibers, patterned glazing, or added tints that distort	flora, fauna, or sky;	
			Distance from windows		color balance.	objects at least 25 feet from the exterior of the window.	
LEED GBC CASA v 2 (2017) (Brazil)	Minimum performance of indoor space	Design buildings in a way to provide a proper amount of daylight indoors, with no harm to the thermal performance.	Fator de Luz Diurna / Daylight Factor	FLD / DF	FLD/DF must be locally measured, according to the method present in the standard NBR 15.575. Spaces are classified between intermediary or high performance, according to their main function, taking into account the DF values measured.	Living rooms, bedrooms, kitchens, laundries: intermediary $\ge 0,65$ ; High $\ge 0,75$ . Bathrooms, garages, internal or common circulations: intermediary $\ge 0,25$ ; high 0,35.	<u>NON</u> MANDATO
			Autonomia Espacial de Luz Diurna   Spatial Daylight Autonomy		Demonstrate through computer modeling or daylight measurements that illuminance levels comply with minimum sDA 300/50% in the regularly occupied floor area	sDA 300/50% of 55% (2 pts) or 75% (3 pts) (occupied area); 75% (1 pt) or 90% (2 pts) in healthcare	
	Luz Natural (Daylight)	To connect building occupants with the outdoors, reinforce circadian rhythms, and reduce the use of electrical lighting by introducing daylight into the space.	Point- in- time illuminances		perform computer simulations for illuminance at 9 a.m. and 3 p.m. on a clear-sky day at the equinox for each regularly occupied space. Demonstrate illuminance levels are between 300 lux and 3000 lux at both 9 a.m. and 3 p.m.	75% occupied area: 1 pt; 90% occupied area: 2 pts	
			Measured illuminances		measures illuminance in each regularly occupied space. Achieve illuminance levels between 300 lux and 3000 lux.	75% occupied area: 2 pts; 90% occupied area: 3 pts	
LEED v 4 (2014) (Brazil)			Annual Sunlight Exposure	ASE 1000/250	Percent of an analysis area that exceeds a specified direct sunlight illuminance level more than a specified number of hours per year.	1000 lux in 250h/year for a maximum of 10% of the area (10 h/day of sunlight)	<u>NON</u> MANDATOR

			visible light transmittance	VLT		min. 40%	]
			layers			flora, fauna, or sky;	1
	Vistas de Qualidade	To give building occupants a connection to the natural outdoor	distance from windows		Provide occupants in the building with a view to the outdoor natural or urban environment for 75% of all regularly occupied floor area. Views must be through	objects at least 7.5 meters from the exterior of the glazing	
	(Quality views)	environment by providing quality views.	angles		glass with a visible light transmittance (VLT) above 40%. If the glazing has frits, patterns, or tints the view must be preserved. Neutral gray, bronze, and blue-	Multiple vision lines in different directions	
			distance to windows		green tints are acceptable.	unobstructed views with distance minor to 3x window heights	
INI-C (Brazil)	Potential Integration of Lighting System with Available Daylight	(no definition)	Spatial Daylight Autonomy	sDA	In order to obtain level A (best performance) in energy efficiency, buildings must inform the potential of daylight integration with electric lighting systems; there is no minimum of daylight integration or DA required	DA = 300 lux at least 50% of daylight hours	PARTIAL MANDATOF public build
BREEAM (International)	Visual comfort -	To ensure daylighting, artificial lighting and occupant controls are considered at the design stage to	Average Daylight Factor	ADF / DF <sub>ave</sub>	required by latitude (degrees), according to Table 10	min. 1.5% for educational facilities $\leq 40^{\circ}$ min. 1.2% for dwellings $\leq 40^{\circ}$ min. 1.5% retail buildings $\leq 40^{\circ}$ min. 1.5% industrial, offices etc $\leq 40^{\circ}$	NON
(2024)	Daylighting	ensure best practice in visual performance and comfort for	Average daylight illuminance		averaged over entire space	Table 12 (varies according to % area and type of	MANDATO
		building occupants.	Minimum daylight illuminance		at worst lit point	space/building)	
	Visual comfort -	To encourage best practice in visual performance and comfort by	Average Daylight Factor	ADF / DF <sub>avi</sub>	for 80% of space area	at least 2% (Table 5.1)	
	Daylighting	ensuring daylighting, artificial lighting and occupant controls are	Average daylight illuminance		averaged over entire space	At least 300 lux for 2000 hours per year or more (Table 5.3)	NON
BREEAM (UK) (2024)		considered.	Minimum daylight illuminance		at worst lit point	At least 90 lux for 2000 hours per year or more (Table 5.3)	MANDATORY
	View out	95% of the floor area in 95% of	Distance		of external objects	Table 5.6: View out building-specific	
	View out	spaces for each relevant building area provides na adequate view out	window % of surrounding wall area		similar to "WWR"	requirements	
BREEAM (Poland)		(no definition)	Average Daylight Factor	ADF / DF <sub>avg</sub>	2 2		NON MANDATO
VERDE (Spain)		(no definition)	Daylight Factor	DF		DF ≥ 1% of general value	
	Davlight	To connect building occupants with the outdoors, reinforce circadian	Spatial Daylight Autonomy	sDA 300/50%		300 lux in 50% occupied area in 50% daylit hours	
	LEED (Poland)	Annual Sunlight Exposure	ASE 1000/250	h	amount of 1000lux in 250h/year		
LEED (Poland)		visible light transmittance	VLT		above 40%	<u>NON</u>	
		To give building occupants a	layers		Provide occupants in the building with a view to the outdoor natural or urban	nature, urban landmarks, or art;	MANDAT
	Quality Views	connection to the natural outdoor environment by providing quality	distance from windows		environment for 75% of all regularly occupied floor area. Views must be through glass with a visible light transmittance (VLT) above 40%. If the glazing has frits,	objects at least 25 feet (7.5 meters) from the exterior of the glazing	1
		views. dista	distances to windows (from occupants)		patterns, or tints the view must be preserved. Neutral gray, bronze, and blue- green tints are acceptable.	Occupants must have direct access to the view and be within three times the head height of the glazing.	

	Otimização da	Fator de Luz do Dia / Daylight Factor	FLD / DF	Offices, classrooms exposed to external walls	DF ≥ 1.2% for 80% of area in 80% of rooms; DF ≥ 2% in 80% of area in 80% of rooms, DF ≥ 2% in 20% remaining rooms; DF ≥ 2.5% in 80% rooms AND DF ≥ 1.5% in 20% remaining rooms AND DF ≥ 0.7% in rooms not next to external walls DFmin ≥ 1.5% in 80% area (hotel rooms and eating spaces);		
	Iluminação Natural (Daylight	(no definition)	Fator de Luz do Dia / Daylight Factor	FLD / DF	offices, classrooms NOT exposed to external walls	DF ≥ 0.7% in 90% room area	
AQUA-HQE (Brazil) (2021)	Optimization)		Fator de Luz do Dia / Daylight Factor	FLD / DF	circulation spaces, exhibition halls	DFmin $\ge 0.5\%$ in all rooms, DFm $\ge 1\%$ ; OR DFmin $\ge 0.5\%$ in all rooms; DFm $\ge 1\%$ and DFmin $\ge 0.5\%$ in all rooms	<u>NON</u> MANDATORY
			Fator de Luz Diurna / Daylight Factor	FLD / DF	all kinds of buildings	DFmin ≥ 1% in 70% area of sensible spaces	
			Window-to-wall Ratio	WWR	openings on external walls to assure access to daylight - exhibition halls	20% or 30%	
			visible light transmittance	VLT		at least 50%	
	Access to views	(no definition)	(no metrics/criteria clearly defined)		habitable spaces	100% of rooms (offices, classrooms, private and eating rooms in hotels); at least 50% in commercial spaces; 60% or 100% in hotels' saloons;	
					circulation spaces, exhibition halls	at least 30%, 50% OR 75% of points in a room; 100% in common spaces	
	Access to daylight	cess to daylight (no definition)	Daylight Illuminance		threshold for rooms	aligned with NF EN 12464-1 Lighting of indoor workplaces	
			Daylight Autonomy	DA	% of hours compared to reference period (8am-6pm; or 9am-7pm; or 24h)	illuminance threshold is met in 80% of the area	
			Daylight Illuminance		threshold for rooms	Generally aligned with NF EN 12464-1 Lighting of indoor workplaces (electric lighting)	
			window sizes			(no values)	
HQE B v1.0 and BD v4.0 (France)			angle			min.: ≥ 14° med.: ≥ 28° max.: ≥ 54°	<u>NON</u> MANDATOR
	outside views	(no definition)	layers		required for all tertiary buildings	Min.: landscape; Med.: landscape + other layer; Max.: all 3 layers.	
			distance			Min: ≥ 6,0m Med: ≥ 20,0m Max: ≥ 50,0m	
		(no definition)	Daylight Glare Probability	DGP	Calculating DGP is mandatory when there is no solar protection.	calculated hour by hour at 11 different times	
NE Habitat HOE contification			visible light transmittance	VLT		> 60% required	
NF Habitat HQE certification House & Collective Residential buildings;	Access to daylight		window-to-floor ratio	WFR		1/6 or 1/5 (better score) required	NON
Construction & Renovation (France)	outside views		(no metrics/criteria clearly defined)	_		required	MANDATORY
	Access to daylight	in 80% of the offices at less than 7m or 4m of facades	Daylight Factor	DF	or equivalent DA parameters	DF > 0.7% (1 pt) DF > 1.5% (2 pts) DF > 2% (3 pts)	
OsmoZ certification (France)	Access to dayingift	in 50% of meeting rooms have direct access to daylight	Daylight Autonomy	DA	or equivalent DF parameters	10% < DA < 45% (1 point) 45% < DA < 65% (2 points) 65% < DA < 100% (3 points)	

				(no metrics/criteria clearly		1		1
		outside views	(no definition)	defined)		required	in 25%, 50%, or 75% of common spaces	
		Daylight	(no definition)	Visible Light Transmittance	VLT	VLT glazing must have a visible light transmittance equal to, or greater than, 40%. Typical values/ranges for various glazing types	Clear single glazing: 70 - 90% Tinted single glazing (green): 70% Tinted single glazing (grey): 20% Clear double glazing: 70 - 80% Double glazing with a low emissivity coating: 40 - 70% (but can be as low as 10%)	
				Overshadowing angle		External shading includes: buildings, cliffs, and any other solid structure. External shading does not include trees.	above 25° does not overshadows	
				Daylight Factor	DF	for offices, educational facilities, public buildings in spaces' nominal area	min. 2%	
				Daylight Factor	DF	for offices' workplanes	min. 2.5%	
	GREEN Star (2022) (Australia)			angle		The <b>Line of Sight</b> is determined by drawing a line from the qualifying view (window, atrium or high quality internal view depending on the rating tool) to the eye of the building occupant. The occupant is expected to be seated or standing at	A line at 45° can be used at the corners of high quality views	<u>NON</u> MANDATORY
				distance		a work setting or mobile within a retail, industrial or another space.	within 8 meters of a qualifying view is found to be compliant	
		Views	(no definition)	external obstruction		The view must extend from the perimeter of the building and be unblocked by any permanent solid structure	there must not be another building within 8m	
				window sizes		there is no minimum dimension for glazing prescribed within this guide, however project teams are encouraged to consider the intent of the credit in the context of their building to establish whether the glazing provided within their project will have the capacity to provide views to occupants	Glazing which is below 720mm or above 2,400mm cannot contribute to external views	
				Daylight Factor	DF	Entire buildings and common properties (vertical openings)	Level 1: DF < 1%; Level 2: $1\% \le DF < 1.5\%$ ; Level 3: $1.5\% \le DF < 2\%$ ; Level 4: $2\% \le DF < 2.5\%$ ; Level 5: DF $\ge 2.5\%$	
1S	CASBEE (Japan) (2014)	Light and Illumination - Daylight	(no definition)	Daylight Factor	DF	Hotel and residential accomodations (roof openings)	Level 1: DF < 0.5%; Level 2: $0.5\% \le DF < 1.0\%$ ; Level 3: $1.0\% \le DF < 1.5\%$ ; Level 4: $1.5\% \le DF < 2.0\%$ ; Level 5: DF $\ge 2.0\%$	<u>NON</u> MANDATORY
SYSTEMS				Daylight Factor	DF	Hospital accomodations (roof openings)	Level 1: DF < 0.5%; Level 2: $0.5\% \le DF < 0.75\%$ ; Level 3: $0.75\% \le DF < 1.0\%$ ; Level 4: $1.0\% \le DF < 1.25\%$ ; Level 5: DF $\ge 1.25\%$	
G S\			To ensure a sufficient and trouble- free supply of daylight and artificial	Daylight Factor	D	Daylight supply at 50% of the usable area for more than 50% of daylight hours (Office; Education; Assembly buildings; Residential; Healthcare buildings; Hotel)	≥ 1% (less pts); ≥ 1.5 % (+pts); ≥ 2 % (++pts)	
RATING			lighting in all permanently used interiors. Visual comfort forms the basis for general well-being and	Target Illuminance	E <sub>T</sub>	Daylight supply at 50% of the usable area for more than 50% of daylight hours (Office; Education; Assembly buildings; Residential; Healthcare buildings; Hotel)	≥ 150 lux	
R/		Daylight Availability	efficient and performance- enhancing work. Natural light has a	Daylight Factor	D	For consumer markets, commercial buildings	side windows: DF $\ge$ 1%; roof windows: DF $\ge$ 2%	
			positive effect on people's mental and physical health. In addition,	Daylight Factor	D	For shopping centres	≥ 2%	
			good use of daylight offers a high energy-saving potential with regard to artificial lighting.	Translucent skylight portion of roof		assembly buildings	≥0.5% (min.); ≥2% (+pts); ≥4% (++pts)	
				angle			min.: ≥ 14° med.: ≥ 28° max.: ≥ 54°	
			Availability of line of sight to the outside (according to DIN EN 17037)	layers			Min.: landscape; Med.: landscape + other layer; Max.: all 3 layers.	
	Deutshe Gesellschaft für Nachhaltinges Bauen - DGNB (Germany)	Visual contact with the outside		distance			Min: ≥ 6,0m Med: ≥ 20,0m Max: ≥ 50,0m	<u>NON</u> MANDATORY

			Window sizes		height, area, width, sill, lintel dimensions	max. sill height is 0.95 m; min. lintel height is at least 2.2 m; min. width of the windows is at least 55% of the room width	
						DGP ≤ 0.45	
	Absence of glare in	(according to DIN EN 17037)	Daylight Glare Probability	DGP	Absence of glare due to solar/glare protection system. An excess of <5% during the	DGP ≤ 0.40	
	daylight		, , ,		utilisation period is permissible.	DGP ≤ 0.35	
					Duration of exposure to daylight in at least 1 living space in residential units	Level 1: 1.5 h; Level 2: 2.0h; Level 3: 3.0h	
					Duration of exposure to daylight in at least 1 living space in of 100% guest rental units (hotel) or patient rooms (healthcare buildings)	≥1.5 h.	
	Exposure to daylight	(according to DIN EN 17037)	Exposure to Sunlight		Duration of exposure to daylight in at least 1 living space in of 50% guest rental units (hotel) or patient rooms (healthcare buildings)	≥2.0 h.	
					Duration of exposure to daylight in at least 1 living space in of 60% guest rental units (hotel) or patient rooms (healthcare buildings)	≥2.0 h.	
					Duration of exposure to daylight in at least 1 living space in of 60% guest rental units (hotel) or patient rooms (healthcare buildings)	≥3.0 h and ≥ 1.5 h for the remaining 40% spaces	
			Daylight Factor	D			
	Daylight Availability		Target Illuminance	ET			
	.,		Translucent skylight portion of roof surface				
			angle			min.: ≥ 14° med.: ≥ 28° max.: ≥ 54°	
Deutshe Gesellschaft für Nachhaltinges Bauen - DGNB (2023) (Beland)	Visual contact with the outside	(according to DIN EN 17037)	layers			Min.: landscape; Med.: landscape + other layer; Max.: all 3 layers.	<u>NON</u> MANDATORY
(2023) (Poland)			distance			Min: ≥ 6,0m Med: ≥ 20,0m Max: ≥ 50,0m	
			Window sizes				
	Absence of glare in daylight	(according to DIN EN 17037)	Glare	DGP		DGP ≤ 0.45 DGP ≤ 0.40 DGP ≤ 0.35	
	Exposure to Sunlight	(according to DIN EN 17037)	Exposure to Sunlight				
	Healthy interior	to promote good indoor air quality and a healthy interior environment	access to daylight		from 75% of regularly occupied spaces and opportunities for those occupants in the remaining five percent of regularly occupied spaces to move to compliant	for 75% of regularly occupied spaces	
Living Building Challenge	environment	for project occupants.	access to views		spaces for a portion of their day		NON
(2019) (USA/Canada)	Healthy interior	to create healthy spaces that allow all species to thrive by connecting people to nature and ensuring that	access to daylight		from 95% of regularly occupied spaces and opportunities for those occupants in the remaining five percent of regularly occupied spaces to move to compliant	for 95% of regularly occupied spaces	MANDATORY
	performance	our indoor spaces have healthy air and natural daylight.	access to views		spaces for a portion of their day		
		Humans and animals have internal clocks that synchronise physiological functions (the sized as chutter) in	occupied area			75% of the floor area of all regularly occupied spaces is within 8m of windows, with unobstructed views	
	Circadian Rhythm - Views to outside	at certain hours of the day (e.g., at	occupied area		Window views provide a connection to the outside, giving us information about ongoing changes that occur outside (passage of time and weather). Distant views refocus our visual gaze from nearby content (computer displays) onto far away content. This helps minimise eyestrain.	95% of the floor area of all regularly occupied spaces is within 12m of windows, with unobstructed views	
		night time). The Circadian Rhythm has a major role in sleep, cognitive performance, and the immune system.	distance to external objects			sufficient distance gap of at least 10m to allow sufficient view to the sky and surroundings.	
			Window-to-wall Ratio	WWR	Window(s) shall be sufficiently sized at an appropriate height	at least 25% of each facade	
			Window-to-wall Ratio	WWR	Window(s) shall be sufficiently sized at an appropriate height Office, Institutional spaces where lux requirement is 500 lux	at least 25% of each facade DA 500lx,50%	

		1	Duying it Automotiny			1	
					Hotel, resort-like and service apartment where lux requirement is 200 lux; residential units	DA 200lx,50%	
BCA Green Mark (Singapore)					minimum coverage of the total normally occupied spaces	15%	
(2021)			Daylighting provision		minimum coverage of the total hormany occupied spaces minimum coverage in at least two (2) of the following areas: lift lobbies, corridors,		NON
					staircases, car parks, atriums, toilets	80%	MANDATOR
			Floor to ceiling height		Spaces with typical room floor-to-ceiling heights	2.5 m to 3.1 m	
		Encourage design that optimises the	Window-to-wall Ratio	WWR	10 values to choose from during calculations	10%, 20%, 26%, 32%, 39%, 43%, 52%, 60%, 70%,	
	Energy Efficiency -	use of natural lighting to improve				and 87%	
	Effective Daylighting	ng visual comfort and reduce energy use associated with artificial lighting.	Glazing type (Visible Light Transmittance)	VLT	six (6) options of Visible Light Transmittance (Tvis), obtained from glazing specification	25%, 35%, 45%, 55%, 65% and 75%	
		use associated with artificial lighting.	Average urban obstruction angles	AUOA	average portion of the sky blocked by surrounding obstructions such as neighbouring buildings	less than 57.25°	
			Useful Daylight Illuminance Exceeded	UDIe 3000lx,10 %	daylight illuminance threshold for all cases	3000 lux for more than 10% of occupied hours in a year	
						0°	
		Overhang Obstruction Angle	OOA	angle describing the portion of the sky blocked by a horizontal overhang	15°		
			Aligie			30°	
Svanen scheme 089 (Nordic Ecolabel) (Sweden)	Daylight provision; Assessment for view out; Exposure to sunlight; Protection from glare.	(same requirements as <b>EN 17037</b> )					
PROTOCOLLO ITACA (Italy) (2022)	Illuminazione Naturale (Daylighting)	Assure adequate levels of daylight in all primary occupancy spaces	Average Daylight Factor	DFm	assumes the average Daylight Factor of all the primary spaces in the buildings as criteria to evaluate the indoor environmental quality related to daylight availability. The method to calculate the parameter follows the approach defined in the Standard EN 15193-1	The ratings are: Average DF < 2% = -1 Average DF = 2% = 0 Average DF = 2.6% = 3 Average DF = 3% = 5	<u>NON</u> MANDATOF
BREEAM (The Netherlands)			Target daylight factor	DF	Daylight factor achieved across a fraction of the reference plane (80%) within an occupied space for at least half of the daylit hours.	2% for offices, 5% for educational functions, 2% for commercial spaces, 2% for hotel rooms, 5% for children daycare, 2% for industrial functions, 2% for laboratoria, 2% for swimming pools, 3% for atriums.	<u>NON</u> MANDATOP
	Lighting Comfort and Performance	Encourage the use of daylighting with quality to offer healthy conditions, comfortable lighting, electric lighting reduction during the day and consequent reduction in energy use			Mandatory Report of compliance to requirements of NBR 15575:2021		
Selo Azul Caixa (Brazil) (2022)	Relation with the surroundings	Preserve wellbeing, satety and health of occupants, considering possible negative impacts of the surroundings may cause to the huilding			recommends provision of outside views for occupants to mantain permanent access to the exterior of buildings, balancing daylighting and heat gains	(no direct analysis criteria)	<u>PARTIALL'</u> MANDATO
	Natural ventilation and daylighting in bathrooms	Improve bathroom's salubrity and reduce energy use.	window-to-floor ratio	WFR	recommends daylight in common areas of residential complexes, as well as in home's bathrooms	minimum 12.5% of floor area (bathrooms)	
			Coeficiente de Luz Diurna (Daylight Factor)	CLD / DF	bedrooms, living room, kitchen, dining room	values defined by RETILAP	
	Confect Views	To provide visual comfort in housing spaces, favouring the circadian	layers		habitable spaces with direct access to outside views, from a seated position, in 90% of room area	views to nature, movement or sky	NON
CASA Colombia v.3 (Colombia)	Confort Visual (Visual Comfort)	,	Minimum Illuminance		minimum daylight access in each habitable space	100 lux in 90% of room area	<u>NON</u> MANDATOF
(00000000)	( isual control (	quality lighting, daylight and access to outside views.	Illuminance levels in space		illuminance levels reached inside the range	150-5,000 lux in at least 50% room area	
		to outside views.	window-to-floor ratio	WFR	area of window related to floor area	15%	
			visible light transmittance	VLT	light transmittance of glazing	min. 40%	

			Daylight Factor	DF	offices, according to each type of workplace	4% (600lx) 3% (450 lx) 2% (300lx) 1% (150 lx)	
	-	(no definition)	Daylight Factor	DF	residential spaces	bedrooms, living rooms: 2% bathrooms, corridors, restaurants, stairs: 1%	
			Daylight Factor	DF	educational facilities	classrooms, laboratories: 3% circulations, bathrooms: 1%	]
			Daylight Factor	DF	healthcare	clinics, pharmacies, laboratories: 3% lobby, waiting rooms, offices: 2% circulations, bathrooms: 1%	-
GB/T 50378:2019 - Assessment standard for green buildings (China)	_	(no definition)	Daylight Glare Index	DGI	evaluates glare from windows	20: imperceptible; 23: slightly perceptible; 25: acceptable; 27: discomfort; 28: intolerable.	<u>NON</u> MANDATO
			window-to-floor ratio	WFR	to reach each DF value (side windows)	I: 1/3 (lighting depth: 1.8) II: 1/4 (lighting depth: 2.0) III:1/5 (lighting depth: 2.5) IV:1/6 (lighting depth: 3.0) V: 1/9 (lighting depth: 4.0)	
	_	(no definition)	window-to-floor ratio	WFR	to reach each DF value (roof windows)	I: 1/6 (lighting depth: 1.8) II: 1/8 (lighting depth: 2.0) III:1/10 (lighting depth: 2.5) IV:1/13 (lighting depth: 3.0) V: 1/23 (lighting depth: 4.0)	
			Factor Luz Día / Daylight		for rooms regularly occupied (offices)	≥ 2% in at least 75% of the area	
			Factor	FLD / DF	for rooms regularly occupied (educational, healthcare)	good: 5 ≤ DF ≤ 10 in 75% room area acceptable: 2≤ DF ≤ 5 in 75% room area	]
				sDA <sub>300/50%</sub>	for rooms regularly occupied (offices)	sDA 300 lux/50% in 75% floor area in at least the following percentage of spaces: north: 50% center: 45% south:30-40%	-
	Confort visual pasivo: luz natural (Passive Visual Comfort:	Visual comfort is the subjetive manifestation of compliance of satisfaction with the indoor lighting conditions, in a way that allows	Spatial Daylight Autonomy		for rooms regularly occupied, according to climatic zones (educational, healthcare)	sDA 300 lux/50% in 75% floor area in at least the following percentage of spaces: north: $\geq$ 95% (very good); $\geq$ 80% (good); $\geq$ 60% (acceptable); center: $\geq$ 90% (very good); $\geq$ 75% (good); $\geq$ 55% (acceptable); south: $\geq$ 80-85% (very good); $\geq$ 65-70% (good); $\geq$ 45-50% (acceptable).	
Certificación CES (2021) (Chile)	Daylight)	people to fulfill their work and health needs. Must be in accordance with space's function.			for rooms regularly occupied, according to climatic zones (offices)	UDI 100-2,000 lux in 75% floor area in at least the following percentage of spaces: north: 50% center: 40% south:20 - 30%	PARTIALI MANDATOR public build
			Useful daylight Illuminance		for rooms regularly occupied, according to climatic zones (educational, healthcare)	UDI 100-2,000 lux in 75% floor area in at least the following percentage of spaces: north: $\geq$ 80% (very good); $\geq$ 70% (good); $\geq$ 60% (acceptable); center: $\geq$ 70% (very good); $\geq$ 60% (good); $\geq$ 50% (acceptable); south: $\geq$ 60% (very good); $\geq$ 40-50% (good); $\geq$ 30-40% (acceptable)	
			Daylight Glare Probability	DGP	for all climatic zones	≤ 40%	
	Confort Visual Pasivo: Acceso visual al	Establish a minimum parcontage of	access to views			> 75% of regularly occupied areas must access views out	

	Exterior (Passive Visual Comfort: Visual access to	Establish a minimum percentage of access to views out to building's occupants	layers		windows must allow views out with a ledge < 1.2m, then demonstrate the percentage of area of enclosures that have access to 2 of three factors	nature/sky views, movement, other objects	
	exterior)		distance from windows			objects distanced > 7.5m	
			Daylight Factor	DF	for residential spaces	≥ 2%	
Certificación CVS, for homes	Iluminación Natural (Daylighting)	(no definition)	Useful Illuminance		for residential spaces	UDI 100 - 2,000 lux in 75% room area	NON
(2021) (Chile)	(50),18,111,8,7		Light Transmittance	TL		consider glass specifications in modelling	MANDATORY
	Vista al Exterior (Views Out)	(no definition)	layers		75% of regularly occupied areas must access views out	sky or green area	
Green Star Rating (Green Building Council South Africa) (n.d.) "This is a voluntary	Indoor		Daylight Factor	DF		no less than 1.5%	
certification of buildings by the Green Building Council South Africa on application related primarily to Energy Consumption"	Environmental Quality	(no definition)	Daylight Illuminance			no less than 150 lux	<u>NON</u> MANDATOR
Circolare Ministeriale Lavori pubblici n. 3151, May 22 1967 (Italy)		(no definition)	Average Daylight Factor	$DF_{avg}$	the area of glass surfaces must not exceed the value in order that the average daylight factor	DFm must be greater or equal than 6%	MANDATORY
Circolare Ministeriale n. 13011, November 22, 1974 (Italy)		(no definition)	Average Daylight Factor	DFavg	For healthcare buildings	at least 0,03 in rooms for hospitalization, 0,02 in canteens and gyms and 0,01 in offices, distribution spaces ans stairs	MANDATOR
Describe Ministeriale July 545			Average Daylight Factor	DFavg	For scholar buildings	3% in classrooms for lessons, study, reading, laboratories, drawing, etc; 2% in gym and canteen; 1% in offices, corridors, stairs, toilets, connecting spaces	
Decreto Ministeriale July 5th, 1975, Modificazioni alle		(no definition)				1/8 of the useful area if the room area $\leq 100m^2$	MANDATOR
istruzioni ministeriali 20 giugno 1896 (Italy)			window-to-floor ratio	WFR	Openable surface of windows in the case of premises (shops, stores) not intended for residential use	1/10 of the useful area, with a minimum of 12,5m <sup>2</sup> , if the area $100 \le x \le 1000 \text{ m}^2$	
						1/12 of the useful area of the room, with a minimum of $100m^2$ , if the area is $\geq 1000m^2$	
Decreto Ministeriale					in classrooms for lessons, study, reading, laboratories, drawing, etc	3%	
December 18, 1975. Norme tecniche aggiornate relative		(no definition)	Average Daylight Factor	DFavg	in gym and canteen	2%	MANDATORY
all'edilizia (Italy)					in offices, corridors, stairs, toilets, connecting spaces	1%	
Decreto Legislativo 9 aprile 2008, n 81 (Italy)		(no definition)	-	-	measures to be adopted to preserve safety in working places; unless required for the working activities or in case of underground spaces, the working places must have sufficient daylight. And in any cases, all working places must have fixtures to provide adequate electric lighting for safety, health and well-being of workers.		MANDATOR
Ruilding regulation D.C.D. 30		In residential buildings, all rooms, with the exception of bathrooms,	Average Daylight Factor	DFavg	In residential buildings, all rooms, with the exception of bathrooms, access rooms, corridors, storage rooms, and stairwells, must directly receive air and daylight	window size has to be defined to ensure an DFm not below 2%	
Building regulation, D.C.R. 28 November 2017 n. 247-45856 (Turin, Italy)		with the exception of bathrooms, access rooms, corridors, storage rooms, and stairwells, must directly receive air and daylight.	window-to-floor ratio	WFR	opening window surface	≥ 1/8 of the floor surface	MANDATORY

Energy Code Annex to Building Regulations (Turin, Italy) (under review)	Daylighting	In order to reduce the energy consumption and the environmental impacts of buildings and to improve indoor environmental comfort.	Average Daylight Factor	DFavg	average Daylight Factor $\geq$ 3% for all main spaces (with the exception of service spaces such as bathrooms, corridors, storage rooms, cellars) and it is considered achieved only if the requirement for transparent surfaces summer shading is at the same time respected	The assigned rating is: DFm ≥ 3% = 3 points DFm ≥ 4% = 5 points	MANDATORY
		In residential buildings, all rooms, with the exception of bathrooms,	Average Daylight Factor	DFavg	In residential buildings, all rooms, with the exception of bathrooms, access rooms, corridors, storage rooms, and stairwells, must directly receive air and daylight.	DFm not below 2%	
Campania, Italy		access rooms, corridors, storage	window-to-floor ratio	WFR	opening area of windows	$\ge$ 1/8 of the floor surface	<u>MANDATORY</u>
			Average Daylight Factor	DFm	must be guaranteed in renovations/ restoration/ conservative projects	> 2%	
		As regards residential destinations, the illuminating surfaces of the living			projects of urban renovation, new construction and demolition and reconstruction, for any intended use (excluding those for which sector-specific rules and reference levels of natural lighting exist such as operating theatres, radiological rooms, etc. excluding nursery schools, kindergarten, elementary and junior/high schools)	at least 300 lux in at least 50% of measuring points in the room; minimum of 100 lux in 95% of measuring points inside the room for 50% of daylight hours	
Minimum Environmental Criteria – Buildings (CAM – EDILIZIA 2022) (Italy)	Daylighting	area (living rooms, dining rooms, living kitchens and similar rooms)	Illuminance in space and time		For elementary and junior/high schools	at least 500 lux in at least 50% of measuring point in the room; minimum of 300 lux in 95% of measuring points inside the room for 50% of daylight hours	MANDATORY
					For nursery schools and kindergartens	at least 750 lux in at least 50% of measuring point in the room; minimum of 500 lux in 95% of measuring points inside the room for 50% of daylight hours	
Regulation No. 268/2009 about technical requirements for buildings (Czech Republic)		(no definition)	Sunlight duration			At least 1.5 hour on March 1st or balance of sunlight duration in the period from February 10th to March 21st is at least 1,5 hour ; solar altitude is at least 5°	MANDATORY
RT I: 2002 - Ehitusseadus (Building Code) (Estonia)		(no definition)	Sunlight duration			3 hours of sunlight during the summer months, i.e. April 22nd to August 22nd	MANDATORY
Regulation No. 259/2008 of the Ministry of Health of the Slovak Republic; Regulation No. 532/2002 of the Ministry of Environment of the Slovak Republic (Slovakia)		(no definition)	Sunlight duration			At least 1.5 hour in low densely area and at least 1 hour in high densely area in the period March 1st to October 13th, (3 hours is recommended); Insolation between 10:00 - 15:00 in the play rooms in building for child care; Solar altitude is at least 5°.	MANDATORY
	Thickness of walls in certain small	(no definition)	Window sizes		one or two major openings	not higher than 2.1m and total width (one or two combined openings) should not exceed 5m	
	buildings		Window sizes		standard window	1.23m wide × 1.48m high	
	New elements in existing dwellings,	(no definition)	opening areas		sum of windows, roof windows, rooflights and doors areas for a dwelling	should not exceed 25% of total floor area of the dwelling	
The Building Regulations 2010 - March 2023 compilation of individual	including extensions		area of windows		Newly constructed dwellings	should not exceed 25% of total floor area of the dwelling	MANDATORY
approved documents (UK)	Limiting color going	(no definition)	minimum light transmittance			0.7	

	Limiting solar gains	(חס מפווחונוסח)	overhang obstruction		cut-off on due south-facing façades only	50° altitude	
	Lighting	(no definition)	angle Daylight Dependency Factor	F <sub>D</sub>	LENI component	If no daylight-linked dimming system is used, then Fd = 1. If the electric lighting dims in response to daylight being available, then in areas with adequate daylight Fd = 0.8.	
Right to Light Law (UK) (2014)		(no definition)	Sky Factor	SF	The ratio of the illuminance directly received from a uniform sky at the point indoors, to the illuminance outdoors under an unobstructed hemisphere of this sky. No allowance is made for glass losses or light blocked by glazed bars and (usually) window frames; nor is reflected light included, either from interior surfaces or obstructions outside	If more than half a room has a sky factor of less than 0.2%, then the room as a whole is inadequately lit	MANDATOR
NEN 2057:2011: Building Code 2012 (The Netherlands)		(no definition)	minimum 'equivalent aperture surface area'	A <sub>e</sub> / WFR	The Ae describes a percentage of how much aperture surface area is required for any occupied space: the initial requirement varies per function. If there are obstructions (i.e. overhangs) the 'equivalent aperture surface area' is reduced by a given factor. NEN 2057:2011 describes the methodology including the reductions factors per obstruction type.	10% for residential functions, 5% for children daycare, 3% for penitentiary functions, 5% for healthcare, 2,5% for offices, 5% for educational functions. All surface areas reduced by obstruction.	MANDATOR
			Minimum aperture surface area	A <sub>min</sub>	The minimum aperture surface area per occupied space (not reduced).	0,5 for all functions, except penitentiary cells (0,15)	
			Illuminance		For habitable spaces of housing, old people's homes, and early childhood centres, natural light shall provide an illuminance	no less than 30 lux at floor level for 75% of the standard year.	
	Illuminance of		area of glazing		Input parameter for opening on external walls	no less than 10% of floor area	
G7 Natural Light Acceptable	habitable spaces	(no definition)	visual light transmittance	VLT	Input parameter for openings on external walls	no less than 70%	
Solution G7/AS1 (New			head height		Input parameter for openings on external walls	1/2 (one side window) or 1/4 (both sides) of room width	MANDATOR
Zealand)	Awareness of the outside environment	(no definition)	area of glazing		For habitable spaces of housing, old people's homes, and early childhood centres, openings to the outside shall have an area of transparent glazing suitable to give	At least 50% of the area of glazing provided for natural light in habitable spaces shall be transparent glazing	
	outside environment		Window sizes		awareness of the outside.	Shall be located in the zone between the levels 90cm and 200cm from floor	
			Illuminance		For habitable spaces of housing, old people's homes, and early childhood centres	no less than 30 lux at floor level for 75% of the standard year	
			glazing-to-wall ratio	GWR	Input parameter to the maximum permitted room depth table. There are nine glazing-to-wall ratios (GWRs) included in the maximum room depth table (2.1.4.1)	10%, to 90%. The closest GWR value to the actual room GWR from this list shall be chosen for utilizing the table 2.1.4.1.	
	Illuminance of	(no definition)	visible light transmittance	VLT	transmittance (VLT) values are represented in the maximum permitted room depth table. VLT values shall be derived from the actual glazing specifications for	40%, 50%, 60%, 70, and 80% for different glazing types	
G7 Natural Light Acceptable Solution G7/AS2 (New Zealand)	habitable spaces	(10 (0.11))	overhang obstruction angle	OOA	Input parameter to the maximum permitted room depth table. Three overhang obstruction angles (OOAs) are included in the maximum permitted room depth table. The closest value to the actual building OOA value shall be used	0°, 15°, and 30°	MANDATOR
			average exterior obstruction angle	AEOA	Input parameter to the maximum permitted room depth table. There are three ranges of average exterior obstruction angle (AEOA) values in the maximum permitted room depth table. AEOA can be determined from the average urban construction height in metres, the height of the building floor level above ground, and the distance between neighbouring buildings.	For $\ge 0^{\circ}$ to < 20°, and For $\ge 20^{\circ}$ to < 40°, and For $\ge 40^{\circ}$ to $\le 60^{\circ}$ .	•
	Awareness of the	ar (no definition)	area of glazing		For habitable spaces of housing, old people's homes, and early childhood centres, openings to the outside shall have an area of transparent glazing suitable to give	At least 50% of the area of glazing provided for natural light in habitable spaces shall be transparent glazing	
	outside environment		Window sizes		awareness of the outside.	Shall be located in the zone between the levels 90cm and 200cm from floor	
	Illuminance of habitable spaces	(no definition)	Daylight Factor	DF	For habitable spaces of housing, old people's homes, and early childhood centres, natural light shall provide an illuminance of no less than 30 lux at floor level for 75% of the standard year	Auckland - DF 0.26 Wellington - DF 0.32 Christchurch - DF 0.27 Invercargill - DF 0.34	

					-	-	
G7 Natural Light Verification Methoc G7/VM1 (New Zealand)	Awareness of the outside environment	(no definition)	area of glazing			<ul> <li>a) 5% of the floor area of the space, (where there is no habitable space borrowing light); or</li> <li>b) 5% of the total floor area of the space and the floor area of any adjacent habitable space that is borrowing natural light via the space;</li> </ul>	MANDATOR
			Window sizes		For habitable spaces of housing, old people's homes, and early childhood centres, openings to the outside shall have an area of transparent glazing suitable to give awareness of the outside	shall be located in the zone between the levels 90cm and 200cm from floor level	
Natural Lighting Regulation - Building Standards Act (Japan)		(no definition)	Window-to-floor Ratio		the ratio of the opening area effective for daylighting to the floor area in houses, sickrooms of hospitals and clinics, bedrooms or dormitories and boarding houses;	shall not be less than 1/7	
					area of windows necessary for a living room in a house that is effective for daylighting	at least 1/7	
					if measures are taken to ensure the installation of lighting equipment or effective daylighting methods	can be up to 1/10	
					In classrooms of kindergartens and elementary-, junior-high-, high-, and other compulsory education schools	shall not be less than 1/5	
					In classrooms of other types of schools	shall not be less than 1/10	
			and and an end	linear size	minimum height	0.6 m	MANDATORY
		The lighting conditions are of great		linear size	minimum width	0.5 m	
	Light	importance for human health and			minimum sum of height and width	1.50 m	
Building Technical Regulations (TEK17) with guidance (Norway)		well-being and is crucial for how fast and safely we can carry out a work	Daylight Factor	DF	rooms permanently occupied by people must have adequate access to daylight; simulations should be performed with the assumptions from NS-EN 12464-1:2011	2%	
	View out	how the indoor environment is	layers		In densely build-up areas	it is sufficient to have a view of rows of houses, streets, backyards and the like	
			sill height		Room for permanent stay must have a window that gives satisfactory view out; in residential, work and public buildings, all rooms of permanent occupation must have at least 1 window w/ satisfactory view	min. 1m above floor	
	Lighting and insolation	Rooms intended for human occupation should be lit by the daylight illumination, adjusted for its intended use, shape and size, considering the requirements in § 13 as well as general health and safety rules.	window-to-floor ratio	WFR	in permanently occupied rooms	WFR at least 1/8	
			window-to-floor ratio	WFR	in any other rooms where daylight is required	WFR at least 1/12	
			, Exposure to Sunlight		in rooms for children, nurseries, schools, during equinox days between 8am and 4pm	at least 4h	
					residential rooms, in equinox days from 7am to 5pm	at least 3h	
-					in the city centre development	no shorter than 2h	
The Regulation of the Minister of Infrastructure on			Setbacks from plot's		a distance from the border to a neighbouring building plot	4.0m (façades with windows)	
the technical conditions to			boundaries			3.0m (façades without windows)	MANDATO
meet by building and their location (2002) (Poland)			obstruction angle Height to width		ratio between the building height and the width of the distance between buildings	max 40° (60° free of obstructions) § Art.13 of specifies the conditions for distances between buildings to guarantee access to daylight: $D \ge H$ for obstructing objects no higher than 35m; $D \ge 35$ m for obstructing objects higher than 35m. For downtown infill buildings, the distance (D) can be decreased by half. Where: H is the obstructing height and is counted from: the lower edge of the lowest windows in the obstructed building to the level of the highest edge of the obstructing object.	
			window-to-floor ratio	WFR		min. 12,5%, 15% with obstruction; +1% more at each 1m past 5m of room width	
					vertical angle	max 30°	

health and environmental		(no definition)	obstruction angle		horizontal angle	max 45° of obstruction	MANDATORY
protection (2019) (Austria)			distance to windows			2m distant from obstructions in all rooms	
			distance from windows		unobstructed views from openings	6m at least 1 flat's window	
Elementary requirements in terms of safety, health and equipment of housing RRU Title II (Regulations Region of Town Planning) (2021) (Belgium)		(no definition)	window-to-floor ratio	WFR	for bedrooms	min. 1/12; min. Area 1m²	MANDATORY
			distance from windows		unobstructed views from openings	distant 3m from obstructions	
Rulebook of minimal technical conditions for design and construction of apartments from the Socially Establishment Program (2011) (Croatia)		(no definition)	window-to-floor ratio	WFR	residential buildings	min. 1/7 floor area	MANDATORY
253/1997. (XII. 20.) Government decree on the		(no definition)	window-to-floor ratio	WFR		1/6 for schools; 1/10 in permanent occupied rooms ; 1/12 in rooms w/ roof openings	MANDATORY
national settlement planning and construction requirements (Hungary)		(no definition)	Exposure to Sunlight		at least 1 residential space in february 15	1h	MANDATORY
Ireland Building Regulations 2020 – Technical Guidance Document, Department of Housing, Planning and Local Government (Ireland)		(no definition)	window-to-floor ratio	WFR	In rooms intended for work, the appropriate amount of daylight is defined as the ratio of the window area to the floor area	at least 10% for standard windows	
						7% for roof windows	MANDATORY
			Daylight Factor	DF	for rooms to be be considered that the lighting conditions are adequate	2%	
	View of the surroundings	(no definition)			Working rooms, living rooms, teaching rooms, etc must be equipped with windows which provide a view of the surroundings. Windows and sun screening must be planned and implemented to ensure a view to the surroundings for a satisfactory part of the usage time.	(no angles, layers or distances)	
	Sufficient access to daylight	Access to davlight to an extent which	window-to-floor ratio	WFR	Work rooms, living spaces in institutions, teaching rooms, dining rooms, in the following referred to as working rooms, etc. and living rooms and kitchens must have access to daylight to an extent which ensures sufficient lighting of the rooms.	minimum 10% of the relevant floor area	
			Minimum illuminance by area by time			proof that lighting intensity from daylight is 300 lux or by for minimum half to the relevant floor area for minimum half of the daylight hours	
						Windows must be established, placed and possibly shielded to ensure that direct sunlight does not cause overheating of the rooms and to prevent nuisance from direct sun radiation	
Executive order on building regulations 2018 (BR18) (Denmark)			Maximum height		For detached single-family houses, two-family houses with horizontal separation lines and semidetached houses with vertical separation lines	1.40 metres x the distance to boundaries to neighbouring plots and paths	
			Setbacks		from plots' boundaries to neighbours, roads and paths	min.: 2.50 m	

	Building Right	Right to erect buildings on a plot	Building's ratio		The buildings ratio is defined as the floor area as a percentage of the plot area, and it serves to ensure that the plot is developed in accordance with the use stated in the application.	<ol> <li>1) 60% for multi-storey buildings;</li> <li>2) 40% per cent for fully or partly integrated single family houses, including semi-detached houses, terraced houses, houses attached via outbuildings;</li> <li>3) 30% for detached single- and two-family houses with horizontal separation lines located in an area comprised of detached family houses;</li> <li>4) 15% for holiday homes;</li> <li>5) 45% for other buildings, including buildings covered by para (1) - (4) and multi-storey buildings in areas not zoned for that purpose.</li> </ol>	
		(no definition)	window-to-floor ratio	WFR	window surface/floor area; rooms must have na opening area and transparent surface to the exterior	1/6	MANDATORY
			Target Illuminance	Ε <sub>T</sub>		300 lx 50% area 50% daylight hours	
Code de la construction et de l'habitation (2021) (France)			Minimum Target	E <sub>Tmin</sub>		100 lx 95% area 50% daylight hours	
			Illuminance	⊾Tmin			
			layers		at least 1 residential space	sky and horizon view in at least 1 residencial space	
Articles R4213-1 à 4 Créé par Décret n°2008244 - Labor Code - Obligations of the Building Owner (2008) (France)		(no definition)	Access to daylight		mandatory for workplaces		
Article R4223-1 à 12 Créé par Décret n°2008244- Labor Code - Obligations of the Employer (2008) (France)		(no definition)	Access to daylight		mandatory for workplaces unless not compatible with the activities		MANDATORY
		(no definition)	visible light transmittance	VLT		Used in calculation of electric lighting energy	
Réglementation environnementale des bâtiments neufs RE 2020 Règle TH-BCE 2020 et ThBat (2020) (France)			window-to-floor ratio	WFR		use 1/6 is mandatory for residential buildings (appartments and houses)	-
			Daylight Factor	DF		calculated in each space, according to a modified CIBSE formula from geometric parameters and optical parameters of glazings	
Rules on Minimum Technical Requirements for the Construction of Apartement Buildings and Apartments		(no definition)	window-to-floor ratio	WFR	Minimum area of the openings of a room	homes, schools, kindergartens: 20%	MANDATORY
(2011) (Slovenia)							
Boverkets byggregler (BBR 29) (Sweden) (2020)		(no definition)	window-to-floor ratio	WFR	General window area through simplified method	at least 10% of floor area to reach DF 1%	MANDATORY
			Daylight Factor	DF	Reached by windows according to the specified method, as well as other types of openings, even though not design according to the method	1%	
Código Tecnico de la Edificación (CTE) (Spain) (2019)		(no definition)			Demands systems to incorporate daylight in indoor spaces, regulating the electric lighting use through dimmers or on/off drivers		MANDATORY
Spain: regional requirements		(no definition)	window-to-floor ratio	WFR		from 1/12 to 1/8	MANDATORY
Rio de Janeiro's Building	Ventilação e	Spaces will be daylit and naturally ventilated through openings and	window-to-floor ratio	WFR	living rooms, bedrooms, offices, shops and other extended permanence rooms	1/8	

BUIDING AND URBAN CODES / REGULATIONS

Construction Code (Lei Complementar n.198/2019)	numinação dos Compartimentos (Spaces' ventilation	windows, whose areas must guarantee environmental comfot	window-to-noor ratio	*****	kitchens, locker rooms, dining halls	1/10	MANDATORY		
(Brazil)	and lighting)	conditions, according to their function.			all spaces of extended permanence must have openings that communicate with the exterior of the buildings through windows, lightwells or balconies	all spaces of extended permanence must have views out			
	Do Controle de		lightwells						
Rio de Janeiro's Law of Land Use (LUOS n.57/2018) (Brazil)	Ocupação (Occupancy Control)		front, side and rear setbacks		Distances between the building's facade plans and the respective front, side and funds of the lots, and will have their minimum dimensions defined by the Building Construction Code.	front: min. 3.0m; lateral and rear: varying according to n. of floors	MANDATORY		
	Dos Parâmetros Edilícios Gerais e dos Usos da Edificação	(no definition)			all non-residential premises must have a extended permanence rooms with daylighting and ventilation opening to the exterior				
	(General building parameters and building uses)	(no definition)			residential's extended permanence rooms must have daylighting and ventilation openings to the public places, mandatory leaves of daylighting/ventilation lightwells				
			Lightwell for daylighting and ventilation - plot area		rooms of extended permanence, according to height of building (a)	a ≤ 8.50 = 1.50m; 8.50 < a ≤ 12.00 = 3.00m; 12.00 < a ≤ 35.00 = 5.00m; 35.00 < a ≤ 55.00 = 7.50m; a > 55.00 = 10.00 m			
Brasília's Building			≤ 600 m2		rooms of transitory permanence, according to height of building (a)	$\begin{array}{l} a \leq 8.50 = 1.50m; \ 8.50 < a \leq 12.00 = 1.50m; \\ 12.00 < a \leq 35.00 = 2.50m; \ 35.00 < a \leq 55.00 = \\ 4.00m; \ a > 55.00 = 5.00 \ m \end{array}$			
Construction Code (Lei n.6138/2018) and Annex IV of Decree 39272/2018 (Decreto n.39.272/2018)	lluminação e Ventilação (Lighting and Ventilation)	Ventilação (Lighting (no definition)	Lightwell for daylighting and ventilation - plot area > 600 m2		rooms of extended permanence, according to height of building (a)	$\begin{array}{l} a \leq 8.50 = 1.50m; 8.50 < a \leq 12.00 = 3.00m; \\ 12.00 < a \leq 25.00 = 5.00m; 25.00 < a \leq 40.00 = \\ 7.50m; 40,00 < a \leq 60,00 = 10.00m; a > 60,00 = \\ 11.00m. \end{array}$	MANDATORY		
							rooms of transitory permanence, according to height of building (a)	a ≤ 8.50 = 1.50m; 8.50 < a ≤ 12.00 = 1.50m; 12.00 < a ≤ 25.00 = 2.50m; 25.00 < a ≤ 40.00 = 4.00m; 40,00 < a ≤ 60,00 = 5.00m; a > 60,00 = 6.00m.	
			-	window-to-floor ratio	WFR	for residential spaces	living rooms, bedrooms, kitchens and reversible spaces: 1/8; laundries, bathrooms and restrooms: 1/10		
							window-to-floor ratio	WFR	for common areas of residential spaces
Lei Complementar de						front: min 5.0m, in residential, commericla and service buildings; min. From 5. to 10.0 m in industrial buildings			
Controle e Uso do Solo (LCCU) de Belém/PA (1999) (Brazil)	Ocupação (Occupancy)	(no definition)	front, side and rear setbacks	r	dimensions and distance relations between the building and the divisions of land	lateral: min. 1.5 to 2.5m in residential, commercial and service buildings; min. 1.5 to 3.0 m to industial buildings	MANDATORY		
						rear: 3.0 to 5.0 in residential, commercial and service buildings; min. 3.0 to 10.0 m to industial buildings			
Lei n.15511 de Zoneamento, uso e ocupação do solo de Curitiba/PR (2019) e Decreto n. 1001 (2020) (Brazil)	Do Aproveitamento e da Ocupação do Solo (Land Usage and Occupancy Control)	(no definition)	setbacks from plot's boundaries		defined by urban construction models, according to building function, plot area, lot utilization coefficient, occupancy rates	regular construction zones: up to 2 floors, optional; from 2 floors on, min. 2.50m in central, educational and military zones: min. 5.0 m	MANDATORY		
					defined by urban construction models, according to building function, plot area, lot utilization coefficient, occupancy rates $-$ <u>buildings up to 8 floors</u>	front: min. 3.0 to 5.0m; lateral: min. 1.5 to 3.0m; depending on building use. Rear: formula			
Lei n. 191104 de Parcelamento, Uso e Ocupação do Solo do Recife/PE (2019) (Brazil)	Da Ocupação do Solo (Land Occupancy)	(no definition)	front, side and rear setbacks		defined by urban construction models, according to building function, plot area, lot utilization coefficient, occupancy rates — <u>buildings up to 20 floors</u>	front: min. 7.0m; lateral: min. 3.0 to 4.0 m, depending on building use. Rear: min. 5.0m	MANDATORY		

					defined by urban construction models, according to building function, plot area, lot utilization coefficient, occupancy rates — <u>buildings beyond 20 floors</u>	front: min. 7.0m; lateral: min. 5.0 m. Rear: min. 5.0m			
			front, side and rear setbacks		minimum front, side and rear setbacks	front: 5.0 m; sides: 3.5 m; rear: 3.0 m	MANDATORY		
Código de Urbanismo e Edificações de Maceió/AL (2006) (Brazil)	Do Uso Residencial (Residential Use)	Uso Residencial (no definition)	setbacks between buildings		for buildings up to 4 floors	5.0 m, in case there are openings in both buildings; 4.0 m in case only 1 building has openings; 3.0 m in case at least 1 building has openings only for bathrooms or both have no openings	MANDATORY		
			buluings		buildings with 5 to 10 floors	8.0 m between buildings			
					buildings above 10 floors	double the lateral setback through formula, minus 30%			
Código de Obras e Edificações de São Paulo (COE São Paulo) (2017) (Brazil)	Disposições Técnicas - Da Implantação (Technical Provisions - Implementation)	(no definition)	setbacks from plot's boundaries		minimum distance between plot's boundaries and openings on building façade, independently of the external plot walls	min. 1.5m for openings facing boundaries min. 0.7m for openings perpendicular to boundaries			
	Das disposições de Aeração e Insolação (Ventilation and Insolation Provisions)	Aeração e Insolação (Ventilation and	(no definition)	lightwells		internal uncovered free area for ventilation and insolation (área livre descoberta interna - poço interno descoberto)	If building's height H ≤ 10m, min. Lightwell area: 5m²; min. Width: 1.5m If building's height H > 10m, lightwells should correspond to a rectangle 2A x 3A (where A = setbacks dimensions)	<u>MANDATORY</u>	
		,	front, side and rear setbacks		Setbacks for buildings higher than 10m, which may be stepped and calculated through the formula A = (H - 6) $\div$ 10	min. 3.0m			
	Acondicionamento Ambiental (Environmental Conditioning)	In buildings for housing, the architectural project will consider			lightwells		open spaces (air-light wells) to achieve good natural lighting and ventilation; These	up to 4 floors: 2m; above 4 floors: 3m (service spaces: kitchens, bathrooms, etc)	
Guía Boliviana de Construcción de Edificaciones (2015) (Bolivia)		Ambiental that the habitable environments (Environmental receive sunlight through vains, to Conditioning) provide the user with well-being and	(pozos aire - luz)		spaces should not be partially or totally roofed with ruffles, stairs, corridors or corridors.	up to 4 floors: 3m; above 4 floors: 4m (spaces of permanent occupancy: bedrooms, offices, stores)	MANDATORY		
( , ( ,			window-to-floor ratio	WFR	free of obstacles	20%			
		connordi	distance from windows		direct views must be distant from the windows	min. 2m			
	lluminación y Ventilación de los Espacios Internos		window-to-floor ratio	WFR	for "first category" openings free of coverings destined to daylighting and ventilation (bedrooms, living/dining rooms, offices, commercial rooms, etc)	1/6			
			window-to-floor ratio	WFR	for "second category" openings free of coverings destined to daylighting and ventilation (kitchens, service rooms, etc)	1/8			
Código de Urbanismo Y Obras - Gobierno Autónomo		Regardless of their category of architecture typology, indoor spaces	window-to-floor ratio	WFR	ventilation (bathrooms, restrooms, stairs, indoor corridors, laundries,hallways,	1/10			
de Santa Cruz de La Sierra - TOMO III (2018) (Bolivia)	(Lighting and Ventilation of Indoor Spaces)	should have direct and natural lighting and ventilation.	window-to-floor ratio	WFR	for underground rooms	at least 5% of floor area for daylighting; each additional underground floor must increase 5% to the previous opening area	<u>MANDATORY</u>		
			window-to-floor ratio	WFR	restaurants	10%			
			window-to-floor ratio	WFR	for side and roof openings in offices	1/5			
Workplace directive - ASR	Visual connection to the outside	(no definition)	Window sizes		size, position and characteristics of windows	(no values)	NON		
A3.4 Lighting (2023)	Sufficient daylight	(no definition)	Daylight Factor	DF	Sufficient daylight at the workplace	2%	<u>NON</u> MANDATORY		
(Germany)	Measures to limit glare	(no definition)			"glare needs to be prevented or minimised"				
Turkish National Building Regulation (2023)		(no definition)	Window-to-wall Ratio	WWR	should vary according to HVAC systems	(no values)	MANDATORY		
GB 55016:2021 - General code for building environment (China)		(no definition)	Daylight Factor	DF		(no values)	MANDATORY		

	Del agrupamiento de los edificios y su relación con el suelo (Of the grouping of the buildings and their relationship with the ground)	(no definition)	Height of building x Distance to the offset (Altura de la Edificación x Distanciamiento) Grazing angle		distances according to the existence, or not, of openings distance to the offset and grade of the building; the grazing angle considered with	Buildings' height ≤ 3.5m: w/ window 3m; w/out window 1.4m 3.5m < H < 7m: w/ wind. 3m; w/out wind. 2.5m ≥ 7m: w/ wind. 4m; w/out wind. 4m no less than 45°		
	with the ground)		(Angulo de las Rasantes)		respect to the horizontal plane and distinguished by region / climatic zone	north 80°, center 70°, south 60°		
			Distance to windows		specially in bedrooms	1.5m		
General Urban Planning and Construction Ordinance - OGUC (Chile) (2020)	De las condiciones de habitabilidad (habitability conditions)	(no definition)	superficie máxima de ventanas (maximum window area)		considers zone of construction and glass properties (U value)	zone 1: 50% zone 2: 40% zone 3: 25% zone 4: 21% zone 5: 18% zone 6: 14% zone 7: 12%	MANDATOR	
	Edificios de Asistencia Hospitalaria (Health assistance buildings)	(no definition)	total minimum windows area (superficie total minima de ventanas)		hospitals	1/5		
	Locales Escolares y Hogares Estudiantiles (Schools and Student households)	(no definition)	% of floor area - daylighting (% superficie del recinto - iluminación)		educational facilities, according to climatic zone	north (14%) center (17%) south (20%)		
			Window sizes			height of not less than 2134 mm;		
	Exterior openings		opening percentage			longer side at least 65 percent open and unobstructed		
-			Window-to-floor ratio	WFR	minimum net glazed area	no less than 8% of floor area		
International Building Code, International Code Council			Minimum frontage distance		open space adjacent to the building perimeter	min. 6096 mm (20ft)		
(2024) (USA)	Lighting - Natural Light	(no definition)	(no definition)	area factor increase		based on frontage distance	up to 25% perimeter: no increase; 25 to 50%: 0.17-0.25 area increase; 50 to 75%: 0.33-0.50 area increase; 75 to 100%: 0.50-0.75 area increase;	
			fenestration area		fenestration area, not including opaque doors and spandrel panels	not greater than 30% of gross wall area for skylight, not more than 3% of gross roof area		
2020 Energy Conservation Construction Code of New York State (ECCCNYS) (USA)	Fenestration		visible transmittance	VT		minimum: 0.2 clear glass: 0.6 tinted glass: 0.3 glazed block: 0.6	MANDATOR	
	Sidelit zone		Minimum window area		minimum fenestration area	no less than 2.23m <sup>2</sup>		
Arizona Manufactured Home Construction and Safety Act	Light and ventilation	(no definition)	Window-to-floor ratio	WFR	to a simple space	no less than 8% of floor area	MANDATOR	
(USA) (2021)	on the rendering		Window-to-floor ratio	WFR	to a combination of spaces for daylighting purposes	no less than 10% of floor area OR 25 ft <sup>2</sup>		
			Window-to-floor ratio	WFR	to skylights in non-residential spaces	at least 3%		
			visible light transmittance	VLT	to skylights in non-residential spaces	no less than the applicable value required by Section 140.3(a)6D		
	F		Window sizes		To qualify for a Power Adjustment Factor (PAF) (clerestory fenestration)	at least 10 feet above the finished floor		
California Code of			Window-to-wall Ratio	WWR	To qualify for a Power Adjustment Factor (PAF) (for windows with Interior and Exterior Horizontal Slats)	20-30%		
Regulations - Building Energy	Light and ventilation		Minday, to wall Datia	WWR	Interior and Exterior Light Shelves, to qualify for a PAF	anastar than 20%	MANDATOR	
Efficiency Standards (USA)			Window-to-wall Ratio		Interior and Exterior Light Shelves, to quality for a PAP	greater than 30%	MANDATOR	

	•		•	-	MENTS (NON VISUAL EFFECTS)		•				
n.119/2008 and Ministerial Decree no.114/2009 (Egypt)		(no definition)	window-to-floor ratio	WFR	service spaces (toilets, kitchens, bathrooms, stairwell)	10%	MANDAT				
Unified Building Law			window-to-floor ratio	WFR	for dwelling rooms	8%					
			window-to-floor ratio	WFR	for spaces with natural light borrowed from adjoining room (roof openings)	not less than 3%					
			window-to-floor ratio	WFR	for spaces with natural light borrowed from adjoining room (windows)	not less than 10%					
			window sizes		window sills in early childhood care spaces	not higher than 500mm above floor					
	of natural light	(no definition)	setbacks window sizes		in habitable spaces window sill in aged care building	the wall in which the window is located, measured in metres from its sill. not more than 1 m above the floor level					
(NCC) (Australia) (2022)	Methods and extent				spaces	50% of the square root of the exterior height of	MANDA				
lational Construction Code			setbacks		for windows opened to walls of the same or another building, for patient care	no less than 3m					
			setbacks		for windows opened to walls of the same or another building	no less than 1m					
			Window-to-floor ratio	WFR	rooflights without obstructions	min. 3%					
			Window-to-floor ratio	WFR	side windows without obstructions	min. 10%					
	Natural Lighting	appropriate to the function or use of that part of the building	Average Daylight Factor	DFavg	also calculated through the formula: DFavg = W/A . To/(1 - R <sup>2</sup> ); for habitable residential rooms, childcare	depends on WWR (W/A), VLT, visible sky angle					
		Sufficient openings must be provided and distributed in a building,	Average Daylight Factor	DFavg		not less than 2%					
Code (2024) (Canada)	Doors for Bedrooms	Doors for Bedrooms	Doors for Bedrooms	Doors for Bedrooms	Doors for Bedroom	(	Maximum glazed area		according to Exposed Building Face (EBF) exposed to outside façade portions with setbacks from plot's boundaries	setback ≤ 2m: max. Glazed area = 10% setback ≤ 6m: max. Glazed area = 57% setback ≤ 8m: max. Gazed area = 100%	
British Columbia Building	Egress Windows or		(no definition)	Maximum height of openings		for fire escaping	not higher than 1.5m	MANDA			
			Minimum opening area		for rooms combinated for lighting and ventilation	2 m²					
lational Electric Code 2021 (Canada)	Lighting	(no definition)	head height		influences daylighting control for certain space uses		MANDA				
(USA) (ICC)		glazed openings ()	Window-to-floor ratio	WFR	windows open to a sunroom	min. 10% or 20 sq ft or 1.86m² (whichever is greater)					
California Building Code - Title 24, vols. 1 & 2 (2022)	Lighting	Every space intended for human occupancy shall be provided with natural light by means of exterior	Window-to-floor ratio	WFR	to adjoining spaces with half of common area opened and unobstructed	min. 10% or 25sq ft or 2.32m <sup>2</sup> (whichever is greater)	MANDA				
		Frank and a lake with different sources	Window-to-floor ratio	WFR	minimum net glazed area	no less than 8% of floor area					
			effective luminous transmittance	$\tau_{eff,i}$	effective luminous transmittance of the fenestration providing sidelighting						
			Daylight Supply Factor	C <sub>DL,sup,i</sub>	contribution of daylight in the calculations of IILE and ILEA	defined by Table 4.3.2.8. for the four cardinal directions only					
			Factor for Daylight Harvesting	F <sub>DL, i</sub>	"daylight-dependent control factor for electric lighting" (component of IILE and	4.3.2.7A; 4.3.2.7B; 4.3.2.8.; 4.3.2.9A					
Canada for Buildings (2020)			Interior Lighting Energy Allowance	ILEA	the maximum allowed annual energy consumption of all interior lighting complying with the a combination of "daylight supply factor", "daylight system control factor" and	values of each component given by Tables	MANDA				
National Energy Code of			Energy	IILE	total annual energy consumption of interior lighting in all spaces of the proposed building; account the daylit area of rooms						
			Window sizes Installed Interior Lighting	area	head height impacts on the calculation of the <i>sidelighted</i> areas of rooms						
			Window sizes	area	for skylights	shall be less than 2% of the gross roof area					
			Skylight Roof Ratio	SRR	Skylights areas related to roof area	no greater than 5%					
			visible light transmittance	VLT	from 1-16	Operable Window: 32% Glazed Doors: 17%					
			vicible light transmitter	\/! T	Vertical fenestration minimum VLT, for non-residential buildings, climate zones	Fixed windows: 42% Curtainwall or Storefront: 46%					

	1						1	
	CIE S 026/E:2018: system for Metrology of Optical Radiation for ipRGC- Influenced Responses to Light (Europe)		(no definition)	Melanopic Equivalent Daylight Illuminance	mEDI or M-EDI	Equivalent illuminance for the melanopic photoreceptor in the human eye		
				Circadian Stimulus	CS	Characterizes a light stimulus as it affects human melatonin suppression and the human circadian system more broadly	≥ 0,30 (if only electric light) (WELL v 2.1); ≥ 0,30 (min. 2h mornings), ≥ 0,20 (5 to 7pm), ≥ 0,10 (after 8pm) (UL 24480)	
		Luz como estímulo	Non-visual stimuli are those related to the circadian potential, mediated	Equivalent Melanopic Lux	EML		Minimum 150 EML / Optimal 240 EML (if only electric light); Minimum 120 EML / Optimal 180 EML (electric light if daylight driteria are complied) (WELL v 2.1 and UL 24480); 2 250 (6am to 7pm); ≤ 10 (3h before sleep from 7pm to 10pm); ≤ 1 (after 10pm)	
STANDARDS	NBR 15.215-3 (2024) (Brazil)	stimulus) photosensitive cells conta	to stimulate photoreceptors of photosensitive cells containing melanopsin (ipRGCs) in humans.	Melanopic Equivalent Daylight Illuminance	mEDI or M-EDI	Equivalent illuminance for the melanopic photoreceptor in the human eye	<ul> <li>≥136 (minimum) to 218 (optimal) if only electric light; ≥109 (minimum) to 163 (optimal) with electric light if given daylight criteria are complied;</li> <li>≥ 218 (min.) if only electric light;</li> <li>≥ 163 with electric ligh if daylight criteria are complied; (WELL v 2.1)</li> <li>≥ 250 (6am to 7pm); ≤ 10 (3h before sleep from 7pm to 10pm); ≤ 1 (after 10pm) (UL 24480)</li> </ul>	
0)				Photopic Illuminance			≥ 500 from 7am to 4pm (UL 24480);	
	IES RP-46, Supporting the Physiological and Behavioral Effects of Lighting in Interior Daytime Environments (2023) (USA)		(no definition)	Melanopic Equivalent Daylight Illuminance	mEDI or M-EDI	for daytime illuminance	250 lux	
	ISO/CIE DIS 8995-1:2023 Light and Lighting - Lighting for Workplaces. Part 1: Indoors	ipRGC-influenced responses to light	The stimulation of the ipRGCs shall be quantified using the melanopic Equivalent Daylight Illuminance (melanopic EDI or mel EDI)	Melanopic Equivalent Daylight Illuminance	mEDI or M-EDI	The melanopic EDI resulting from a light source shall be calculated by multiplying the melanopic DER of the light source by the photopic illuminance as produced by the light source on the eye of the occupant or by correcting the luminous flux of the light source/luminaire to reflect the melanopic DER of the light source/luminaire for a calculation which directly outputs the melanopic EDI	Throughout the daytime, the recommended minimum melanopic EDI is 250 lx at the eye measured in the vertical plane6). If available, daylight should be used in the first instance to meet these levels.	
				Melanopic Daylight Efficacy Ratio	melanopic DER or mel DER			
S			Support circadian and psychological	Equivalent Melanopic Lux	EML	Measures the stimulation of the photoreceptors involved in the non-visual effects of light (the ipRGCs, with a maximum at 490nm) compared to the traditional vision ones (the cones, maximum at 555nm).	At least 150 EML - 1 point At least 275 EML - 3 points	
Ĕ	Well v 2.1 (2024)	Circadian Light Design	health through indoor daylight exposure and outdoor views.	Circadian Stimulus	CS	Characterizes a light stimulus as it affects human melatonin suppression and the human circadian system more broadly	≥ 0,30 (if only electric light)	
SYSTE			•	Melanopic Equivalent Daylight Illuminance	mEDI or M-EDI	numan circadian system more broadly defines how many lux of light of a given source are needed to obtain the same melanopic response as if it was from daylight	At least 136 M-EDI - 1 point At least 250 M-EDI - 3 points	
			Dynamic 'circadian' lighting uses	Equivalent Melanopic Lux	EML			
RATING	BCA Green Mark (Singapore) (2021)	Circadian Lighting System	dimmable, colour-tuning LEDs to give brighter and blue-enriched light in the morning middle of the day, while providing dimmer and blue depleted light later in the day.	Melanopic Equivalent Daylight Illuminance	mEDI or M-EDI	Recommended Colour Temperature Range during the day, using electric light. At least 3 colour shifts could be considered during the day. A recommended programme is below for a building with normal daytime occupancy. Note that the colour changes shall be gradual and recommended to be over a 1-hour period.	7am to 10am: 3500-4000K 10am to 2pm: 5000K-6500K 2pm to 5pm: 3500K-4000K 5pm onwards: 2700 -3000K	

GUIDELINES	Underwriters Laboratories DG 24480 (US): Design Guideline for Promoting Circadian Entrainment with Light for Day-Active People (2019)	Circadian entrainment - calculation procedures	(no definition)	Circadian Stimulus	CS	human circadian system more broadly. The calculated effectiveness of the spectrally weighted irradiance at the cornea from threshold (0.1) to saturation	≥ 0,3 for at least 2 hours, from 07 a.m. to 4 p.m. ≤ 0,2 from 05 p.m 07 p.m. ≤ 0,1 after 08 p.m.		
------------	--	---	-----------------	--------------------	----	--	--	--	--

# ANNEX III: ARTICLE PUBLISHED IN CIE 30<sup>TH</sup> SESSION

## DAYLIGHT REQUIREMENTS: AN OVERVIEW OF DEFINITIONS, PROGRESS AND GAPS

Amanda M. Pinheiro<sup>1</sup>, Cláudia N. D. Amorim<sup>1</sup> <sup>1</sup> Universidade de Brasília, Brasília, BRAZIL ap.arquiteturas@gmail.com

## DOI 10.25039/x50.2023.OP073

## Abstract

2023 proceedings CIE x050:2023

Ш

Conference version of CI

Daylight is fundamental in the built environment. Requirements define, describe, and measure the behavior of daylight. This article conducts a systematic literature review that aims to investigate daylight metrics and requirements in documents regarding buildings, such as standards, regulations, rating systems, guidelines, and building and urban codes to track their progress over time and the remaining gaps. The results show a lack of studies approaching daylight requirements in building and urban codes, regulations and guidelines, showing a gap between research and design practice. There is an evolution on time from static to dynamic metrics as requirements found in international standards and rating systems. Static metrics are still present on some of these documents, but dynamic metrics provide more accurate evaluations. Finally, Spatial Daylight Autonomy and Target Illuminance have similar concepts, as well as Annual Sunlight Exposure and Exposure to Sunlight, which suggests a possible harmonisation in an international context.

*Keywords*: Daylight requirements, Rating systems, Standards, Regulations, Guidelines, Regulations, Building and urban codes.

### 1 Introduction

Daylight is essential to human life for many reasons (Fathy et al., 2020). Basically, it's effects are divided between visual and non-visual, where visual effects refer to visibility itself (Bellia and Fragliasso, 2017, Li et al., 2017, Fathy et al., 2020, Knoop et al., 2020), and to non-visual effects, which concern circadian cycle regulation, as well as physical and mental health (Kruisselbrink et al., 2018; Mardaljevic 2021). In the built environment, daylight's importance is evidenced by the capacity to achieve energy efficiency, reduce costs and emissions of greenhouse gases, and promote healthier buildings (Mantzourani et al., 2020). However, design embodying daylight is complex: it requires a wide comprehension of how it affect spaces, which is not always clear, neither during education, nor in practical experience (Bellia and Fragliasso, 2017, Kruisselbrink et al., 2018, Lo Verso et al., 2021, Mardaljevic, 2021).

Daylight requirements embrace the necessities linked to natural light in the built environment, whether to develop specific visual tasks or to obtain non-visual effects. The word "metric" refers to a mathematical combination of quantities, dimensions, and representative conditions in a continuous scale that, at times, may not be directly measured on field (Mardaljevic et al., 2009). Daylight metrics, a type of requirement, aim to scale and evaluate daylight in the built environment, in order to guide building design (Mardaljevic et al., 2009, Dias et al., 2018, Kruisselbrink et al., 2018, Wei et al., 2020). According to Mardaljevic et al. (2009), the best metrics have an intuitive meaning and are easily validated through field measurements.

In this context, approaches metrics and requirements regarding only visual effects of daylight, given the fact that visual and non-visual effects have very different requirements. The aim of the research is to understand which requirements are mostly used in building design, their progress along time, the remaining gaps, and their application in reference documents — such as rating systems, standards, building and urban codes, regulations and guidelines. The definitions and obligatoriness of each document used in this article are found in Table 1.

### Table 1 – Reference documents searched and definitions

DOCUMENT	DEFINITION	APPLICATION
Rating systems	Systems that measure levels of performance to create ecofriendly projects (Designing buildings, 2022)	Non- mandatory
Standards	Publications with technical specifications, requirements and recommendations about quality, safety, design, construction etc. of a product; developed by international/ national organizations, professional and industry associations (Griffith University Library Guides, 2023)	Depends on the country
Guidelines	Set of policies, rules and procedures amended by the local architectural control authority, which shall act as a guidance for architectural activity (Law Insider, 2023)	Non- mandatory
Building and urban codes Building and Building and Building and Urban codes Building and Building Albert Building and Building Albert Building Albert		Mandatory
Building regulations	Guarantee buildings' safety for people in or around them, covering technical aspects of construction (Bahar, 2021)	Mandatory

This article is aligned with the Commission Internationale de l'Eclairage (CIE), Division 3 – Interior Environment and Lighting Design. Specifically, this paper was developed within the work of CIE Technical Committee 3-61 (TC 3-61): Review of regional daylight requirement to assess the feasibility of global harmonisation, which aims to assess the feasibility of global harmonization of daylight requirements in reference documents.

# 2 Method

E 2023 proceedings CIE x050:2023

Conference version of CII

The used method is a systematic literature review (SLR). SLRs are commonly "used to map, find, critically evaluate, consolidate and assemble the results of relevant primary studies (...), as well as identify gaps to be filled" (Dresch et al., 2015 pp. 141–142). The method follows a replicable structure, free of biases, in which search strings are carried out through databases to find relevant articles (Dresch et al., 2015; Kugley et al. 2017). The search used three main databases: Scopus, Web of Science (WoS) and Google Scholar, choosing papers published in journals from 2015 to 2022. The results found in WoS were the same as those found in Scopus. Only in Google Scholar, keywords were translated to Brazilian Portuguese, in an attempt to verify the existence of any specificities within a familiar context to researchers. The first criterion to select articles was open access, since not all articles found were freely available.

Beyond the 41 selected papers in the databases, 16 other articles were added to this SLR: 6 were recommended by members of CIE TC 3-61, and the remaining 10 were found through search in other articles' references — which were considered even though were published before the defined time frame, due to the relevance to the theme. Those articles were the ones that first introduced and discussed many of the today's most known daylight metrics, climate-based analysis and simulations. The search strings and the first selection of articles, defined according to Kugley et al. (2015), are summarized in Table 2.

STRINGS	DATABASES/KEYWORDS	RESULTS	SELECTED
1	Scopus/Web of Science (TITLE-ABS-KEY)	21	14
1st	"daylight metrics" AND "standards"	21	14
2nd	Scopus/Web of Science (TITLE-ABS-KEY)	0	0
210	"daylight metrics" AND "rating systems"	0	0
3rd	Scopus/Web of Science (TITLE-ABS-KEY)	4	4
310	"daylight metrics" AND "certification systems"		<u>.</u>
4th	Scopus/Web of Science (TITLE-ABS-KEY)	11	8
40	"daylight" AND "building certifications"	<b>•</b>	0

## Table 2 – Summary of search strings in databases

5th	Scopus/Web of Science (TITLE-ABS-KEY)	2	1
วเก	"daylight" AND "building guidelines"	] 2	31
6th	Scopus/Web of Science (TITLE-ABS-KEY)	6	6
oth	"daylight criteria"	0	0
7th	Scopus/Web of Science (TITLE-ABS-KEY)	0	0
7 เก	"daylight metrics" AND "urban codes"	U	U
8th	Google Scholar	11	2
otti	"métricas de iluminação natural"	11	2
9th	Scopus/Web of Science (TITLE-ABS-KEY)	2	1
ษแก	"daylight requirements" AND "urban codes"	2	
10th Scopus/Web of Science (TITLE-ABS-KEY)			5
TOUT	"daylight requirements" AND "standards"	10	5
11th	Scopus/Web of Science (TITLE-ABS-KEY)	0	0
TIM	"daylight requirements" AND "building certifications"	U	U
12th	Scopus/Web of Science (TITLE-ABS-KEY)	0	0
1201	"daylight requirements" AND "rating systems"	U	U
13th	Scopus/Web of Science (TITLE-ABS-KEY)		0
TSIN	"daylight requirements" AND "building guidelines"	0	U
14th	Scopus/Web of Science (TITLE-ABS-KEY)	3	2
140	"daylight requirements" AND "building regulations"	3	2
4546	Scopus/Web of Science (TITLE-ABS-KEY)	0	3
15th	"daylight metrics" AND "building regulations"	2	1
PAPERS	FOUND IN DATABASES	69	41
PAPERS	FROM REFERENCES/RECOMMENDED BY TC 3-61	16	16
TOTAL			57

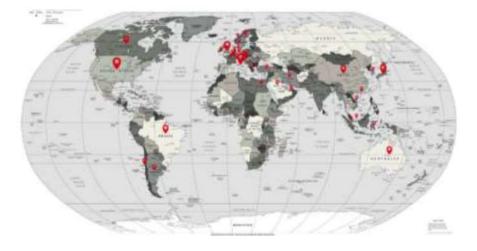
Next, the 57 articles went through a second filtering. This classification divided the articles found into three great groups, based on adhesion to the theme: low adhesion applies daylight requirements on case studies; medium adhesion approach briefly the requirements, but focus on other parameters; high adhesion discuss requirements in the entire study. Finally, considering only high and medium adhesion, 36 articles were selected for full reading.

# 3 Results and discussion

Conference version of CIE 2023 proceedings CIE x050:2023

# 3.1 Geographical distribution of found papers

Figure 1 below displays the geographical distribution of the found papers. Noticeably, there is a concentration in Europe (24 - 50%), Asia (10) and North America (7). Only 12 papers were found in Latin America (4), Africa (4), Middle East (2) and Oceania (2). These quantities consider the authors' institutions; thus, some numbers overlap and exceed the number of selected articles, since authors from different institutions work together frequently.



DOIs are not active until after the conference

### Figure 1 – Geographical distribution of research about daylight requirements

### 3.2 A brief timeline

2023 proceedings CIE x050:2023

Ш

Conference version of CI

According to Tregenza & Mardaljevic (2018), daylight has been acknowledged and used in architectural practice since Ancient Greece, with discussions about daylight rights and distinctions between necessities for daylighting, that required bigger openings with vision of the sky and outside views. Along the centuries, daylight became a vital part of the building design and an intrinsic knowledge within each region, its climate, and its traditional architecture (Tregenza and Mardaljevic, 2018).

Regarding daylight metrics, the nowadays called static metrics were calculated by tables and two-dimensional drawings, with standard and uniform weather conditions (Ayoub, 2019). In literature, some authors state that Daylight Factor (DF) came first, while others defend that it was Sky Factor (SF) that came before (Tregenza and Mardaljevic, 2018, Ayoub, 2019). Regardless of the chronological imprecisions, the most common vision is DF as an enhanced SF. Until now, DF remains widely used, although it is considered a limited parameter, once standard conditions hardly correspond to the real nuances of daylight (Reinhart et al., 2006, Bian and Ma, 2017, Knoop et al., 2020, Mardaljevic, 2021).

In the early 2000s, the significant development of simulation softwares led to Climate Based Daylight Modelling (CBDM) and new dynamic daylight metrics, which adopted weather files with 8,760 h/year of climate information. Those softwares became part of architectural and engineering practice and led to a greater application of dynamic metrics, since they accelerated calculations and provided realistic results, enhancing the assessment of daylight (Reinhart et al., 2006; Mardaljevic and Andersen, 2012; Mardaljevic, 2021). Until this day, CBDM is still expanding, as weather files keep being developed for an increasing number of cities (Mardaljevic, 2021). According Ayoub (2019), two main stages stand out: one in the early 1990s, with the widespread of computers, validation datasets, weather files and test cases; the other occurred in the first years of the 2010s, when the new technologies accelerated and enhanced even more daylight evaluations, including spatiotemporal assessments of daylight and their effects on visual tasks (Ayoub, 2019).

Nowadays, there are numerous softwares that allow designers to assess daylight's contribution in terms of energy efficiency, compliance with standards, and design in general. Nevertheless, the diffusion of dynamic metrics is still below its potential, possibly due to difficulties in the comprehension of concepts (Lo Verso et al., 2021). Figure 2 shows a brief timeline of daylight requirements and metrics. All metrics definitions are given in Table 4.

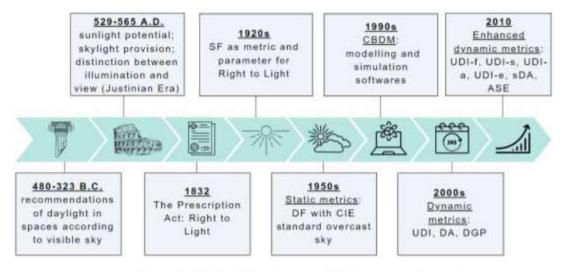


Figure 1 – Timeline of daylight requirements and metrics

It is noticeable the evolution from static to dynamic metrics along time (e.g., from Daylight Factor – DF to Daylight Autonomy – DA), as well as the embodying of more sophisticated metrics that evaluate daylight availability, the possible glare occurrence specific for daylight and excessive heat load gains (Daylight Glare Probability – DGP, Useful Daylight Illuminance

- UDI). After 2010, were found some proposals to unfold the main metrics, in order to provide detailed evaluations of daylight availability through space (Spatial Daylight Autonomy – sDA) (IESNA, 2012, 2023) and more specific metrics for glare, insufficient daylight e sunlight occurrence (variations of UDI and Annual Sunlight Exposure – ASE) (IESNA, 2012, 2023, Mardaljevic and Andersen, 2012, Mardaljevic et al., 2012).

## 3.3 Static and dynamic daylight metrics

E 2023 proceedings CIE x050:2023

Conference version of CI

Static and dynamic metrics consider different weather data and time periods (Bellia et al., 2017; Ayoub, 2019): static metrics deal with standard overcast sky standards and point-in-time illuminances. Dynamic metrics, instead, use 8,760 h/year weather files, embodying natural climate variance (Reinhart et al., 2006; Ayoub, 2019; Mardaljevic, 2021). The major limitations involved in static metrics are the generalized parameters, as well as the impossibility to predict variables associated with sunlight and glare (Reinhart et al., 2006; Mardaljevic et al., 2009). The diffusion of CBDM allowed a wider application of dynamic metrics, since they accelerated calculations and provided more realistic results (Reinhart et al., 2006; Mardaljevic, 2021).

In the research conducted by Ayoub (2019), the approach was focused on the metrics most used in calculation methods and simulation tools during 100 years of architectural practice. Based on this, Ayoub (2019) found a much wider range of static and dynamic metrics, from the first versions of DF until the latest unfolding of dynamic metrics, showing their growing complexities in methods and definitions. However, this SLR focused on the analysis of metrics and requirements among the chosen reference documents. So, according to the findings, the metrics in Table 3 are the most recurrent — for they are mentioned in at least two articles.

TYPE	METRICS	DEFINITION
	Sky Factor (SF)	ratio of the illuminance on a horizontal surface, to the unobstructed overcast sky (Tregenza and Mardaljevic, 2018, Ayoub, 2019)
STATIC	Daylight Factor (DF)	ratio of the illuminance on a horizontal surface to the unobstructed overcast sky, considering internal and external reflections (Bellia et al., 2017; Tregenza and Mardaljevic, 2018; Ayoub, 2019)
	Average Daylight Factor (ADF)	ratio of the illuminance on a horizontal surface to the unobstructed overcast sky, considering reflections, across a grid of points (Tregenza and Mardaljevic, 2018, Ayoub, 2019)
	Daylight Autonomy (DA)	ratio of occupied hours in a year in which a minimum illuminance range is attended only by daylight (Nabil and Mardaljevic, 2006; Reinhart et al., 2006; Dias et al., 2018)
	Continuous DA (DA <sub>con</sub> )	DA with daylight illuminance values below ideal (500 lux) (Bellia et al., 2017; Dias et al., 2018; Ayoub, 2019)
	Maximum DA (DA <sub>max</sub> )	DA with illuminance 10 times above the ideal value (5,000 lux), with possible glare (Bellia et al., 2017, Dias et al., 2018)
MIC	Spatial DA (sDA)	area of work plane that meets an ideal value of illuminance, usually 300 lux for 50% of occupied hours (sDA 300/50%) (Ayoub, 2019, Monteoliva et al., 2020)
DYNAMIC	Useful Daylight Illuminance (UDI)	range of illuminances across the work plane that fall between minimum and maximum values along the year (Nabil and Mardaljevic, 2005, 2006)
	UDI fell-short (UDI-f)	insufficient daylight, with levels below 100 lux (Nabil and Mardaljevic, 2005, 2006, González and Fiorito, 2015)
	UDI supplementary (UDI-s)	Illuminances between 100-300 lux, requiring electric light complement (Nabil and Mardaljevic, 2006, Mardaljevic and Andersen, 2012, González and Fiorito, 2015)
	UDI autonomous (UDI-a)	Illuminance levels from 300-3,000 lux, considered sufficient for different visual tasks (Nabil and Mardaljevic, 2006, Mardaljevic and Andersen, 2012, González and Fiorito, 2015)

Table 3 - Most significant static and	dynamic metrics found in this SLR
---------------------------------------	-----------------------------------

	UDI exceeded (UDI-e)	levels above 3,000 lux, with possible visual/thermal discomfort (Mardaljevic and Andersen, 2012, González and Fiorito, 2015, Bellia et al., 2017)
	Annual Sunlight Exposure (ASE)	annual cumulative amount of sunlight; area that meets 1,000 Ix in 250 occupied hours (ASE 1000/250h) (Bellia et al., 2017, Marcondes Cavaleri et al., 2018, Monteoliva et al., 2020)
	Daylight Glare Probability (DGP)	probability of discomfort by glare, based on vertical luminance of surfaces and illuminance of source (Kruisselbrink et al., 2018; Ayoub, 2019; Pierson et al., 2022)

Dynamic metrics about daylight provision (DA, sDA, UDI, ASE and variations) express the performance and the goals in daylighting, taking work planes as reference, and serving as good basis for design process and evaluations. Also, UDI ranges take into account the higher availability of daylight in some locations and the preference of occupants for greater illuminance levels (Marcondes Cavaleri et al., 2018). Among dynamic metrics, only ASE doesn't have threshold values, because it expresses an annual cumulative amount of sunlight in a space that determines the possible occurrence of discomfort (Reinhart et al., 2006). ASE is frequently used to assess spaces sensible to sunlight, whether it is pleasant or unwanted (Lo Verso et al., 2021). Yet, some dynamic metrics are seen as too unfamiliar and hard to use by practitioners, even if are more reliable due to the embodying of local features (Bian and Ma, 2017).

Concerning glare, a negative point is that DGP does not indicate the spatial or temporal distribution of sunlight, meaning it is strongly related to the occupant's perception. The lack of a more technical precise evaluation of glare hinders practitioners to design precise solutions (Ayoub, 2019). Moreover, according to Pierson et al. (2022), not all variables can be measured by DGP, as it's not clear if and how much cultural and socioenvironmental factors influence occupants' glare perception. Even so, authors claim that metrics like DGP are relevant to measure the possibility of discomfort by glare from daylight (Pierson et al., 2022).

# 3.4 Daylight requirements in reference documents

# 3.4.1 Rating systems

E 2023 proceedings CIE x050:2023

Conference version of CI

Rating systems (or certifications) are key drivers of sustainability in buildings and have become strong evaluation methods along time (Bellia et al., 2017). Even though certifications have emerged specifically to assess building performance, they became design references to practitioners (Reinhart et al., 2006; Mardaljevic et al., 2009), and daylight was included as a key aspect in those systems (Reinhart et al., 2006; Ayoub, 2019).

BREEAM is the first rating system created, in the 1990s, in Great Britain. Beyond the original version, The Netherlands, Spain and other countries made their own versions of BREEAM (Bellia et al., 2017). LEED, created originally inspired on BREEAM, is nowadays the most diffused certification worldwide (Bellia et al., 2017, Obrecht et al., 2017, Kim and Han, 2022), available in many countries other than the USA — Italy, Brazil, Japan, Germany, etc, which also adapted LEED to each local reality. ITACA Protocol, a rating system entirely Italian, was created in 2000s and can be applied to many types of buildings (Bellia et al., 2017). Table 4 summarizes daylight requirements found in the described rating systems.

RATING SYSTEM	REQUIREMENTS
BREEAM	Average daylight illuminance, minimum daylight illuminance (point-in- time measurements); quality of view out, measures against glare, window wall ratio (WWR) (Bellia et al., 2017, Obrecht et al., 2017)
LEED	includes DF, sDA, ASE, UDI; evaluations through simulations or measurements; quality of view out (Ayoub, 2019, Kim and Han, 2022)
ITACA Protocol	Average DF (Bellia et al., 2017)

Table / Davlight re	auiromente found i	n main ucod	rating evetome	worldwide
Table 4 – Daylight re	quirements iounu i	n mani useu	rating systems	wonuwiue

Noticeably, LEED includes both static and dynamic metrics as requirements. On BREEAM and ITACA Protocol, instead, static metrics still prevail.

# 3.4.2 Standards

E 2023 proceedings CIE x050:2023

Conference version of CI

Some building construction standards are focused on daylight requirements. As an example, LM 83 – Approved Method: IES Spatial Daylight Autonomy (sDA) and Annual Sunlight Exposure (ASE) is an American standard, released firstly in 2012 by the International Engineering Society (IES), to develop a metric able to describe daylight in built spaces. LM 83 used sDA and ASE in a series of simulations and provided guidelines for projects (IESNA, 2012, 2023).

In Europe, EN 15193-1: Energy performance of buildings – Energy requirements for lighting, from the 2017 published revision and further, includes dynamic aspects, like the shadings, local climate, orientation, and variance of daylight, incorporating their influence in Lighting Energy Numeric Indicator (LENI), requirement that reunites both daylight and electric light (Aghemo et al., 2016). EN 17037: Daylight in Buildings, also European, uses Target Illuminance ( $E_T$ ) and Minimum Target Illuminance ( $E_{Tmin}$ ) (Paule and Flourentzou, 2019, Solvang et al., 2020). EN 17037 also includes requirements to assess outside views, exposure to sunlight, and DGP (Paule and Flourentzou, 2019, Solvang et al., 2020, Mardaljevic, 2021). Requirements from the standards analysed are summarized in the Table 5 below.

STANDARD	REQUIREMENTS	l			
STANDARD	METRIC	PARAMETER			
LM 83:2023	sDA 300/50% sDA 150/50%	300 lux in 50% of daylit hours in 75% of task area (preferrable) and 55% of task area (acceptable) 150 lux in spaces with less critical visual tasks			
	ASE 1000/250h	threshold of 1000 lux in 250h/year			
	DF	Values vary according to different locations, classified as: DF ≥ 6%: strong; 6% > DF ≥ 4%: medium; 4% > DF ≥ 2%: low; and DF < 2%: none			
EN 15193-1:2017	F <sub>D,S</sub>	Daylight Supply Factor, depends on location, façade, openings; standard values in Annex F			
	FD	Daylight Dependency Factor, depends on locati façade, openings; standard values in Annex F			
	LENI	F <sub>D,S</sub> + F <sub>D</sub> + electric light; values vary according to each case			
	Ет	min = 300 lux / 50% area; med = 500 lux / 50% area; max = 750 lux / 50% area			
	ETmin	min = 100 lux / 95% area; med = 300 lux / 95% area; max = 500 lux / 95% area			
EN 17037:2018	View out	Min.: angle $\geq 14^{\circ}$ , dist. $\geq 6,0m + 1$ layer (landscape); Med.: angle $\geq 28^{\circ}$ , dist. $\geq 20,0m + 2$ layers (landsc. + other); Max.: angle $\geq 54^{\circ}$ , dist. $\geq$ 50,0m, all 3 layers.			
	Exposure to sunlight	Min.: 1.5h; med.:3 h; max.: 4h (on a selected date between February 1 <sup>st</sup> and March 21 <sup>st</sup> )			
	Glare	$DGP \le 0.35$ (not noticed); $0.35 < DGP \le 0.40$ (noticed without discomfort); $0.40 < DGP \le 0.45$ (noticed with discomfort); $DGP \ge 0.45$ (intolerable)			

LM 83 consolidated both sDA and ASE (Sepúlveda et al., 2020). EN 15193-1, instead, used predominantly DF as reference, even though  $F_{D,S}$  and  $F_D$  already try to embody daylight dynamic features — building location, latitude and orientation — as contributions to a wide evaluation about through LENI. In EN 17037, Target Illuminance ( $E_T$ ) relates temporal and spatial distribution of light, representing the same concept presented in spatial Daylight Autonomy (sDA). Exposure to sunlight accounts the amount of sunlight exposure, in hours, per day, instead of a cumulative yearly amount mentioned in Annual Sunlight Exposure; nonetheless, the concept is the same.

## 3.4.3 Building and Urban Codes, Regulations and Guidelines

Only three articles discussing daylight requirements in building and urban codes, regulations and guidelines were found in this SLR. The studies conducted by Bournas (2021), Alenius and Lundgren (2020) analyse how daylight requirements showed up in Swedish building regulations. The first author observed that the use of requirements — DF and glass-to-floor ratio (GFR) — did not enhance daylight performance in buildings, but only comply with prescript values (Bournas, 2021). This indicates the ineffectiveness of those requirements, since visual conditions do not improve substantially with the compliance (Bournas, 2021).

Alenius and Lundgren (2020) claim that practitioners use DF as a theoretical knowledge during design phases, although avoiding calculations, therefore, simplifying the process. Moreover, the codes analysed do not address daylight specifically, and the lack of explicit requirements since the early urban control phases cause a delay in daylight evaluations that, at times, make ideal levels impossible to comply (Alenius and Lundgren, 2020).

Ishak et al. (2018) discuss some measures took by guidelines and building regulations against glare. According to the authors, Singapore, Hong Kong and Australia created measures in regulations against the high reflectance of building façades to avoid glare issues within the surrounding areas (Ishak et al., 2018), which are important recommendations, especially for places with great incidence of daylight, such as the countries mentioned.

## **4** Conclusions

CIE x050:2023

2023 proceedings

Ш

Conference version of CI

Since the 2000s, daylight requirements have improved rapidly. The multiple discussions often result in various metrics and system proposals but there is still no consensus about which metric is the best or most representative. This gap defies designers to work with criteria with little or no overlaps, relying mostly on personal experience.

There is a fair coordination of daylight requirements between standards and rating systems, However, rating systems focus on higher performance compared to standards, which guide minimum performance. Rating systems are non-mandatory, but instead, have a great commercial value due to the sustainability argument. In some countries, standards are not mandatory, yet serve as reference for good projects. The search for daylight requirements in regulations, building and urban codes, and guidelines found few articles, which indicates that these documents are not a usual a research object, showing a gap between academic research — that reflects more on standards and rating systems — and the daily architectural practice more influenced by building and urban codes, regulations and guidelines.

Among metrics, Daylight Factor (DF) keeps widely used, even with its limitations; so, static metrics require more attention, since overcast skies should not be used in climates where clear sky is most common: miscalculations would lead to overestimation of daylight levels, excessive heat load gains and glare. Dynamic metrics, instead, capture daylight according to variables that change according to local features, providing better guidance to architectural practice. Daylight Autonomy (DA) and Spatial Daylight Autonomy (sDA) are the most recurrent metrics in standards and rating systems, as well as Target Illuminance ( $E_T$ ) and exposure to sunlight. sDA and  $E_T$  have similar concepts, as well as Annual Sunlight Exposure (ASE) and exposure to sunlight, which could suggest a possibility of harmonization in an international context. About glare assessment, Daylight Glare Probability (DGP) is the most used; and outside views are also a frequent requirement.

Finally, these considerations do not exempt further analysis of primary documents, that could provide more types of requirements. As this article is part of a wider research about daylight requirements, primary documents will be analysed further on, providing a deeper overview.

## References

AGHEMO, C., BLASO, L., FUMAGALLI, S., LO VERSO, V.R.M., and PELLEGRINO, A., 2016. The New prEN 15193-1 to Calculate the Energy Requirements for Lighting in Buildings: Comparison to the Previous Standard and Sensitivity Analysis on the New Influencing Factors. In: *Energy Procedia*. Elsevier Ltd. pp. 232–239.

- ALENIUS, M. and LUNDGREN, M., 2020. Architectural repertoire and daylight metrics. Nordic Journal of Architectural Research. (1), pp. 99–125.
- AYOUB, M., 2019. 100 Years of daylighting: A chronological review of daylight prediction and calculation methods. *Solar Energy*.
- BAHAR, U., 2021. The A-Z of building regulations drawings with building regs checklist. Available from: https://urbanistarchitecture.co.uk/building-regulationsdrawings/#:~:text=Building%20Regulations%20are%20standards%20that,technical%20a spects%20of%20construction%20work. [Accessed 4 Jun 2023].
- BELLIA, L. and FRAGLIASSO, F., 2017. New parameters to evaluate the capability of a daylight-linked control system in complementing daylight. *Building and Environment*. 123, pp. 223–242.
- BELLIA, L., FRAGLIASSO, F., HEGGER, M., MAZZA, M., and RICCIO, G., 2017. Lighting role in Green Building Systems: comparison between different assessment criteria in an Italian building. Lux Europa. pp. 51–55.
- BELLIA, L., FRAGLIASSO, F., and STEFANIZZI, E., 2017. Daylit offices: A comparison between measured parameters assessing light quality and users' opinions. *Building and Environment*. 113, pp. 92–106.
- BIAN, Y. and MA, Y., 2017. Analysis of daylight metrics of side-lit room in Canton, south China: A comparison between daylight autonomy and daylight factor. *Energy and Buildings*. 138, pp. 347–354.

CIE x050:2023

2023 proceedings

Ш

Conference version of CI

- BOURNAS, I., 2021. Swedish daylight regulation throughout the 20th century and considerations regarding current assessment methods for residential spaces. *Building and Environment.* 191.
- CHOY, N., 2023. Why urban design codes? The role these technical instructions can play in generating positive social outcomes. Available from: https://www.alliesandmorrison.com/research/why-urban-design-codes [Accessed 22 May 2023].
- DESIGNING BUILDINGS, 2022. Green rating systems. Available from: https://www.designingbuildings.co.uk/wiki/Green\_rating\_systems#:~:text=Rating%20syst ems%20measure%20relative%20levels,efficiently%20throughout%20the%20project%20li fecycle [Accessed 22 May 2023].
- DIAS, A.R.D., CARVALHO, J.P.V., HAZBOUN, V.D., and PEDRINI, A., 2018. Influência de métricas dinâmicas na avaliação do aproveitamento da luz natural em clima tropical. *Ambiente Construído*. 18 (3), pp. 29–47.
- DRESCH, A., LACERDA, D.P., and ANTUNES JR, J.A.V., 2015. Design Science Research: método de pesquisa para avanço da ciência e tecnologia. Porto Alegre: Bookman.
- FATHY, F., MANSOUR, Y., SABRY, H., REFAT, M., and WAGDY, A., 2020. Conceptual framework for daylighting and facade design in museums and exhibition spaces. *Solar Energy*. 204, pp. 673–682.
- GONZÁLEZ, J. and FIORITO, F., 2015. Daylight design of office buildings: Optimisation of external solar shadings by using combined simulation methods. *Buildings*. 5 (2), pp. 560–580.
- GRIFFITH UNIVERSITY LIBRARY GUIDES, 2023. Standards and codes. Available from: https://libraryguides.griffith.edu.au/c.php?g=574592&p=3962487 [Accessed 22 May 2023].
- ILLUMINATING ENGINEERING SOCIETY OF NORTH AMERICA (IESNA), 2012. LM 83 -Approved Method: IES Spatial Daylight Autonomy (sDA) and Annual Sunlight Exposure (ASE). Illuminating Engineering Society.
- ILLUMINATING ENGINEERING SOCIETY OF NORTH AMERICA (IESNA), 2023. LM 83 -Approved Method: IES Spatial Daylight Autonomy (sDA) and Annual Sunlight Exposure (ASE).
- ISHAK, N.M., HIEN, W.N., JENATABADI, H.S., IGNATIUS, M., and YAMAN, R., 2018. The effect of building facade reflectivity on urban dwellers in tropics. In: *IOP Conference Series: Earth and Environmental Science*. Institute of Physics Publishing.
- KIM, J.H. and HAN, S.H., 2022. Indoor Daylight Performances of Optimized Transmittances with Electrochromic-Applied Kinetic Louvers. *Buildings*. 12 (3).
- KNOOP, M., STEFANI, O., BUENO, B., MATUSIAK, B., HOBDAY, R., WIRZ-JUSTICE, A., MARTINY, K., KANTERMANN, T., AARTS, M.P.J., ZEMMOURI, N., APPELT, S., and NORTON, B., 2020. Daylight: What makes the difference? *Lighting Research and Technology*. 52 (3), pp. 423–442.

KRUISSELBRINK, T., DANGOL, R., and ROSEMANN, A., 2018. Photometric measurements of lighting quality: An overview. *Building and Environment*.

- KUGLEY, S., WADE, A., THOMAS, J., MAHOOD, Q., JØRGENSEN, A.K., HAMMERSTRØM, K., and SATHE, N., 2017. Searching for studies: a guide to information retrieval for Campbell systematic reviews. Campbell Systematic Reviews. 13 (1), pp. 1–73.
- LAW INSIDER, 2023. Architectural guidelines definition. Available from: https://www.lawinsider.com/dictionary/architectural-guidelines [Accessed 22 May 2023].
- LI, D.H.W., LOU, S., GHAFFARIANHOSEINI, A., ALSHAIBANI, K.A., and LAM, J.C., 2017. A review of calculating procedures on daylight factor based metrics under various CIE Standard Skies and obstructed environments. *Building and Environment*.
- MANTZOURANI, K., DOULOS, L.T., KONTADAKIS, A., and TSANGRASSOULIS, A., 2020. The effect of the daylight zone on lighting energy savings. In: *IOP Conference Series: Earth and Environmental Science*. Institute of Physics Publishing.
- MARCONDES CAVALERI, M.P., CUNHA, G.R.M., and GONÇALVES, J.C.S., 2018. Iluminação natural em edifícios de escritórios: avaliação dinâmica de desempenho para São Paulo. *PARC Pesquisa em Arquitetura e Construção*. 9 (1), pp. 19–34.
- MARDALJEVIC, J., 2021. The implementation of natural lighting for human health from a planning perspective. *Lighting Research and Technology*. 53 (5), pp. 489–513.

CIE x050:2023

E 2023 proceedings

Conference version of CI

- MARDALJEVIC, J. and ANDERSEN, M., 2012. Prescribing for Daylight: Can We Account for the Disparate Measures Within A Unified Modelling Framework? In: Proceedings of Experiencing Light 2012 Conference. Eindhoven, The Netherlands. pp. 1–4.
- MARDALJEVIC, J., ANDERSEN, M., ROY, N., and CHRISTOFFERSEN, J., 2012. Daylighting metrics: is there a relation between useful daylight illuminance and daylight glare probability? In: *First Building Simulation and Optimization Conference*. Loughborough, UK. pp. 1–9. Available from: https://www.researchgate.net/publication/267556994.
- MARDALJEVIC, J., HESCHONG, L., and LEE, E., 2009. Daylight metrics and energy savings. *Lighting Research and Technology*. 41 (3), pp. 261–283.
- MONTEOLIVA, J.M., BELLIA, L., FRAGLIASSO, F., and PATTINI, A., 2020. Ancient Romans and daylighting: the case of Villa of the mysteries in Pompeii. *Journal of Cultural Heritage*. 43, pp. 204–218.
- NABIL, A. and MARDALJEVIC, J., 2005. Useful daylight illuminance: A new paradigm for assessing daylight in buildings. *Lighting Research and Technology*. 37 (1), pp. 41–59.
- NABIL, A. and MARDALJEVIC, J., 2006. Useful daylight illuminances: A replacement for daylight factors. *Energy and Buildings*. 38 (7), pp. 905–913.
- NIST, 2022. Understanding building codes. Available from: https://www.nist.gov/buildingsconstruction/understanding-building-codes [Accessed 22 May 2023].
- OBRECHT, T.P., LEGAT, A., KUNIČ, R., LESKOVAR, V.Ž., PREMROV, M., DOVJAK, M., and KOSIR, M., 2017. Different aspects of windows in buildings. *WIT Transactions on Ecology* and the Environment. 224 (1), pp. 167–174.
- PAULE, B. and FLOURENTZOU, F., 2019. Perspective on daylight provision according to the new European standard 'daylight in Buildings' (EN 17037). In: Journal of Physics: Conference Series. Institute of Physics Publishing.
- PIERSON, C., PIDERIT, B., IWATA, T., BODART, M., and WIENOLD, J., 2022. Is there a difference in how people from different socio-environmental contexts perceive discomfort due to glare from daylight? *Lighting Research and Technology*. 54 (1), pp. 5–32.
- REINHART, C.F., MARDALJEVIC, J., and ROGERS, Z., 2006. Dynamic daylight performance metrics for sustainable building design. *LEUKOS - Journal of Illuminating Engineering Society of North America*. 3 (1), pp. 7–31.
- SEPÚLVEDA, A., DE LUCA, F., THALFELDT, M., and KURNITSKI, J., 2020. Analyzing the fulfillment of daylight and overheating requirements in residential and office buildings in Estonia. *Building and Environment*. 180.
- SOLVANG, H., KRISTIANSEN, T., BOTTHEIM, R.M., and KAMPEL, W., 2020. Comparison and development of daylight simulation software A case study. In: *E3S Web of Conferences*. EDP Sciences.
- TREGENZA, P. and MARDALJEVIC, J., 2018. Daylighting buildings: Standards and the needs of the designer. *Lighting Research and Technology*. 50 (1), pp. 63–79.
- LO VERSO, V.R.M., GIULIANI, F., CAFFARO, F., BASILE, F., PERON, F., MORA, T.D., BELLIA, L., FRAGLIASSO, F., BECCALI, M., BONOMOLO, M., NOCERA, F., and COSTANZO, V., 2021. A survey on daylighting education in italian universities. Knowledge of standards, metrics and simulation tools. *Journal of Daylighting*. 8 (1), pp. 36–49.

Pinheiro, A.M., Amorim, C.N.D. DAYLIGHT REQUIREMENTS: AN OVERVIEW OF DEFINITIONS, PROGRESS...

WEI, W., WARGOCKI, P., ZIRNGIBL, J., BENDŽALOVÁ, J., and MANDIN, C., 2020. Review of parameters used to assess the quality of the indoor environment in Green Building certification schemes for offices and hotels. *Energy and Buildings*.

Provided to registered attendees of CIE 2023. Not for further distribution.

# ANNEX IV: ARTICLE PUBLISHED IN 37<sup>TH</sup> PLEA CONFERENCE

# PLEA 2024 WROCŁAW

(Re)thinking Resilience

# Daylight metrics and requirements:

a review of reference documents for architectural practice

# AMANDA MOURA PINHEIRO<sup>1</sup> CLÁUDIA NAVES DAVID AMORIM<sup>1</sup> NATALIA SOKOL<sup>2</sup> JUSTYNA MARTYNIUK-PĘCZEK<sup>2</sup>

<sup>1</sup> University of Brasília, Brasília, Brazil <sup>2</sup> Gdańsk University of Technology, Gdańsk, Poland

ABSTRACT: Daylight has always been part of the architectural practice, since architects always used it to define spaces and create complex structures. Daylighting is, nowadays, seen as key strategy for sustainability, energy efficiency and resilience in buildings. This article aims to investigate daylight requirements in reference documents for architectural practice, through the collection and qualitative analysis of documents. To the analysis, primary documents were collected through active searches and through the application of a survey to daylight specialists from different countries. Then, 130 reference documents were analysed, divided into standards, rating systems, building and urban codes, regulations and guidelines. Results show that static and dynamic metrics are common within standards and rating systems, while building and urban codes and regulations often use metrics based on building and urban geometry. Among standards and rating systems, Daylight Factor (DF) is still one of the most used metrics, even if dynamic metrics offer advanced analyses; building and urban codes and regulations are very specific from each location, with predominant use of geometric metrics; and guidelines can use both types of metrics.

KEYWORDS: Daylight requirements, Standards, Rating systems, Building and urban codes, Regulations, Guidelines.

### **1. INTRODUCTION**

Daylight has always been essential to mankind's development: it allows visibility and influences health [1,2,3]. Due to that, it is a vital part of architectural practice: using daylight, architects define spaces and create high complexity structures, in order to provide comfortable and pleasant places [4,5]. Moreover, daylighting is one key strategy to increase energy efficiency and contributes to enhance buildings' resilience against failures of electricity [3,6].

Daylighting requires a wide comprehension of how it affects occupants and spaces, which is not always clear to architects [7,8,9]. In that context, daylight requirements, even though cannot ensure good design, may contribute to better guidance, avoiding poor design decisions and facilitating architectural practice [9,10,11].

The requirements concerning daylight in reference documents are composed by metrics — a combination of quantities and conditions — and parameters — values or boundaries that act as guidance to enable evaluations [10,11,12].

As there is a large number of possible international reference documents, in this article, the documents evaluated were: standards, rating systems, building and urban codes, regulations and guidelines, considered crucial for buildings' and cities' projects. Those documents are developed by international and national authorities, professional organizations or institutions [11]. Standards are official publications with technical recommendations about the quality, safety and other features of a product [13]. In the case of buildings, standards provide guidance about daylight, acoustic, thermal comfort, performance, etc [2].

Rating systems are schemes that measure levels of compliance or performance of buildings, according to specific criteria [14]. Today, rating systems are seen as key drivers of sustainability in architecture, and have a significant commercial appeal [2].

Building and urban codes are elaborated by local authorities, focused on development and construction, defining rules about buildings and urban fabric. Building and urban codes propose design, regulation and planning, with the aim to achieve higher quality spaces [15]. Also, the existing urban fabric can and should be enhanced by the rules defined by codes, as they are expected to assure sustainable strategies, social and ecofriendly development, nature-based solutions, and so on. Usually, codes are legally binding and seen as "models" for jurisdictions [15,16].

Regulations are documents to ensure buildings are secure for people in or around them. Elaborated by the state or local government, regulations contain a series of approved requirements and rules for urban spaces and buildings, covering the technical aspects of construction. Historically, their application is necessary to building construction activities and to compose a city's governance [17,18]. Guidelines are a set of policies, rules and procedures promulgated and/or amended by the developer or the local control authority, that act as a guide for architectural activities [18]. Guidelines also help to preserve the long-term vision and property value of a community, by outlining requirements for builders, regarding styles and exterior features, as well as provide a set of good design practices [19].

This article investigates daylight requirements on reference documents for architectural practice. The work is part of the *Commission Internationale de l'Eclairage* (CIE) Technical Committee 3-61 (TC 3-61), which aims to assess the feasibility of global harmonization of daylight requirements.

### 2. METHOD

The steps fulfilled during the research were:

- Collection of primary documents: sent by members of TC 3-61 and other specialists, or collected from associations and stakeholders' websites, from Dec/2022 to Feb/2024;
- Application of survey: sent to daylight specialists from research institutes and associations, to gather information from different countries;
- Elaboration of summary tables: according to document, requirements, countries, metrics;
- Analysis of data and conclusions: quantitative and qualitative analysis of the findings.

This article comprehended the analysis of 130 primary reference documents obtained, including standards (45), rating systems (26), building and urban codes and regulations (49) and guidelines (10).

### **3. RESULTS AND DISCUSSION**

The reference documents were received in their original versions or in summaries elaborated by specialists. The documents include not only requirements specifically related with daylight, but also those related to lighting in general, energy efficiency, architecture, and urbanism. This article, though, focused on requirements that influence daylighting in buildings and in urban fabric.

### 3.1 Daylight requirements and metrics

Daylight requirements are basically composed by parameters and metrics. Those must be accurate enough to evaluate the project's features [9]. A "parameter" is a limit, or a boundary, that acts as a factor that enables judgement or evaluation of something — e.g., a numerical value. As for "metric", it is a way to measure or evaluate something, with the use of figures or statistics [2,12].

Requirements influence directly on building and urban design strategies, since those are crucial references for practitioners [9]. Yet, for their use to be effective in architectural practice, requirements have to be objective, simple, testable, replicable, and able to give robust and reliable results [20].

Daylight metrics are classified between static, dynamic and geometric. Static metrics, the first created, were initially calculated by tables and twodimensional drawings, based on point-in-time illuminances under a single sky condition [9,21,22, 23]. As main example of static metrics, there is Daylight Factor (DF) and its variations. Dynamic metrics, introduced by year-round climate-based daylight modelling (CBDM) embodying 8,760h/year of climatic data, allowed the acceleration of calculations and provision of realistic and accurate results [9,22]. Therefore, dynamic metrics are based on what time of the year daylight is able to provide the light levels required. As examples of dynamic metrics, there are Daylight Autonomy (DA), Spatial Daylight Autonomy (sDA), Useful Daylight Illuminance (UDI), Annual Sunlight Exposure (ASE), Sunlight Exposure and Daylight Glare Probability (DGP) [2,21,22].

The geometric metrics are those related to areas, distances, angles, as well as building shape and material properties, such as Window-to-Floor Ratio (WFR), Window-to-Wall Ratio (WWR), Outside views, setbacks, lightwells, obstruction and shadowing angles, Visible Light Transmittance (VLT) [20]. Metrics and their definitions are found in Table 1.

Table 1: Definitions of found daylight metrics.

Metrics	Definitions			
Daylight Factor (DF)	ratio of illuminance on a horizontal surface to the unobstructed overcast sky, considering reflections [2,21]			
Average Daylight Factor (DF <sub>avg</sub> )	ratio of illuminance on a horizontal surface to the unobstructed overcast sky, considering reflections, across a grid of points [2,21]			
Daylight Autonomy (DA)	ratio of occupied hours in a year in which a minimum illuminance range is attended only by daylight [23,24]			
Spatial DA (sDA)	area of work plane that meets an ideal illuminance (sDA <sub>Ix/%</sub> ) [21]			
Useful Daylight Illuminance (UDI)	5			
Annual Sunlight Exposure (ASE)	amount of sunlight reached in a part of occupied hours per year [25,27]			
Target Illuminance (E <sub>T</sub> )	illuminance achieved across 50% of the reference plane for at least half of the daylit hours [28]			
Minimum Target Illuminance (E <sub>Tmin</sub> )	minimum illuminance achieved across 95% of the reference plane for at least half of daylit hours [28]			
Sunlight Exposure	sum of the time (h) in which spaces are exposed to sunlight [28]			
Outside views	visual contact with the surroundings through openings façades [28]			
Daylight Glare Probability (DGP)	probability of discomfort by glare, based on vertical luminance and illuminance of source [7,21]			

Daylight Glare Index	the ratio of total window area to			
(DGI)	total floor area [21]			
Window-to-Floor	the ratio of total window area to			
Ratio (WFR)	total floor area [29]			
Window-to-Wall	the portion of an exterior wall that			
Ratio (WWR)	consists of windows [30]			
	the angle from the centre of the			
Obstruction angles	window to the top of the			
	surrounding elements [31]			
	the angle from the centre of the			
Shadowing angles	window to the most external point of			
	the solar protection [31]			
	the minimum distance required			
Setback distances	between a structure and the front,			
	side, or rear plot boundaries [32]			
Visible Light	the portion of visible light that passes			
Transmittance (VLT) through a glazing system [33]				
Lightwell	internal spaces open to the air that			
LIGHTWEI	allow light and air indoors [34]			

### 3.2 Documents collected

Table 2 shows the distribution of documents in different geographical and climatic conditions, with predominance of European countries. All other continents were also represented.

Document	Country	Quantity
	Europe	2
	Italy	5
	Denmark	1
	Norway	1
	UK	2
	Germany	2
	Netherlands	2
	Slovenia	1
	Greece	2
	Czech Republic	1
	Austria	1
STANDARDS	Turkey	1
	Poland	3
	France	6
	Sweden	1
	Brazil	3
	Chile	1
	Colombia	2
	USA	3
	Canada	1
	China	1
	Russia	2
	South Africa	1
	UK	2
	Netherlands	1
	Estonia	1
	Turkey	1
GUIDELINES	Singapore	1
	Japan	1
	Chile	2
	Colombia	1
RATING SYSTEMS	UK	1
	-	

	Netherlands	1
	Italy	1
	Sweden	1
	Germany	1
	France	3
	USA	3
	Canada	3
	Australia	1
	Colombia	1
	Brazil	5
	Chile	2
	Japan	1
	China	1
	South Africa	1
	Italy	9
	Netherlands	1
	Norway	1
	Poland	1
	Austria	1
	Belgium	1
	Croatia	1
	Hungary	1
	Denmark	1
	France	4
	Germany	1
BUILDING AND	Slovenia	1
URBAN CODES/	Sweden	2
REGULATIONS	Spain	1
	Ireland	1
	Turkey	1
	USA	3
	Canada	1
	Brazil	9
	Chile	1
	Bolivia	2
	New Zealand	3
	Japan	1
	China	1

The documents are applied differently, according to each country. For example: building and urban codes are the common mandatory documents to comply, while rating systems and guidelines are optional. Standards are mandatory when laws give them this status, as happens in Brazil [26].

Different metrics appear on these documents, and the simple analysis of quantities is important to understand which are the most used worldwide. Table 3 summarizes the occurrence of daylight metrics in the 117 documents analysed.

Table 3: Occurrence of daylight metrics in documents.

		es ns
Rating Systems	Guidelines	Building and Urban Codes / Regulations
13	4	8
2	3	8
		13 4

	DGI	2	1	0	0
	Outside Views	18	14	3	10
	Ε <sub>T</sub>	16	3	0	1
	E <sub>Tmin</sub>	16	2	0	3
	DA	2	5	1	1
nic	sDA	6	6	0	2
Dynamic	UDI	2	6	1	0
á	ASE	4	4	0	0
	Sunlight Exposure	17	2	3	2
	DGP	17	4	2	0
	WWR	1	5	2	2
	WFR	5	4	3	28
0	Window sizes / areas / head heights	2	1	0	6
Geometric	Setback distances	3	1	2	12
Geo	Shadowing angles	1	2	2	3
	Obstruction angles	0	1	2	4
	Lightwells	0	0	0	1
	VLT	4	4	0	4

Static metrics, mostly DF and variations, are mentioned 69 times. Nonetheless, dynamic metrics now are more common: together, those metrics (DA, sDA, UDI, ET, ETmin, DGP, ASE) are found in 104 of all documents. Sunlight exposure, found 24 times, is especially important to countries with cold winters, in order to ensure natural heating, as other benefits. In sunny climates, excessive sunlight exposure can provoke glare occurrence or elevated heat gains, if not properly regulated.

Outside views are also a recurrent requirement in all documents — mentioned in 45 of them — and are important for all buildings. In several documents, especially those based on EN 17037, there are objective parameters to classify views out (angles, view composition, distance of view, etc), while in other documents this analysis is still very subjective.

WFR is mentioned 40 times; followed by the setback distances, found in 18 of them; WWR was found in 10, while obstruction and shadowing angles appeared in 8 and 7 documents, respectively.

### 3.3 Standards

Standards, usually, are not mandatory, except when a law or government decree refers to it, or specifically gives the standard that status [26].

The metrics and requirements found were: DF, appearing in 30 documents; Outside views, 18 times; DGP and Sunlight Exposure, 17 times;  $E_T$  and  $E_{Tmin}$  appeared in 16 documents each; sDA, with 6 mentions; ASE and VLT, mentioned in 4 standards; setback distances were mentioned 3 times, while DA, UDI, DGI, window sizes were mentioned 2 times;

other metrics, such as  $\mathsf{DF}_{\mathsf{avg}},$  WWR and shadowing angles were mentioned in 1 standard each.

EN 17037:2018 is one of the most influent standards, since it became a reference for European countries — which have their versions of EN 17037 — and also for others outside Europe, like the Brazilian standards ABNT NBR 15215:2023 and ABNT NBR 15575:2023. Metrics used are DF, sDA, DGP, views.

EN proposed a climatic adaptation of DF, based on different median external diffuse illuminances and consequently different parameters (values) of target DF, e.g. from 0.2% in Cyprus (for 100 lux) to 5.4% (for 750 lux) in Reykjavik. Despite that, for sunny climates, this could lead to overheating and glare if windows are enlarged to achieve the target DF.

LM 83:2023 is another significant standard, published by the Illumination Engineering Society of North America (IESNA). LM 83 consolidated sDA and ASE in its first version from 2012. In 2023, the revision maintained the ASE method, but unfolded sDA in two parameters: the usual  $sDA_{300/50\%}$  in 75% or 55% of used area, and  $sDA_{150/50\%}$  in 50% of used area in spaces with less critical visual tasks. sDA and ASE became very common also in other documents.

sDA<sub>3001x/50%</sub> and ASE<sub>10001x/250h</sub> are the most found parameters for these metrics, meaning that those became the target values independently of the climatic conditions. This may seem a problem at first, but considering that sDA and ASE are dynamic metrics, it is possible to design spaces towards those results through computer simulations.

#### 3.4 Rating systems

Rating systems are non-mandatory [27] but have an important economic appeal for stakeholders. LEED (USA) and BREEAM (UK) are the most popular rating systems worldwide, as they are applied in numerous countries. In most cases, those systems are adopted with the same metrics and parameters as the original American and British versions.

Other Rating Systems analysed were WELL (USA), Protocollo ITACA (Italy), Selo Azul Caixa and INI-C (Brazil), HQE (France), CASA Colombia, DGBN (Germany), Living Building Challenge (USA/Canada), CASBEE (Japan), BCA Green Mark (Singapore), Green Star (Australia), Green Star Rating (South Africa), CES and CVS (Chile) and GB/T 50378-2019 (China).

The requirements found were: DF, with 13 mentions; Outside views were mentioned 14 times; UDI and sDA, 6 times; DA and WWR, 5 times; ASE, WFR and VLT, 4 times;  $E_T$  is mentioned 3 times. With 2 mentions each,  $DF_{avg}$ ,  $E_{Tmin}$ , shadowing angles and Sunlight Exposure. Setbacks, window areas, obstruction angles and DGI were mentioned once.

Standards and Rating Systems improved along time in parallel with the evolution of metrics, from static to dynamic, using similar parameters. On one hand, Rating Systems focus on higher performance and, even though not being mandatory, the sustainability aspect is vital in those schemes. As a way to set higher performance goals, there are more categories — i.e., sDA<sub>300k/50%</sub> in 55%, 75% or 90% of occupied area; outside views for 50% or 100% of spaces, among others. On the other hand, Standards are a reference for professionals, to guide an acceptable performance and avoid design mistakes. Standards and Rating Systems also have in common that both are influential in many countries.

### 3.3 Building and urban codes/Regulations

As Building and Urban Codes and Regulations are similar, they were analysed together in this article. Codes, as well as Regulations, are the main reference for practitioners during architectural practice, since both are mandatory and legally binding — implying that inconsistencies with the requirements might even withhold constructions.

The found requirements were: WFR, in 28 documents; Setback distances, mentioned 12 times; Views out, mentioned 10 times; DF and DF<sub>avg</sub>, 8 times each; window areas were mentioned in 6 documents; VLT and obstruction angles, 4 times;  $E_{Tmin}$  and shadowing angles, 3 documents; Sunlight exposure, WWR and sDA were found 2 times. Lightwells, DA and  $E_{T}$  are mentioned in 1 document.

Codes and Regulations are focused on a particular area of application and provide orientations for a wide quantity of schemes, projects and situations in that specific place [16,17]. Parameters commonly found for WFR, for example, vary according to the typologies of buildings and needs of the project. For housing, WFR falls into the range of 1/10 to 1/12 and from 1/7 to 1/8; for offices, from 1/8 to 1/10; for schools, kindergartens and classrooms, WFR values above 1/7, sometimes reaching 1/4 to 1/5, are recommended. Static and dynamic metrics do not appear often on these documents.

## 3.4 Guidelines

In the international context, guidelines are not common in many countries. This may justify why only few documents were found — a low representativity that hinders a wider evaluation. The requirements found were: DF, found 4 times in guidelines;  $DF_{avg}$ , found 3 times, as were Sunlight Exposure, Views out and WFR; DGP, WWR, setbacks, shadowing and obstruction angles were mentioned 2 times each. DA and UDI were found once each.

In countries that have Guidelines as manuals, those are elaborated by professional organizations. Guidelines are mostly not mandatory: instead, they can be a reference for practitioners, whether to facilitate the comprehension and application of other documents — e.g. Codes, Regulations — or to guide better design practices. Hence, guidelines' requirements are in between those two groups: those keen to aid professionals to apply mandatory documents regarding building and urban geometry; and those focused on better practices apply static and dynamic metrics.

### 4. CONCLUSION

This article explored daylight requirements in reference documents, demonstrating the many ways that daylight is treated. Three groups were verified: one composed by standards and rating systems, since those tend to have similar requirements; other by building and urban codes and regulations, also with similar metrics; lastly, the guidelines, that in most cases depend on the focus of the document.

The most well represented were the European countries. North and South America, Asia and Oceania were also represented. Only a few documents from Africa were received, possibly due to the lack of access or few published information.

DF remains a widely used metric, especially in European countries. Even the parameters being different, considering each local condition of median external diffuse illuminances as proposed by EN 17037, it is still limited and performs better for overcast skies. The parameters, in general, are the same for many countries, which could lead to issues with excessive heating, when used in sunny climates.

Dynamic metrics provide more reliable results. The key to dynamic metrics is to have target parameters to comply that truly consider local climates. With a goal set, the strategies used by designers may differ, but the results meet the recommendations. The most used dynamic metrics for daylight provision is Target Illuminance and variations, along with Spatial Daylight Autonomy (sDA). For glare assessment, Daylight Glare Probability (DGP) is the most used, while Sunlight Exposure expresses the access to sunlight indoors.

Metrics based on geometry, instead, influence directly the architectural and urban projects, since they shape the buildings and intermediate their relation to the surroundings. The most used are WFR and setback distances. Similar parameters are used for different locations, which indicates the limitation of this metrics, as used presently. Their main advantage is to be familiar to architects and urban planners, but new parameters should be further developed, to adapt to different climates and sky conditions, providing solutions to control the same variables - i.e., in sunny climates determine a reduced WFR, while colder climates might require more window areas. Connecting geometric to dynamic metrics could clarify how both types of metrics impact each other during the design process, as well as building and urban spaces.

#### ACKNOWLEDGEMENTS

Authors would like to thank CIE TC 3-61 members and to Aurum Grant at Gdańsk Tech, for their rich contribution to this work. Also, authors thank financial support from Gdańsk University of Technology by the DEC-1/2022/IDUB/II.1a/Au Grant, under the AURUM "Excellence Initiative – Research University" program. Brazilian National Council of Scientific and Technological Development (CNPq) and Coordination of Improvement of Graduate Level (CAPES) are gratefully acknowledged as well.

### REFERENCES

1. Knoop, M. et al. (2020). Daylight: What makes the difference? *Lighting Research and Technology:* 52, p. 423-442.

2. Tregenza, P.; Mardaljevic, J. (2018). Daylighting buildings: Standards and the needs of the designer. *Lighting Research and Technology*, 50: p. 63-79.

3. Boubekri, M. (2008). Daylighting legislation. In: *Daylighting, architecture and health building design strategies*. 1. ed. [s.l.] Elsevier, v. 1, pp 49-52.

4. Mardaljevic, J.; Andersen, M. (2012). Prescribing for daylight: can we account for the disparate measures within a unified modelling framework? *Proceedings of Experiencing Light 2012 Conference*. The Netherlands.

5. Rayham, P. (2015). *Daylighting standards: Do we have the correct metrics*? The UCL Institute of Environmental Design and Engineering, London, UK.

6. Turan, I. et al. (2020). The value of daylight in office spaces. *Building and Environment*, v. 168.

7. Kruisselbrink, T. et al. (2018). Photometric measurements of lighting quality: an overview. *Building and Environment*.

8. Verso, V. et al. (2021). A survey on daylighting education in Italian universities. *Journal of Daylighting*, p. 36-49.

9. Sokół, N. (2019). Daylight evaluation for multi-family housing (Thesis). Gdańsk University of Technology, Poland. 10. Pinheiro, A.; Amorim, C. (2023). Daylight requirements: an overview of definitions, progress and gaps. *Proceedings of the CIE 30<sup>th</sup> Session*, vol.1. Ljubljana, Slovenia. p. 380-390. 11. International Energy Agency (IEA) (2021). IEA SHC Task 61 / EBC Annex 77: Integrated Solutions for Daylighting and Electric Lighting. *Technical Report A1.2 – User Perspective* 

and Requirements: Use Cases. 102p. 12. Dictionary LLC. (2023). Dictionary. Available from:

12. Dictionary LLC. (2023). *Dictionary*. Available from: https://www.dictionary.com/ [11 Jun. 2023].

13. Griffith University Library Guides. (2023). *Standards and codes*. Available: https://libraryguides.griffith.edu.au/c.php?g=574592&p=3962487 [22 May 2023].

14. Designing Buildings. (2023). *Green rating systems*. Available: https://www.designingbuildings.co.uk/wiki/ Green\_rating\_systems#:~:text=Rating%20systems%20meas ure%20relative%20levels,efficiently%20throughout%20the %20project%20lifecycle [22 May 2023].

15. Choy, N. (2023). Why urban design codes? The role these technical instructions can play in generating positive social outcomes. Available: https://www.alliesandmorrison .com/research/why-urban-design-codes [22 May 2023].

16. Commission for Architecture and the Built Environment (CABE). *Building sustainable communities: the use of urban design codes*. London, UK. Available: https://www.design

council.org.uk/fileadmin/uploads/dc/Documents/the-use-of-urban-design-codes.pdf [25 Apr. 2023].

17. Urbanist Architecture (UA). (2023). *The A-Z of building regulations drawings with building regs checklist*. Available: https://urbanistarchitecture.co.uk/building-regulations-drawings/#:~:text=Building%20Regulations%20are%20stan dards%20that,technical%20aspects%20of%20construction %20work. [4 Jun. 2023].

18. Imrie, R.; Street, E. (2009). Regulating design: The practices of architecture, governance and control. *Urban Studies*, v. 46, n. 12, p. 2507–2518.

19. Law Insider. (2023). Architectural guidelines definition. Available: https://www.lawinsider.com/dictionary/ architectural-guidelines [22 May 2023].

20. Tregenza, P.; Wilson, M. (2011). *Daylighting: architecture and lighting design*. 1. ed. New York, NY: Routledge, v. 1.

21. Ayoub, M. (2019). 100 Years of daylighting: A chronological review of daylight prediction and calculation methods. *Solar Energy*.

22. Mardaljevic, J. (2021). The implementation of natural lighting for human health from a planning perspective. *Lighting Research and Technology*, v. 53, n. 5, p. 489–513.

23. Reinhart, C. F.; Mardaljevic, J.; Rogers, Z. (2006). Dynamic daylight performance metrics for sustainable building design. *LEUKOS* – *Journal of Illuminating Engineering Society of North America*, v. 3, p. 7–31.

24. Nabil, A.; Mardaljevic, J. (2005). Useful daylight illuminances: A replacement for daylight factors. *Energy and Buildings*, v. 38, p. 905–913.

25. Marcondes Cavaleri, M.P.; Cunha, G.R.M.; Gonçalves, J.C.S. (2018). Iluminação natural em edifícios de escritórios: avaliação dinâmica de desempenho para São Paulo. *PARC Pesquisa em Arquitetura e Construção*, v. 9, p. 19–34.

26. Battagin, I.L.S. (2014). *Norma não é lei, mas por força de lei é obrigatória*. Available: https://www.cimento itambe.com.br/wp-content/uploads/2014/06/NORMAS-E-LEIS.pdf. [8 Dec. 2023].

27. Bellia, L. et al. (2017). Lighting role in green building rating systems: comparison between different assessment criteria in an Italian building. *Lux Europa*, pp. 51-55.

28. Comité Européen de Normalisation (CEN). (2018). *EN* 17037:2018 – Daylight in Buildings. ISBN 9780580944208.

29. Illustrated Dictionary of Architecture. (2012). *Window-to-floor ratio*. Available: https://encyclopedia2.thefree dictionary.com/Window-to-floor+ratio. [29 Dec. 2023]

30. Troup, L. et al. (2019). Effect of window-to-wall ratio on measured energy consumption in US office buildings. *Energy and Buildings*, 203.

31. Chung, W.J.; et al. (2019). Potential lighting and thermal demand reduction in office buildings using blind control considering surrounding buildings. *Journal of Asian Architecture and Building Engineering*, v. 18, p. 262–270.

32. Law Insider. (2023). *Setback distance definition*. Available: https://www.lawinsider.com/dictionary/setback-distance. [29 Dec. 2023].

33. Yeom, S. et al. (2023). Determining the optimal visible light transmittance of semi-transparent photovoltaic considering energy performance and occupants' satisfaction. *Building and Environment*, 231.

34. Designing Buildings. (2024). *Lightwell*. Available: https://www.designingbuildings.co.uk/wiki/Light\_well [13 Mar. 2024].